CROYDON COUNCIL

DRAFT REVENUE BUDGET AND CAPITAL PROGRAMME

2020/21

Appendix B
Cabinet, 24th February 2020

REVENUE BUDGET SUMMARY

CONTENTS

	Page
REVENUE BUDGET SUMMARY	
General Fund Summary	RS1
Subjective Analysis	RS2
Departmental Gross Expenditure	RS3
Departmental Net Expenditure	RS4
Analysis of Income and Expenditure	RS5
CHILDREN, FAMILIES AND EDUCATION	CFE 0 - CFE 4.4
HEALTH,WELLBEING AND ADULTS	HWA 0 - HWA 4.8
PLACE	PL 0- PL 8.4
RESOURCES	RED 0 -RED 8.3
HRA	HRA 0 - HRA 3.2
CADITAI	CP0 - CP2

REVENUE BUDGET SUMMARY

ACTUAL 2018/19 £000's SERVICE BUDGETS 77,886 138,550 65,328 54,482 2,570 0 Pension Contribution 275 Carbon Credits Carbon Credits	BUDGET 2019/20 (A) £000's 97,349 131,272 104,052 (3,176)	Expendition (B) £000's	ore on (A) Other (C) £000's	BUDGET 2020/21 (D) £000's	% CHANGE (E)
£000's SERVICE BUDGETS 77,886 138,550 65,328 65,328 54,482 2,570 Children, Families and Education Health, Wellbeing and Adults Place Resources Contribution to Provision for Doubte 0 Pension Contribution	(A) £000's 97,349 131,272 104,052	(B) £000's	(C) £000's	(D) £000's	
SERVICE BUDGETS 77,886 Children, Families and Education 138,550 65,328 Flace 54,482 2,570 Contribution to Provision for Doubt	£000's 97,349 131,272 104,052	£000's	£000's	£000's	(E)
SERVICE BUDGETS 77,886 Children, Families and Education 138,550 65,328 Flace 54,482 2,570 Contribution to Provision for Doubt	97,349 131,272 104,052	1,301			
77,886 Children, Families and Education 138,550 Health, Wellbeing and Adults 65,328 Place 54,482 Resources 2,570 Contribution to Provision for Doubt	131,272 104,052	,	1,499	400 440	ļ
138,550 Health, Wellbeing and Adults 65,328 Place 54,482 Resources 2,570 Contribution to Provision for Doubt	131,272 104,052	,	1,499	400 440	
65,328 Place 54,482 Resources 2,570 Contribution to Provision for Doubt	104,052	863	1	100,149	3
54,482 Resources 2,570 Contribution to Provision for Doubt			398	132,533	1
2,570 Contribution to Provision for Doubtl	(3,176)	655	(43,209)	61,498	(41
0 Pension Contribution		2,035	14,437	13,296	(519
-	ful Debts 180	-	-	180	-
275 Carbon Credits	8,097	-	-	8,097	-
	255	-	-	255	-
491 Apprentice Levy	600	-	-	600	-
650 Community Initiative Fund	650	-	-	650	
- Contracts Review	(2,000)	-	-	(2,000)	-
- Other Corporate Savings	-	-	(1,992)	(1,992)	
			,	, , ,	
340,232 NET COST OF SERVICES	337,279	4,854	(28,867)	313,266	(7)
(34,232) Core Grants	(33,430)	-	397	(33,033)	(1
- Contingency	1,000	-	1,747	2,747	175
5,734 Departmental Contingency	1,000	-	-	1,000	-
- Levies from Other Bodies		-	-		l
283 Environment Agency	288	-	7	295	2
301 Lee Valley Regional Park Authorit	y 407	-	16	423	4
290 London Boroughs Grants Commit		-	7	298	2
436 London Pensions Fund Authority	438	-	20	458	5
(5,663) Interest and Investment Income	(11,318)	_	_	(11,318)	-
29,088 Interest Payable	23,054	_	2,100	25,154	9
(3,763) Sub Total	(18,270)	_	4,294	(13,976)	l
336,469 NET OPERATING EXPENDITURE				` ' '	(0)
330,409 NET OFERATING EXPENDITURE	319,009	4,854	(24,573)	299,290	(6)
- APPROPRIATIONS					
(145) Contributions to / (from) Earmarked		-	(5,500)	-	(100
18,708 Provision for Repayment of Externa		-	-	7,243	-
- Depreciation	(26,889)			(28,548)	l
(96,450) REFCUS	(30,806)		27,000	(3,806)	(94
8,316 Deferred / Intangible Charges Writt		-	1,785	(1,907)	
- Contribution to / (from) General Ba		-	5,000	5,000	
(69,571) Sub Total	(48,644)	-	26,626	(22,018)	
266,898 BUDGET REQUIREMENT	270,365	4,854	2,053	277,272	2.55%
,	== 3,600	-,	_,	- · · ,- · -	
FINANCED BY					l
			14 407	44.407	l
- Revenue Support Grant	0.500	· -	14,127	14,127	/4.4 -
(8,768) Collection Fund surplus / (deficit)	6,560	-	(7,681)	(1,121)	
(12,746) Business Rates Top Up Grant	24,017	-	10,175	34,192	42
(78,025) Business Rates Income	59,760	-	(22,412)	37,348	(38
(167,359) Council Tax - Band D Equivalent	180,028	-	12,698	192,726	7
(266,898) TOTAL FINANCING	270,365	-	6,907	277,272	2.55
	Total	Band D	2020/21	Total	Change
	Council tax	Equivalent	Band D	Council tax	Band D
COUNCIL TAX SUMMARY	2019-20	£.pp	Equivalent	2020-21	Equivalent
	£000's		£.pp	£000's	%
London Borough of Croydon	167,266	1,297.33	1,325.12	175,882	1.99%
Adult Social Care Levy	12,762	98.98	126.91	16,845	2.00%
	12,102				,
	180 028	1.396 31	1.452 03	192 727	ļ
Sub Total Greater London Authority	180,028 41,324	1,396.31 320.51	1,452.03 332.07	192,727 44,075	3.60%

ACTUAL 2018/19	DESCRIPTION	ORIGINAL BUDGET 2019/20		in Level of ure on (A) Other	ORIGINAL BUDGET 2020/21	% CHANGE
2010/19	DESCRIPTION	2013/20	IIIIIation	Other	2020/21	CHANGE
		(A)	(B)	(C)	(D)	(E)
£000's		£000's	£000's	£000's	£000's	
	EXPENDITURE					
215,510	Employees	167,026	3,648	6,412	177,086	6
127,204	Premises related expenditure	41,156	245	4,207	45,608	11
84,113	Supplies and Services	53,924	749	7,927	62,600	16
195,315	Third Party Payments	190,897	527	9,799	201,223	5
236,966	Transfer Payments	322,351	-	(837)	321,514	(0)
26,331	Transport related expenditure	10,769	-	1,040	11,809	10
38,494	Capital Charges	30,570	-	(356)	30,214	(1)
-	Intangible Charges	6	-	235	241	3,917
-	REFCUS	30,806	-	(9,214)	,	(30)
61,549	Corporate support services bought in	(6,470)	-	(18,022)	(24,492)	279
3,841	Recharges from other services	32,828	-	(2,637)	30,192	(8)
989,323	TOTAL EXPENDITURE	873,863	5,169	(1,445)	877,587	0
	INCOME					
(302,348)	Government Grants	(366,182)	_	(4,449)	(370,631)	1
(45,685)	Other Grants, reimbursements and contributions	(27,917)	(6)	(4,912)	(32,835)	18
(121,215)	Customer and Client Receipts	(94,393)	(308)	(11,910)	(106,611)	13
(58)	Interest Receivable	(28)	-	-	(28)	-
(179,785)	Recharges to other services	(48,064)	(1)	(6,151)	(54,216)	13
(649,091)	TOTAL INCOME	(536,584)	(315)	(27,422)	(564,321)	5
340,232	NET EXPENDITURE	337,279	4.854	(28,867)	313,266	(7)

STAFF ESTABLISHMENT NUMBERS

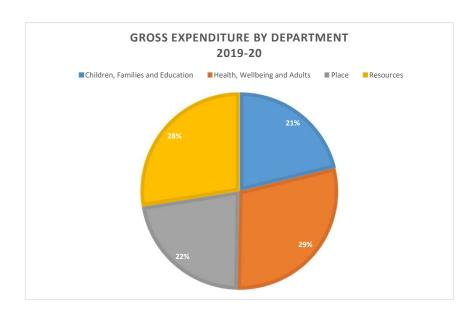
	ORIGINAL	ORIGINAL	CHANGE
DESCRIPTION	BUDGET	BUDGET	IN
	2019/20	2020/21	2020/21
	FTE STAFF	FTE STAFF	FTE STAFF
Health, Wellbeing and Adults	910.78	883.65	(27.13)
Children, Families and Education	788.73	787.96	(0.77)
Place	941.90	1,001.80	59.90
Resources	844.25	930.46	86.21
TOTAL FTE STAFF	3,485.7	3,603.9	118.2

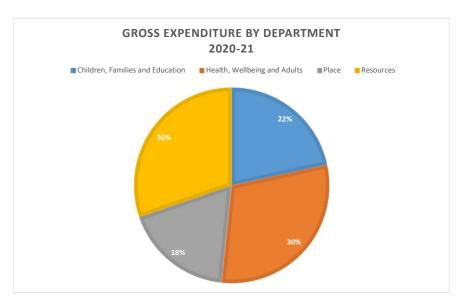
REVENUE BUDGET SUMMARY

DEPARTMENTAL GROSS EXPENDITURE

		ORIGINAL	Variations	in Level of	ORIGINAL	
ACTUAL		BUDGET	Expenditure on (A)		BUDGET	%
2018/19	DESCRIPTION	2019/20	Inflation	Other	2020/21	CHANGE
		(A)	(B)	(C)	(D)	(E)
£000's		£000's	£000's	£000's	£000's	
	SERVICE BUDGETS					
201,839	Children, Families and Education	254,106	1,311	4,745	260,161	2
259,856	Health, Wellbeing and Adults	226,151	1,021	7,283	234,455	4
163,157	Place	172,064	770	(31,838)	140,996	(18)
360,485	Resources	213,760	2,067	20,357	236,184	10
2,570	Contribution to Provision for Doubtful Debts	180	-	-	180	-
-	Pension Contribution	8,097	-	-	8,097	-
275	Carbon Credits	255	-	-	255	-
491	Apprentice Levy	600	-	-	600	-
650	Community Initiative Fund	650	-	-	650	-
-	Contracts Review	(2,000)	-	-	(2,000)	-
_	Other Corporate Savings	-	-	(1,992)	(1,992)	n/a
989,323	GROSS DEPARTMENTAL COST OF SERVICE	873,863	5,169	(1,445)	877,587	0

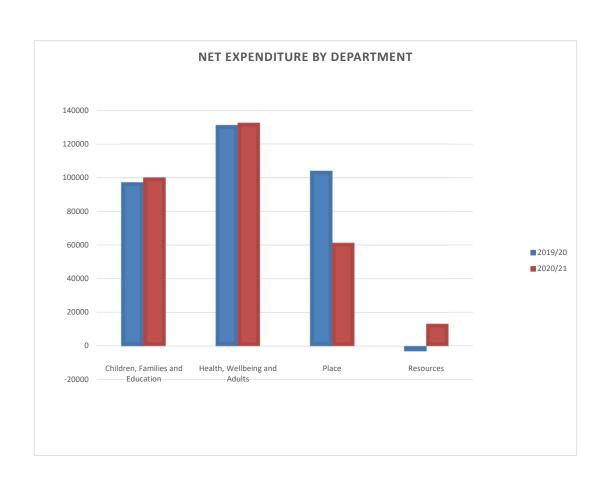
-





DEPARTMENTAL NET EXPENDITURE

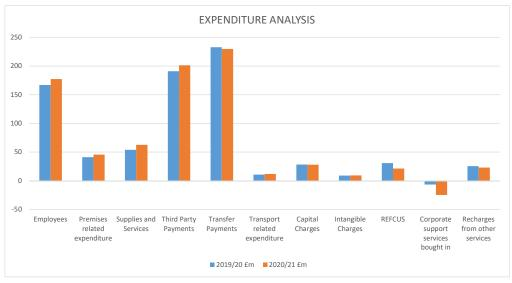
		ORIGINAL	Variations	in Level of	ORIGINAL	
ACTUAL		BUDGET	Expenditu	ıre on (A)	BUDGET	%
2018/19	DESCRIPTION	2019/20	Inflation	Other	2020/21	CHANGE
		(A)	(B)	(C)	(D)	(E)
£000's		£000's	£000's	£000's	£000's	
	SERVICE BUDGETS					
77,886	Children, Families and Education	97,348	1,301	1,499	100,148	3
138,550	Health, Wellbeing and Adults	131,272	863	398	132,534	1
65,328	PLACE	104,052	655	(43,209)	61,497	(41)
54,482	Resources	(3,175)	2,035	14,437	13,297	(519)
2,570	Contribution to Provision for Doubtful Debts	180	-	-	180	n/a
-	Pension Contribution	8,097	-	-	8,097	n/a
275	Carbon Credits	255	-	-	255	-
491	Apprentice Levy	600	-	-	600	n/a
650	Community Initiative Fund	650	-	-	650	n/a
-	Contracts Review	(2,000)	-	-	(2,000)	n/a
-	Other Corporate Savings	-	-	(1,992)	(1,992)	n/a
340,232	NET COST OF SERVICES	337,279	4,854	(28,867)	313,266	(7)

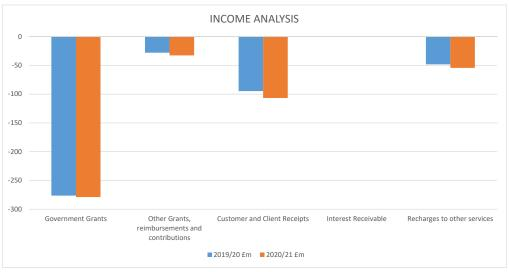


REVENUE BUDGET SUMMARY

ANALYSIS OF INCOME AND EXPENDITURE

		ORIGINAL	Variations	in Level of	ORIGINAL	
ACTUAL		BUDGET	Expenditu	ire on (A)	BUDGET	%
2018/19	DESCRIPTION	2019/20	Inflation	Other	2020/21	CHANGE
		(A)	(B)	(C)	(D)	(E)
£000's		£000's	£000's	£000's	£000's	
	EXPENDITURE					
215,510	Employees	167,026	3,648	6,412	177,086	6
127,204	Premises related expenditure	41,156	245	4,207	45,608	11
84,113	Supplies and Services	53,924	749	7,927	62,600	16
195,315	Third Party Payments	190,897	527	9,799	201,223	5
236,966	Transfer Payments	322,351	-	(837)	321,514	(0)
26,331	Transport related expenditure	10,769	-	1,040	11,809	10
38,494	Capital Charges	30,570	-	(356)	30,214	(1)
-	Intangible Charges	6	-	235	241	3,917
-	REFCUS	30,806	-	(9,214)	21,592	(30)
61,549	Corporate support services bought in	(6,470)	-	(18,022)	(24,492)	279
3,841	Recharges from other services	32,828	-	(2,637)	30,192	(8)
989,323	TOTAL EXPENDITURE	873,863	5,169	(1,445)	877,587	0
	INCOME					
(302,348)	Government Grants	(366,182)	-	(4,449)	(370,631)	1
(45,685)	Other Grants, reimbursements and contributions	(27,917)	(6)	(4,912)	(32,835)	18
(121,215)	Customer and Client Receipts	(94,393)	(308)	(11,910)	(106,611)	13
(58)	Interest Receivable	(28)	` - '	- 1	(28)	-
(179,785)	Recharges to other services	(48,064)	(1)	(6,151)	(54,216)	13
(649,091)	TOTAL INCOME	(536,584)	(315)	(27,422)	(564,321)	5
340,232	NET EXPENDITURE	337,279	4,854	(28,867)	313,266	(7)





Children, Families & Education

CONTENTS

		Page
DEPARTMENT (OVERVIEW	CFES1
DEPARTMENT S	SUMMARY	CFES2
DEPARTMENT S	SUBJECTIVE SUMMARY	CFES3
DIVISION AND S	ERVICE REVENUE BUDGETS	
Early Hel _l Quality As Early Hel _l Social Wo Social Wo Single Po 0-25 Child Early Hel _l Adolesce Asylum S	ID CHILDREN'S SOCIAL CARE of And Children's Social Care Summary desurance and Safeguarding of and Children's Social Care Directorate ork with Families ork with Children Looked After and Care Leavers dint of Contact and Assessments diren with Disabilities and Transition Service of and Youth Engagement of Services deekers deekers deerapy Service	CFE 1.1 CFE 1.2 CFE 1.3 CFE 1.4 CFE 1.5 CFE 1.6 CFE 1.7 CFE 1.8 CFE 1.9 CFE 1.10 CFE 1.11
Education School Pl Education Standards 0-25 SEN Early Yea	mium and LAC	CFE 2.1 CFE 2.2 CFE 2.3 CFE 2.4 CFE 2.5 CFE 2.6 CFE 2.7 CFE 2.8 CFE 2.9 CFE 2.10
	IILIES & EDUCATION DIRECTORATE Families & Education Directorate Summary	CFE 3.1 CFE 3.2
Dedicated DSG Sch	ED SCHOOLS GRANT I Schools Budget pols D Service DSG Block	CFE 4.1 CFE 4.2 CFE 4.3 CFE 4.4

KEY SERVICE TARGETS / PRIORITIES FOR 2020/21

- 1. Strengthen transformation and demand management across all services, creating more preventative and joined up approaches which also strengthens efficiencies. In particular:

 a) Implement the Early Help strategy for children's services to provide support to children sooner and reduce demand on higher tariff services
- b) Establish an Edge of Care team to reduce the number of young people entering the care system
- c) Establish an entry into care panel to ensure that this is a good outcome for children
- 2. Deliver the Independence Strategy and the promises therein, for example:
- Deliver the interpendence strategy and the profines a freenin, for example.
 Continue to improve the proportion of schools judged good or better by OFSTED
 D) Give children and better start in life through the implementation of the Early Provision
- c) Create more local school places for children and young people with Special Educational Needs and Disabilities (SEND)
- d) Increase the capacity and capability of schools to support children with additional needs
- 3. Safeguard and protect Children and Vulnerable Adults by continuing to improve the quality of services, supporting the delivery of the business plan for the Children's and Adults' Safeguarding Board which will improve outcomes for children through our targeted interventions.
- 4. To deliver the Ofsted Improvement Plan bringing high quality services to children, young people and their families including:
- a) Developing a permanent, skilled and effective workforce
- b) Establishing evidence based practice
- Intervening earlier
- d) Delivering consistently good assessments and intervention plans that offer good outcomes for children

COST CENTRE: C1200N

DESCRIPTION	ACTUAL	ORIGINAL	FORECAST	BUDGET	%
	2018/19	2019/20	2019/20	2020/21	CHANGE
	£000	£000	£000	£000	%
Employees	57,604	41,820	39,818	43,239	3
Premises related expenditure	624	113	84	162	43
Supplies and Services	4,222	5,130	7,247	5,103	(1)
Third Party Payments	60,311	55,081	40,554	61,634	12
Transfer Payments	40,776	36,456	36,325	33,310	(9)
Transport related expenditure	200	41	(50)	32	(22)
Capital Charges	18,895	9,219	9,216	7,675	(17)
Intangible Charges	-	-	-	-	n/a
REFCUS	-	-	-	-	n/a
Corporate support services bought in	18,921	9,367	6,834	11,116	19
Recharges from other services	286	7,134	3,724	6,130	(14)
TOTAL EXPENDITURE	201,839	164,361	143,752	168,401	17
Government Grants	(86,432)	(60,149)	(40,514)	(61,938)	3
Other Grants, reimbursements and contributions	(8,052)	(979)	(2,582)	(976)	(0)
Customer and Client Receipts	(9,215)	(807)	(871)	(1,116)	38
Interest Receivable	-	-	- 1	-	n/a
Recharges to other services	(20,254)	(5,078)	(6,639)	(4,223)	(17)
TOTAL INCOME	(123,953)	(67,013)	(50,606)	(68,253)	35
NET EXPENDITURE	77,886	97,348	93,146	100,148	8
Contributions to / (from) Reserves					n/a
Contributions to / (Iron) (Neserves		-	_	-	II/a
CURRENT BUDGET	68,354		92,032		
TOTAL VARIANCE FROM BUDGET- Over/(Under)	9,532		1,114		

TOP FINANCIAL RISKS 2020/21

The UASC pressure continues as a result of the Home Office only funding a fixed rate per child, which does not accurately reflect our costs for looking after UASC children and these costs are a result of acting as a 'gateway' authority. The Home Office have said that they are committed to reviewing funding rates and we have contributed to their call for evidence. At this stage there is no date for when there will be an outcome of

From March 2019, Local Authorities (LAs) with a cumulative Dedicated School Grant (DSG) deficit of over 1% of their 2018-19 allocation will be required to submit a deficit recovery plan to the Department for Education.

Additional financial pressures may arise in relation to the Ofsted Improvement Plan including:

Increase the workforce with capacity to deliver high quality work requiring smaller caseloads

Support the service with additional infrastructure support in relation to HR/ Finance/ performance/ policy and ICT

Establish assistant team managers in Care Planning

Develop a robust Early Help Service and Edge of Care Service

Recruitment and retention costs and packages will need to be reviewed to reflect the marketplace which is becoming increasingly competitive. The establishment of social workers may need to increase permanently to ensure low caseloads, key to recruitment and retention.

Demand in relation to children in child protection, care proceedings, children in care and UASC continue to rise. This may well continue until we have embedded the early help provision.

ET MEMBER	Cllr Alisa Flemming	Cabinet Member for Children, Young People and Learning
ET MEMBER	Cllr Alisa Flemming	Cabinet Member for Children, Young Peopl

DEPARTMENT MANAGEMENT TEAM

NAME	TITLE	TEL. EX.
Robert Henderson	Executive Director of Children, Families & Education	60531
Nick Pendry	Director of Early Help and Children's Social Care	64852
Shelley Davies	Interim Director of Education and Youth Engagement	88414
Kerry Crichlow	Programme Director - Children's Improvement Department	64802

COST	
CENTRE	DIVISION
C1210P	Early Help and Children's Social Care
C1220P	Education and Youth Engagement
C1245P	Children Families and Education Directorate
C1215P	Dedicated Schools Grant (DSG)

MOVEMENT IN SERVICE NET EXPENDITURE

		ORIGINAL	Variations in Level of		ORIGINAL	
FORECAST		BUDGET	Expenditu	ıre on (A)	BUDGET	%
2019/20	DIVISION	2019/20	Inflation	Other	2020/21	CHANGE
		(A)	(B)	(C)	(D)	(E)
£000's		£000's	£000's	£000's	£000's	%
80,001	Early Help and Children's Social Care	83,904	1,134	875	85,913	2
3,993	Education and Youth Engagement	4,292	161	776	5,229	22
9,152	Children Families and Education Directorat	9,152	6	(152)	9,006	(2)
-	Dedicated Schools Grant (DSG)	-	-	-	-	n/a
93,146	TOTAL NET SPEND	97,348	1,301	1,499	100,148	3

STAFF ESTABLISHMENT NUMBERS

	ORIGINAL	ORIGINAL	CHANGE
DIVISION	BUDGET	BUDGET	IN
	2019/20	2020/21	FTE
	FTE STAFF	FTE STAFF	FTE STAFF
Early Help and Children's Social Care	590.4	598.0	7.6
Education and Youth Engagement	197.4	186.5	(10.9)
Children Families and Education Directorate	1.0	3.5	2.5
Dedicated Schools Grant (DSG)	-	-	-
TOTAL FTE STAFF	788.7	788.0	(8.0)

STAFF ESTABLISHMENT NUMBERS - REASONS FOR VARIATIONS

Early Help and Children's Social Care staffing has net increased by 7.6 FTE. This is due to realignment of teams and additional staff required to meet demand and contributes to the improvement of the service following the recent Ofstead inspection.

Education and Youth Engagement has decreased by 10.9 as a result of the transfer of Youth Engagement to Place.

Children Familes and Educaiton Directorate has had a 2.5 FTE increase to meet the demands of the service.

		ORIGINAL	Variations	in Level of	ORIGINAL	
FORECAST		BUDGET	Expenditu		BUDGET	%
2019/20	DESCRIPTION	2019/20	Inflation	* Other	2020/21	CHANGE
20.0720	223	(A)	(B)	(C)	(D)	(E)
£000's		£000's	£000's	£000's	£000's	%
39,541	Employees	41,478	831	782	43,091	4
	Premises related expenditure	113	-	49	162	43
	Supplies and Services	4,318	-	(27)	4,291	(1)
	Third Party Payments	54,340	473	6,080	60,893	12
	Transfer Payments	101,541	-	(3,146)	98,395	(3)
	Transport related expenditure	40	-	(9)	31	(23)
3,310	Recharges from other services	6,733	-	(1,198)	5,535	(18)
98,035	TOTAL EXPENDITURE	208,563	1,304	2,531	212,398	2
(11,374)	Government Grants	(122,955)	-	(1,789)	(124,744)	1
(2,582)	Other Grants, reimbursements and contributions	(979)	(6)	9	(976)	(0)
(871)	Customer and Client Receipts	(807)	(4)	(305)	(1,116)	38
-	Interest Receivable	-	- 1	` -	-	n/a
(6,130)	Recharges to other services	(5,078)	-	855	(4,223)	(17)
(20,957)	TOTAL INCOME	(129,819)	(10)	(1,230)	(131,059)	1
77,078	NET CONTROLLABLE COST	78,744	1,294	1,301	81,339	3
9,216	Capital Charges	9,216	-	(1,544)	7,672	(17)
-	Intangible Charges	-	-	-	-	n/a
-	REFCUS		-			n/a
6,834	Corporate support services bought in	9,367	-	1,749	11,116	19
16,050	TOTAL UNCONTROLLABLE COST	18,583	-	205	18,788	1
93,128	NET COST OF SERVICE	97,327	1,294	1,506	100,127	3
93,126	NET COST OF SERVICE	91,321	1,294	1,500	100,127	
	Contributions to / (from) Earmarked Reserves	1			I	n/a
_	Contributions to / (from) Capital Reserves:	_ [-	_	_	n/a
	Financing of Capital Expenditure	_	_	_	_	n/a
	Provision for Repayment of External Loans	_	_	_	_	n/a
_	Contribution to / (from) General Balances	_	_	_	_	n/a
_	TOTAL APPROPRIATIONS	_	_	_	_	n/a
	1.00.000.000.000					
93,128	TOTAL NET EXPENDITURE	97,327	1,294	1,506	100,127	3
* OTHER VA	RIATIONS IN LEVEL OF EXPENDITURE					£000's
Strategic bud	lget - agreed pressures / service demands				ļ	8,200
Strategic bud	lget - agreed additional income / savings					(6,717)
Other resour	ce changes				-	16
Outor resour	oo onangoo					10
TOTAL OTH	ER VARIATIONS IN RESOURCE					1,499

CHILDREN, FAMILIES & EDUCATION EARLY HELP AND CHILDREN'S SOCIAL CARE

SERVICE DESCRIPTION

Children's Social Care and Early Help fulfils the council's statutory responsibilities to support children in need of help and protection. The legislative framework, of the Children Act 1989, largely defines the functions and responsibilities of the service.

The Early Help service focuses on supporting children and families within a preventative model, aimed at providing the right support at the right time at an early point. Children's Social Care will support children and families using a formal child protection framework or, if required, through instituting care proceedings under the Children Act 1989.

Our focus is upon supporting families to remain together wherever possible, in recognition that children are best brought up within their birth families. If children need to be removed from their birth families, in order to protect them, the service focuses upon ensuring alternative permanent care for children at the earliest possible point and through family connected carers if possible.

The service works closely with other divisions within the council such as Housing, Gateway and Adults, in order to ensure a joined up approach to service delivery and to support families in a holistic way.

MOVEMENT IN NET EXPENDITURE

		ORIGINAL	Variations	in Level of	ORIGINAL	
COST		BUDGET	Expenditu	ıre on (A)	BUDGET	%
CENTRE	SERVICE	2019/20	Inflation	Other	2020/21	CHANGE
		(A)	(B)	(C)	(D)	(E)
		£000's	£000's	£000's	£000's	%
C1210Q	Quality Assurance and Safeguarding	2,842	58	(561)	2,339	(18)
C1212Q	Early Help and Children's Social Care Directorate	11,633	27	(251)	11,409	(2)
C1214Q	Social Work with Families	8,604	117	110	8,831	3
C1216Q	Social Work with Children Looked After and Care Leavers	29,120	563	549	30,232	4
C1218Q	Single Point of Contact (SPOC) and Assessments	5,134	93	(774)	4,453	(13)
C1221Q	0-25 Children with Disabilities and Transition Service	13,235	61	1,224	14,520	10
C1247Q	Early Help and Youth Engagement	5,273	83	(695)	4,661	(12)
C1260Q	Adolescent Services	3,166	72	(165)	3,073	(3)
C1262Q	Asylum Seekers	4,897	60	589	5,546	13
C1264Q	Clinical Therapy Service	-	-	849	849	n/a
	TOTAL NET SPEND	83,904	1,134	875	85,913	2

STAFF ESTABLISHMENT NUMBERS

	ORIGINAL	ORIGINAL	CHANGE
SERVICE	BUDGET	BUDGET	IN
	2019/20	2020/21	FTE
	FTE STAFF	FTE STAFF	FTE STAFF
Quality Assurance and Safeguarding	43.5	36.5	(7.0)
Early Help and Children's Social Care Directorate	15.0	16.0	1.0
Social Work with Families	102.0	91.0	(11.0)
Social Work with Children Looked After and Care Leavers	138.0	76.5	(61.5)
Single Point of Contact and Assessments	77.6	67.6	(10.0)
0-25 Children with Disabilities and Transition Service	66.4	82.5	16.1
Early Help and Youth Engagement	80.9	96.4	15.5
Adolescent Services	67.0	67.0	-
Asylum Seekers	-	54.5	54.5
Clinical Therapy Service	-	10.0	10.0
TOTAL FTE STAFF	590.4	598.0	7.6

DIVISION SUBJECTIVE SUMMARY

CHILDREN, FAMILIES & EDUCATION EARLY HELP AND CHILDREN'S SOCIAL CARE

COST CENTRE: C1210P

		ORIGINAL	Variations	in Level of	ORIGINAL	
FORECAST	•	BUDGET	Expenditu	ire on (A)	BUDGET	%
2019/20	DESCRIPTION	2019/20	Inflation	* Other	2020/21	CHANGE
		(A)	(B)	(C)	(D)	(E)
£000's		£000's	£000's	£000's	£000's	%
	Employees	35,171	664	(513)		0
	Premises related expenditure	87	-	(3)		(3)
	Supplies and Services	2,213	-	44	2,257	2
	Third Party Payments	52,559	473	5,697	58,729	12
	Transfer Payments	3,438	-	(200)	-	(6)
	Transport related expenditure	30	-	(7)	23	(23)
	Recharges from other services	6,132	-	(1,746)		(28)
	TOTAL EXPENDITURE	99,630	1,137	3,272	104,039	4
	Government Grants	(20,172)	-	(2,770)	, ,	14
	Other Grants, reimbursements and contributions	(381)	-	(500)	` '	131
(74)	Customer and Client Receipts	(61)	(3)	(162)	(226)	270
- ()	Interest Receivable	-	-	-	- (0.000)	n/a
	Recharges to other services	(4,015)	-	186	(3,829)	(5)
(7,448)	TOTAL INCOME	(24,629)	(3)	(3,246)	(27,878)	13
73,096	NET CONTROLLABLE COST	75,001	1,134	26	76,161	2
71	Capital Charges	71	-	1	72	1
-	Intangible Charges	-	-	-	-	n/a
_	REFCUS	-	-	-	-	n/a
6,834	Corporate support services bought in	8,832	-	848	9,680	10
6,905	TOTAL UNCONTROLLABLE COST	8,903	-	849	9,752	10
80,001	NET COST OF SERVICE	83,904	1,134	875	85,913	2
		<u> </u>			, ,	
_	Contributions to / (from) Earmarked Reserves	-	-	-	-	n/a
_	Contributions to / (from) Capital Reserves:	-	-	-	-	n/a
-	Financing of Capital Expenditure	-	-	-	-	n/a
-	Provision for Repayment of External Loans	-	-	-	-	n/a
-	Contribution to / (from) General Balances	-	-	-	-	n/a
-	TOTAL APPROPRIATIONS	-	-	-	-	n/a
80,001	TOTAL NET EXPENDITURE	83,904	1,134	875	85,913	2
* OTHER VA	ADIATIONS IN LEVEL OF EVDENDITURE				<u> </u>	2000'0
OTHER VA	ARIATIONS IN LEVEL OF EXPENDITURE					£000's
Strategic bud	dget - agreed pressures / service demands					8,200
Strategic bu	dget - agreed additional income / savings					(5,210)
Oli alegic but	uget - agreed additional income / savings				•	(3,210)
Other resour	rce changes					(2,115)
<u>. </u>						

CHILDREN, FAMILIES & EDUCATION EARLY HELP AND CHILDREN'S SOCIAL CARE QUALITY ASSURANCE AND SAFEGUARDING

COST CENTRE: C1210Q

2019/20 DESCRIPTION	FORFOACT		ORIGINAL		in Level of	ORIGINAL	0/
COO'S COO'	FORECAST	DESCRIPTION	BUDGET 2019/20			2020/21	% CHANGE
2,991 Employees 2,993 58 (573) 2,478 (17	2013/20	BESORII TION					
8 Premises related expenditure 6 - 6 - 190 - 190 - 190 - 190 - 190 - 190 - 190 - 190 - 190 - 190 - 190 - 190 - 190 - 188 (16 18 18 18 18 18 18 18							
227 Supplies and Services 190 - 190 - 190 -				58	(573)		(17)
228 Third Party Payments			-	-	-	-	-
- Transfer Payments				-	(37)		(16)
295 Recharges from other services				=	-	-	n/a
3,453 TOTAL EXPENDITURE - Government Grants -				-	-		-
Government Grants				-	-		-
(89) Other Grants, reimbursements and contributions — Customer and Client Receipts — Interest Receivable — Interest Receivable — Interest Receivable — Cash Carbarges to other services — (538) Recharges to other services — (539) Recharges to other services — (539) Recharges to other services — (539) Recharges to other services — (579) Interest Receivable — (579) In			3,470	58	(610)	2,918	n/a
Customer and Client Receipts			- (00)	-	-	-	n/a
Interest Receivable	\ /	· · · · · · · · · · · · · · · · · · ·	(90)	-	-	(90)	- n/o
(538) Recharges to other services (538) - 49 (489) (9 (627) TOTAL INCOME (628) - 49 (579) n/s		•		-	_	_	
Capital Charges			(538)	-	49	(489)	(9)
2,826 NET CONTROLLABLE COST 2,842 58 (561) 2,339 n/s - Capital Charges - Intangible Charges - REFCUS - REFCUS - Corporate support services bought in - TOTAL UNCONTROLLABLE COST	, ,		` 1	-	49	` ′	n/a
- Capital Charges - Intangible Charges - Intangible Charges - Intangible Charges - REFCUS - REFCUS - Corporate support services bought in - TOTAL UNCONTROLLABLE COST	(02.)		(020)			(0.0)	.,,~
Intangible Charges REFCUS - RE	2,826	NET CONTROLLABLE COST	2,842	58	(561)	2,339	n/a
Intangible Charges REFCUS - RE		Canital Charges					n/o
REFČUS Corporate support services bought in TOTAL UNCONTROLLABLE COST TOTAL UNCONTROLLABLE COST						_	
- Corporate support services bought in - n/s - TOTAL UNCONTROLLABLE COST n/s 2,826 NET COST OF SERVICE 2,842 58 (561) 2,339 n/s - Contributions to / (from) Earmarked Reserves - - n/s - Contributions to / (from) Capital Reserves: - - n/s - Financing of Capital Expenditure - n/s - Provision for Repayment of External Loans - n/s - Provision for Repayment of External Loans - n/s - Contribution to / (from) General Balances - n/s - TOTAL APPROPRIATIONS n/s 2,826 TOTAL NET EXPENDITURE 2,842 58 (561) 2,339 (18 **OTHER VARIATIONS IN LEVEL OF EXPENDITURE Strategic budget - agreed additional income / savings Strategic budget - agreed pressures / service demands - Other resource changes Transfer of 6 FTE Consultant Practitioner posts to Clinical Therapy Service (CFE 1.12) Transfer of 1 FTE Consultant Practitioner post to Early Help and Children's Social Care Directorate (CFE 1.4) Movement in internal recharges (37 (35) (36) (37) (36) (38)			_			_	n/a
2,826 NET COST OF SERVICE 2,842 58 (561) 2,339 n/s - Contributions to / (from) Earmarked Reserves -			-			-	n/a
- Contributions to / (from) Earmarked Reserves - n/z - Contributions to / (from) Capital Reserves: - n/z - Financing of Capital Expenditure - n/z - Financing of Capital Expenditure - n/z - Provision for Repayment of External Loans - n/z - Contribution to / (from) General Balances - n/z - Contribution to / (from) General Balances - n/z - Contribution to / (from) General Balances - n/z - TOTAL APPROPRIATIONS - - n/z - TOTAL APPROPRIATIONS - - n/z 2.826 TOTAL NET EXPENDITURE 2.842 58 (561) 2,339 (18 * OTHER VARIATIONS IN LEVEL OF EXPENDITURE Strategic budget - agreed pressures / service demands * OTHER VARIATIONS IN LEVEL OF EXPENDITURE Strategic budget - agreed additional income / savings Savings: Effective Corporate Centre (17 Savings: Supplies and Services (20 Other resource changes (37 Transfer of 6 FTE Consultant Practitioner posts to Clinical Therapy Service (CFE 1.12) Transfer of 1 FTE Consultant Practitioner post to Early Help and Children's Social Care Directorate (CFE 1.4) Movement in internal recharges (58 Inflation (58 Contribution (58	-	TOTAL UNCONTROLLABLE COST	-	-	-	-	n/a
- Contributions to / (from) Earmarked Reserves - n/z - Contributions to / (from) Capital Reserves: - n/z - Financing of Capital Expenditure - n/z - Financing of Capital Expenditure - n/z - Provision for Repayment of External Loans - n/z - Contribution to / (from) General Balances - n/z - Contribution to / (from) General Balances - n/z - Contribution to / (from) General Balances - n/z - TOTAL APPROPRIATIONS - - n/z - TOTAL APPROPRIATIONS - - n/z 2.826 TOTAL NET EXPENDITURE 2.842 58 (561) 2,339 (18 * OTHER VARIATIONS IN LEVEL OF EXPENDITURE Strategic budget - agreed pressures / service demands * OTHER VARIATIONS IN LEVEL OF EXPENDITURE Strategic budget - agreed additional income / savings Savings: Effective Corporate Centre (17 Savings: Supplies and Services (20 Other resource changes (37 Transfer of 6 FTE Consultant Practitioner posts to Clinical Therapy Service (CFE 1.12) Transfer of 1 FTE Consultant Practitioner post to Early Help and Children's Social Care Directorate (CFE 1.4) Movement in internal recharges (58 Inflation (58 Contribution (58							
- Contributions to / (from) Capital Reserves: - Financing of Capital Expenditure - Provision for Repayment of External Loans - Contribution to / (from) General Balances - TOTAL APPROPRIATIONS - TOTAL APPROPRIATIONS - TOTAL APPROPRIATIONS - TOTAL NET EXPENDITURE 2,826 TOTAL NET EXPENDITURE 2,842 58 (561) 2,339 (18 **OTHER VARIATIONS IN LEVEL OF EXPENDITURE Strategic budget - agreed pressures / service demands - Strategic budget - agreed pressures / service demands - Strategic budget - agreed additional income / savings Savings: Effective Corporate Centre Savings: Supplies and Services - n/e - n/e - n/e	2,826	NET COST OF SERVICE	2,842	58	(561)	2,339	n/a
- Contributions to / (from) Capital Reserves: - Financing of Capital Expenditure - Provision for Repayment of External Loans - Contribution to / (from) General Balances - TOTAL APPROPRIATIONS - TOTAL APPROPRIATIONS - TOTAL APPROPRIATIONS - TOTAL NET EXPENDITURE 2,826 TOTAL NET EXPENDITURE 2,842 58 (561) 2,339 (18 **OTHER VARIATIONS IN LEVEL OF EXPENDITURE Strategic budget - agreed pressures / service demands - Strategic budget - agreed pressures / service demands - Strategic budget - agreed additional income / savings Savings: Effective Corporate Centre Savings: Supplies and Services - n/e - n/e - n/e							,
- Financing of Capital Expenditure - Provision for Repayment of External Loans - Contribution to / (from) General Balances			-			-	
- Provision for Repayment of External Loans - Ontribution to / (from) General Balances - No. 2			_			_	
- Contribution to / (from) General Balances -		Provision for Repayment of External Loans	_			_	n/a
2,826 TOTAL NET EXPENDITURE **OTHER VARIATIONS IN LEVEL OF EXPENDITURE Strategic budget - agreed pressures / service demands	-		-			-	n/a
* OTHER VARIATIONS IN LEVEL OF EXPENDITURE Strategic budget - agreed pressures / service demands	-	TOTAL APPROPRIATIONS	-	-	-	-	n/a
* OTHER VARIATIONS IN LEVEL OF EXPENDITURE Strategic budget - agreed pressures / service demands			1				
Strategic budget - agreed additional income / savings Savings: Effective Corporate Centre Savings: Supplies and Services Other resource changes Transfer of 6 FTE Consultant Practitioner posts to Clinical Therapy Service (CFE 1.12) Transfer of 1 FTE Consultant Practitioner post to Early Help and Children's Social Care Directorate (CFE 1.4) Movement in internal recharges Inflation (524	2,826	TOTAL NET EXPENDITURE	2,842	58	(561)	2,339	(18)
Strategic budget - agreed additional income / savings Savings: Effective Corporate Centre Savings: Supplies and Services Other resource changes Transfer of 6 FTE Consultant Practitioner posts to Clinical Therapy Service (CFE 1.12) Transfer of 1 FTE Consultant Practitioner post to Early Help and Children's Social Care Directorate (CFE 1.4) Movement in internal recharges Inflation (524	* OTHER VA	DIATIONS IN LEVEL OF EVDENDITUDE					£000'c
Strategic budget - agreed additional income / savings Savings: Effective Corporate Centre (17 Savings: Supplies and Services (20 Other resource changes Transfer of 6 FTE Consultant Practitioner posts to Clinical Therapy Service (CFE 1.12) Transfer of 1 FTE Consultant Practitioner post to Early Help and Children's Social Care Directorate (CFE 1.4) Movement in internal recharges Inflation (58)							2000 S
Strategic budget - agreed additional income / savings Savings: Effective Corporate Centre (17 Savings: Supplies and Services Other resource changes Transfer of 6 FTE Consultant Practitioner posts to Clinical Therapy Service (CFE 1.12) Transfer of 1 FTE Consultant Practitioner post to Early Help and Children's Social Care Directorate (CFE 1.4) Movement in internal recharges Inflation (58							
Strategic budget - agreed additional income / savings Savings: Effective Corporate Centre (17 Savings: Supplies and Services Other resource changes Transfer of 6 FTE Consultant Practitioner posts to Clinical Therapy Service (CFE 1.12) Transfer of 1 FTE Consultant Practitioner post to Early Help and Children's Social Care Directorate (CFE 1.4) Movement in internal recharges Inflation (58							
Strategic budget - agreed additional income / savings Savings: Effective Corporate Centre (17 Savings: Supplies and Services Other resource changes Transfer of 6 FTE Consultant Practitioner posts to Clinical Therapy Service (CFE 1.12) Transfer of 1 FTE Consultant Practitioner post to Early Help and Children's Social Care Directorate (CFE 1.4) Movement in internal recharges Inflation (58							
Savings: Effective Corporate Centre Savings: Supplies and Services (20 Other resource changes Transfer of 6 FTE Consultant Practitioner posts to Clinical Therapy Service (CFE 1.12) Transfer of 1 FTE Consultant Practitioner post to Early Help and Children's Social Care Directorate (CFE 1.4) Movement in internal recharges Inflation (524							_
Savings: Effective Corporate Centre Savings: Supplies and Services (20 Other resource changes Transfer of 6 FTE Consultant Practitioner posts to Clinical Therapy Service (CFE 1.12) Transfer of 1 FTE Consultant Practitioner post to Early Help and Children's Social Care Directorate (CFE 1.4) Movement in internal recharges Inflation (524	Strategic bud	get - agreed additional income / savings					
Other resource changes Transfer of 6 FTE Consultant Practitioner posts to Clinical Therapy Service (CFE 1.12) Transfer of 1 FTE Consultant Practitioner post to Early Help and Children's Social Care Directorate (CFE 1.4) Movement in internal recharges Inflation (58)	Savings: Effe	ctive Corporate Centre					(17)
Other resource changes Transfer of 6 FTE Consultant Practitioner posts to Clinical Therapy Service (CFE 1.12) (454 Transfer of 1 FTE Consultant Practitioner post to Early Help and Children's Social Care Directorate (CFE 1.4) Movement in internal recharges Inflation (58	Savings: Sup	plies and Services					(20)
Other resource changes Transfer of 6 FTE Consultant Practitioner posts to Clinical Therapy Service (CFE 1.12) (454 Transfer of 1 FTE Consultant Practitioner post to Early Help and Children's Social Care Directorate (CFE 1.4) Movement in internal recharges Inflation (58							
Other resource changes Transfer of 6 FTE Consultant Practitioner posts to Clinical Therapy Service (CFE 1.12) (454 Transfer of 1 FTE Consultant Practitioner post to Early Help and Children's Social Care Directorate (CFE 1.4) Movement in internal recharges Inflation (58							
Other resource changes Transfer of 6 FTE Consultant Practitioner posts to Clinical Therapy Service (CFE 1.12) (454 Transfer of 1 FTE Consultant Practitioner post to Early Help and Children's Social Care Directorate (CFE 1.4) Movement in internal recharges Inflation (58							
Other resource changes Transfer of 6 FTE Consultant Practitioner posts to Clinical Therapy Service (CFE 1.12) (454 Transfer of 1 FTE Consultant Practitioner post to Early Help and Children's Social Care Directorate (CFE 1.4) Movement in internal recharges Inflation (58							
Transfer of 6 FTE Consultant Practitioner posts to Clinical Therapy Service (CFE 1.12) (454 Transfer of 1 FTE Consultant Practitioner post to Early Help and Children's Social Care Directorate (CFE 1.4) Movement in internal recharges Inflation (584	Oth a						(37)
Transfer of 1 FTE Consultant Practitioner post to Early Help and Children's Social Care Directorate (CFE 1.4) Movement in internal recharges Inflation (61 (62 (58)			ny Service (CI	FF 1 12\			(454)
Movement in internal recharges 49 Inflation (58					ctorate (CFF	1.4)	(434) (61)
(524				32320	(0. =	,	49
	Inflation						(58)
							(524)
TOTAL OTHER VARIATIONS IN RESOURCE (561							(=-1)
l ·	TOTAL OTH	ER VARIATIONS IN RESOURCE					(561)

CHILDREN, FAMILIES & EDUCATION EARLY HELP AND CHILDREN'S SOCIAL CARE EARLY HELP AND CHILDREN'S SOCIAL CARE DIRECTORATE

COST CENTRE: C1212Q

		ORIGINAL	Variations	in Level of	ORIGINAL	
FORECAST		BUDGET	Expenditu		BUDGET	%
2019/20	DESCRIPTION	2019/20	Inflation	* Other	2020/21	CHANGE
00001		(A)	(B)	(C)	(D)	(E)
£000's	Employees	£000's 1.665	£000's	£000's	£000's 1,103	% (34)
	Premises related expenditure	1,003	-	(309)	,	(21)
415	Supplies and Services	484	-	(244)		(50)
	Third Party Payments	530	-	(10)	520	(2)
2	Transfer Payments Transport related expenditure	- 1	-	- (4)	-	n/a
2.381	Recharges from other services	3,052	-	(1) (531)	2,521	(100) (17)
	TOTAL EXPENDITURE	5,746	27	(1,378)	4,395	(24)
	Government Grants	(44)		(1,010)	(44)	(= ·)
-	Other Grants, reimbursements and contributions	-	-	-	-	n/a
-	Customer and Client Receipts	-	-	-	-	n/a
- (000)	Interest Receivable	-	-	-	-	n/a
` /	Recharges to other services	(903)	-	16	(887)	(2)
(800)	TOTAL INCOME	(947)	-	16	(931)	(2)
3,120	NET CONTROLLABLE COST	4,799	27	(1,362)	3,464	(28)
	Capital Charges					n/a
_	Intangible Charges	-	-	_	-	n/a
-	REFCUS	-	-	-	-	n/a
6,834	Corporate support services bought in	6,834	-	1,111	7,945	16
6,834	TOTAL UNCONTROLLABLE COST	6,834	-	1,111	7,945	16
9,954	NET COST OF SERVICE	11,633	27	(251)	11,409	(2)
-	Contributions to / (from) Earmarked Reserves	-			-	n/a
-	Contributions to / (from) Capital Reserves: Financing of Capital Expenditure					n/a n/a
_	Provision for Repayment of External Loans					n/a
-	Contribution to / (from) General Balances				-	n/a
-	TOTAL APPROPRIATIONS	-	-	-	-	n/a
9,954	TOTAL NET EXPENDITURE	11,633	27	(251)	11,409	(2)
* OTHER VA	RIATIONS IN LEVEL OF EXPENDITURE				1	£000's
	get - agreed pressures / service demands					20000
Growth for as	ssociated costs to deal with service improvements					400
						400
Strategic bud	get - agreed additional income / savings					
	ctive Corporate Centre					(44)
	plies and Services					(50)
Review of Se	nior Management posts					(378)
						(470)
Other resource	ce changes					(472)
Transfer of staffing growth to Business Support (RED 2.3)						(389)
Transfer of commissioning budget to Education Standards, Safeguarding & Inclusion (CFE 2.6)						(210)
	ommissioning budget to Social Work with Children L motional Well Being budget from Children and Mate			` ,	,	(200)
	FTE Head of Service post from 0-25 CWD and Trar			ing (NED 2.3))	(100) 90
	FTE Consultant Practitioner post from Quality Assu		` ,	E 1.3)		61
Movement in	corporate charges and internal recharges		- • •	•		596
Inflation						(27)
						(179)
TOTAL OTH	ER VARIATIONS IN RESOURCE					(251)
. 5 . 7 . 5 . 11	EN TANAMIONO IN NECOCIOE					(201)

CHILDREN, FAMILIES & EDUCATION EARLY HELP AND CHILDREN'S SOCIAL CARE SOCIAL WORK WITH FAMILIES

COST CENTRE: C1214Q

		ORIGINAL	Variations	in Level of	ORIGINAL	
FORECAST		BUDGET		ire on (A)	BUDGET	%
	DESCRIPTION	2019/20	Inflation	* Other	2020/21	CHANGE
		(A)	(B)	(C)	(D)	(E)
£000's		£000's	£000's	£000's	£000's	%
	Employees	6,270	117	234	6,621	6
	Premises related expenditure	-	-	-	-	n/a
	Supplies and Services	25	=	(15)	10	(60)
	Third Party Payments	1,677	-	404	2,081	24
	Transfer Payments Transport related expenditure	75	-	-	75	- n/a
	Recharges from other services	557	-	(513)	44	(92)
	TOTAL EXPENDITURE	8,604	117	110	8.831	3
		0,004	117	110	0,031	
	Government Grants Other Grants, reimbursements and contributions	-	-	-	-	n/a n/a
	Customer and Client Receipts	-	-	-	_	n/a
	Interest Receivable		_	_	_	n/a
	Recharges to other services	_	_	_	_	n/a
	TOTAL INCOME	_	_	_	_	n/a
_	TOTAL INCOME	-		-	-	11/4
9,280	NET CONTROLLABLE COST	8,604	117	110	8,831	3
	Comital Charges					
	Capital Charges Intangible Charges	-	-	-	-	n/a n/a
-	REFCUS	-	-	-	-	n/a n/a
	Corporate support services bought in		-	_	_	n/a
	TOTAL UNCONTROLLABLE COST				_	
-	TOTAL UNCONTROLLABLE COST	-	-	-	-	n/a
9,280	NET COST OF SERVICE	8,604	117	110	8,831	3
	Contributions to / (from) Earmarked Reserves					n/o
-	Contributions to / (from) Capital Reserves:	-	-	-	_	n/a n/a
_	Financing of Capital Expenditure		_	_	_	n/a
_	Provision for Repayment of External Loans	_	-	-	_	n/a
=	Contribution to / (from) General Balances	-	=	=	-	n/a
-	TOTAL APPROPRIATIONS	-	-	=	-	n/a
		1				
9,280	TOTAL NET EXPENDITURE	8,604	117	110	8,831	3
* OTHER VA	RIATIONS IN LEVEL OF EXPENDITURE					£000's
	lget - agreed pressures / service demands					20003
						_
Strategic bud	lget - agreed additional income / savings					
	ective Corporate Centre					(2)
	pplies and Services					(3)
Staffing revie	W					(415)
						(420)
Other resource changes						
Transfer of Assessments budget from Social Work with Children Looked After and Care Leavers (CFE 1.6)						
	FTE Family Support Workers to Early Help and You			(** = ***	,	800 (168)
	ection 17 budget from Early Help and Youth Engag					15
Inflation	•	-				(117)
						EOO
						530
TOTAL OTH	ER VARIATIONS IN RESOURCE					110

CHILDREN, FAMILIES & EDUCATION SE EARLY HELP AND CHILDREN'S SOCIAL CARE SOCIAL WORK WITH CHILDREN LOOKED AFTER AND CARE LEAVERS

COST CENTRE: C1216Q

£000's	DESCRIPTION	BUDGET 2019/20		ıre on (A)	BUDGET	%
£000's	DEGORII TION		Inflation	* Other	2020/21	CHANGE
5,607 E		(A)	(B)	(C)	(D)	(E)
		£000's	£000's	£000's	£000's	%
1 47 5	Employees	5,442	90	(343)	5,189	(5)
	Premises related expenditure Supplies and Services	2 148	-	(2) (69)	- 79	(100) (47)
	Third Party Payments	24,851	473	943	26,267	6
	Fransfer Payments	36		-	36	-
	Fransport related expenditure Recharges from other services	103	-	(95)	- 8	n/a
	TOTAL EXPENDITURE	30,582	563	434	31,579	<u>(92)</u> 3
,	Government Grants	(416)	303	707	(416)	
() - /	Other Grants, reimbursements and contributions	(410)	-	-	(410)	n/a
	Customer and Client Receipts	-	-	-	-	n/a
	nterest Receivable	- (4.0.40)	-	-	-	n/a
` ` ´	Recharges to other services	(1,046)	-	115	(931)	(11)
(1,983) T	TOTAL INCOME	(1,462)	-	115	(1,347)	(8)
30,372 N	NET CONTROLLABLE COST	29,120	563	549	30,232	4
					! !	
	Capital Charges	-			-	n/a
	ntangible Charges REFCUS	_				n/a n/a
	Corporate support services bought in			-	_	n/a
	TOTAL UNCONTROLLABLE COST	_	-	-	-	n/a
30,372 N	NET COST OF SERVICE	29,120	563	549	30,232	4
- 10	Contributions to / (from) Earmarked Reserves	_			_	n/a
	Contributions to / (from) Capital Reserves:				-	n/a
-	Financing of Capital Expenditure				-	n/a
-	Provision for Repayment of External Loans				-	n/a
	Contribution to / (from) General Balances FOTAL APPROPRIATIONS				-	n/a
- 1	TOTAL APPROPRIATIONS	-	-		-	n/a
30,372 T	TOTAL NET EXPENDITURE	29,120	563	549	30,232	4
	RIATIONS IN LEVEL OF EXPENDITURE					£000's
	jet - agreed pressures / service demands					2 200
increased dem	nand in Looked after Children placements					3,200
Strategic buda	jet - agreed additional income / savings					3,200
	tive Corporate Centre					(16)
	lies and Services					(19)
044						(35)
Other resource Transfer of Ass	<u>e changes</u> sessments budget to Social Work with Families (C	FF 15)				(800)
	mmissioning budget to Godar Work with Farmiles (C		Directorate (C	CFE 1.4)		200
Looked after C	Children placement savings following review and re			,		(1,300)
	nternal recharges					(153)
Inflation						(563)
						(2,616)
						549

CHILDREN, FAMILIES & EDUCATION EARLY HELP AND CHILDREN'S SOCIAL CARE SINGLE POINT OF CONTACT AND ASSESSMENTS

COST CENTRE: C1218Q

		ORIGINAL		in Level of	ORIGINAL	0/
FORECAST 2019/20	DESCRIPTION	BUDGET 2019/20	Expenditu Inflation	ure on (A) * Other	BUDGET 2020/21	% CHANGE
2013/20	DESCRIPTION	(A)	(B)	(C)	(D)	(E)
£000's		£000's	£000's	£000's	£000's	%
	Employees	4,661	93	(490)	4,264	(9)
	Premises related expenditure Supplies and Services	- 8	-	-	8	n/a -
	Third Party Payments	124	=	56	180	45
	Transfer Payments	-	-	-	-	n/a
	Transport related expenditure Recharges from other services	- 360	-	(343)	- 17	n/a (95)
	TOTAL EXPENDITURE	5,153	93	(777)	4,469	(13)
-, -	Government Grants	-	-	- ()	-	n/a
	Other Grants, reimbursements and contributions	-	-	-	-	n/a
	Customer and Client Receipts	-	-	-	-	n/a
	Interest Receivable Recharges to other services	(19)	-	3	(16)	n/a (16)
	TOTAL INCOME	(19)	_	3	(16)	(16)
(- 7		()			(17	(- 7
5,230	NET CONTROLLABLE COST	5,134	93	(774)	4,453	(13)
_ 1	Capital Charges	- 1	-	_	-	n/a
-	Intangible Charges	-	-	-	-	n/a
	REFCUS	-	-	-	-	n/a
	Corporate support services bought in TOTAL UNCONTROLLABLE COST	-	-	-	-	n/a
-	TOTAL UNCONTROLLABLE COST	-	-	-	-	n/a
5,230	NET COST OF SERVICE	5,134	93	(774)	4,453	(13)
	Contributions to / (from) Earmarked Reserves	-	=	-	-	n/a
-	Contributions to / (from) Capital Reserves: Financing of Capital Expenditure	-	-	-	-	n/a n/a
-	Provision for Repayment of External Loans	-	=	-	-	n/a
	Contribution to / (from) General Balances	-	-	-	-	n/a
-	TOTAL APPROPRIATIONS	-	-	-	-	n/a
5.230	TOTAL NET EXPENDITURE	5.134	93	(774)	4.452	(40)
5,230	TOTAL NET EXPENDITURE	5,134	93	(774)	4,453	(13)
	RIATIONS IN LEVEL OF EXPENDITURE					£000's
Strategic bud	get - agreed pressures / service demands					
						-
Strategic bud	get - agreed additional income / savings					-
Savings: Effe	ctive Corporate Centre					(1)
	plies and Services					(1)
Review of sta	Duty Service review					(592) (150)
	cas, connections					(.55)
						(744)
Other resource						,
	ppropriate Adults budget to Adolescent Services (C	FE 1.10)				60
Inflation	internal recharges					3 (93)
						(-3)
						(30)
TOTAL OTH	ER VARIATIONS IN RESOURCE					(774)

CHILDREN, FAMILIES & EDUCATION EARLY HELP AND CHILDREN'S SOCIAL CARE 0-25 CHILDREN WITH DISABILITIES AND TRANSITION SERVICE

COST CENTRE: C1221Q

		ODICINIAL	\/orio*:	in Level of	ODICINAL		
FORECAST		ORIGINAL BUDGET		in Level of ure on (A)	ORIGINAL BUDGET	%	
	DESCRIPTION	2019/20	Inflation	* Other	2020/21	CHANGE	
		(A)	(B)	(C)	(D)	(E)	
£000's	E	£000's	£000's	£000's	£000's	%	
	Employees Premises related expenditure	3,262 1	64	972 2	4,298 3	32 200	
	Supplies and Services	35	_	(6)	29	(17	
	Third Party Payments	7,271	-	966	8,237	13	
	Transfer Payments	3,049	-	-	3,049	-	
	Transport related expenditure	12	-	(2)	10	(17)	
	Recharges from other services	52	-	(46)	6	(88)	
- 7 -	TOTAL EXPENDITURE	13,682	64	1,886	15,632	n/a	
	Government Grants	-	-	(500)	(500)	n/a	
	Other Grants, reimbursements and contributions Customer and Client Receipts	(61)	(2)	(500)	(500)	n/a 270	
` '	Interest Receivable	(61)	(3)	(162)	(226)	270 n/a	
	Recharges to other services	(398)	-	-	(398)	-	
` ` '	TOTAL INCOME	(459)	(3)	(662)	(1,124)	n/a	
(***)		(100)	(-)	(55-)	(-,,		
14,395	NET CONTROLLABLE COST	13,223	61	1,224	14,508	n/a	
12	Capital Charges	12			12	-	
	Intangible Charges	-			-	n/a	
	REFCUS	-			-	n/a	
	Corporate support services bought in	-			-	n/a	
12	TOTAL UNCONTROLLABLE COST	12	-	-	12	n/a	
14,407	NET COST OF SERVICE	13,235	61	1,224	14,520	n/a	
14,407	NET COST OF SERVICE	13,233	01	1,224	14,520	II/a	
-	Contributions to / (from) Earmarked Reserves	-			-	n/a	
-	Contributions to / (from) Capital Reserves:	-			-	n/a	
-	Financing of Capital Expenditure	-			-	n/a	
-	Provision for Repayment of External Loans Contribution to / (from) General Balances	-			-	n/a n/a	
	TOTAL APPROPRIATIONS	-			_	n/a	
	TOTAL ALTROPRIATIONS					11/4	
14,407	TOTAL NET EXPENDITURE	13,235	61	1,224	14,520	10	
* OTHER VA	RIATIONS IN LEVEL OF EXPENDITURE					£000's	
	get - agreed pressures / service demands					20003	
Increase in st	affing and associated costs to deal with demand ar	nd service imp	rovements			1,000	
						1,000	
	get - agreed additional income / savings						
	ctive Corporate Centre					(3)	
	plies and Services pution to support Children Social Care placements					(3) (500)	
nealth contin	oution to support Children Social Care placements					(300)	
						(506)	
Other resource changes							
Transfer of 18-25 growth for placements from Adult Social Care and All-Age Disability Directorate (HW 1.3)						1,000	
	FTE from Adult Social Care and All-Age Disability I 8-25 client contributions budget from Adult Social C			irootorota (199	V 1 2\	46	
	FTE Head of Service post to Early Help and Childro				v 1.3)	(162) (90)	
Inflation	load of co. 100 poor to Early Florp and Office	o oodal oa	. 5 Diroctorate	(0. 2 1.7)		(64)	
						730	
[
TOTAL OTH	ER VARIATIONS IN RESOURCE					1,224	
	TOTAL OTHER VARIATIONS IN RESOURCE						

CHILDREN, FAMILIES & EDUCATION EARLY HELP AND CHILDREN'S SOCIAL CARE EARLY HELP & YOUTH ENGAGEMENT

COST CENTRE: C1247Q

FORECAST		ORIGINAL BUDGET	Variations Expenditu		ORIGINAL BUDGET	%
-	DESCRIPTION	2019/20	Inflation	* Other	2020/21	CHANGE
		(A)	(B)	(C)	(D)	(E)
£000's		£000's	£000's	£000's	£000's	%
	Employees Premises related expenditure	4,264 60	83	(491)	3,856 60	(10)
	Supplies and Services	1,098	-	(185)	913	(17)
	Third Party Payments	2,443	-	(15)	2,428	(1)
-	Transfer Payments	-	-	` - '	-	n/a
	Transport related expenditure	16	-	(4)	12	(25)
	Recharges from other services	12	-	-	12	-
	TOTAL EXPENDITURE	7,893	83	(695)	7,281	(8)
	Government Grants Other Grants, reimbursements and contributions	(1,742) (29)	-	-	(1,742) (29)	-
	Customer and Client Receipts	(29)	_	-	(29)	n/a
-	Interest Receivable	-	-	-	-	n/a
	Recharges to other services	(849)	-	-	(849)	-
(2,453)	TOTAL INCOME	(2,620)	-	-	(2,620)	ı
F 120	NET CONTROLLABLE COST	5,273	83	(695)	4,661	(12)
5,130	NET CONTROLLABLE COST	5,273	83	(695)	4,661	(12)
	Capital Charges	- 1	-	-	-	n/a
-	Intangible Charges	-	-	-	-	n/a
	REFCUS	-	-	-	-	n/a
-	Corporate support services bought in TOTAL UNCONTROLLABLE COST	-	-	-	-	n/a
-	TOTAL UNCONTROLLABLE COST		-	-	-	n/a
5,130	NET COST OF SERVICE	5,273	83	(695)	4,661	(12)
0,100	N. 2001 01 021(1102	0,210		(000)	-1,001	(12)
-	Contributions to / (from) Earmarked Reserves	-	-	-	-	n/a
-	Contributions to / (from) Capital Reserves:	-	-	-	-	n/a
-	Financing of Capital Expenditure	-	-	-	-	n/a
-	Provision for Repayment of External Loans Contribution to / (from) General Balances		-	-	-	n/a n/a
_	TOTAL APPROPRIATIONS	_	_	_	_	n/a
						.,,
5,130	TOTAL NET EXPENDITURE	5,273	83	(695)	4,661	(12)
* OTHER VA	RIATIONS IN LEVEL OF EXPENDITURE					£000's
	lget - agreed pressures / service demands					20003
						-
	lget - agreed additional income / savings					
	ective Corporate Centre					(88)
Savings: Sup	pplies and Services					(101)
						(400)
Other resour	ce changes					(189)
	<u>.6 FTE Functional Family Therapist posts to Clinical </u>	Therapy Service	e (CFE 1.12)			(395)
Transfer of 4	FTE Family Support Workers from Social Work with	Families (CFE	1.5)			168
	udget towards the formation of the Not in Education,		Training (NE	ET) Team (CF	FE 2.5)	(181)
Inflation	ection 17 budget to Social Work with Families (CFE 1	1.5)				(15) (83)
madon						(03)
						(506)
TOTAL OTH	ER VARIATIONS IN RESOURCE					(695)
.O.AL OIII	LICE THE PROPERTY OF THE PROPE					(000)

CHILDREN, FAMILIES & EDUCATION EARLY HELP AND CHILDREN'S SOCIAL CARE ADOLESCENT SERVICES

COST CENTRE: C1260Q

FORFOAGE		ORIGINAL	Variations		ORIGINAL	0/
FORECAST 2019/20	DESCRIPTION	BUDGET 2019/20	Expenditi Inflation	ure on (A) * Other	BUDGET 2020/21	% CHANGE
2013/20	BEGGIAII TIGIN	(A)	(B)	(C)	(D)	(E)
£000's		£000's	£000's	£000's	£000's	%
	Employees	3,590	72	(22)	3,640	1
	Premises related expenditure	4	-	- (27)	4 156	(40)
	Supplies and Services Third Party Payments	193 214	-	(37) (60)	156	(19) (28)
	Transfer Payments	-	-	(00)	-	(20) n/a
	Transport related expenditure	-	-	-	-	n/a
57	Recharges from other services	67	-	(50)	17	(75)
3,692	TOTAL EXPENDITURE	4,068	72	(169)	3,971	(2)
(/	Government Grants	(437)		-	(437)	ī
	Other Grants, reimbursements and contributions	(262)	-	-	(262)	-,
	Customer and Client Receipts Interest Receivable	-	=	=	-	n/a n/a
	Recharges to other services	(262)	-	3	(259)	(1)
	TOTAL INCOME	(961)	_	3	(958)	(0)
(343)	TOTAL INCOME	(301)		3	(330)	(0)
2,743	NET CONTROLLABLE COST	3,107	72	(166)	3,013	(3)
50	Capital Charges	59	_	1	60	2
	Intangible Charges	- 59	-	_	-	∠ n/a
	REFCUS	-	_	-	_	n/a
-	Corporate support services bought in	-		1	-	n/a
59	TOTAL UNCONTROLLABLE COST	59	=	1	60	2
2,802	NET COST OF SERVICE	3,166	72	(165)	3,073	(3)
_	Contributions to / (from) Earmarked Reserves	_			_	n/a
	Contributions to / (from) Capital Reserves:				-	n/a
-	Financing of Capital Expenditure				-	n/a
-	Provision for Repayment of External Loans				-	n/a
	Contribution to / (from) General Balances				-	n/a
-	TOTAL APPROPRIATIONS	-	-	-	-	n/a
2 802	TOTAL NET EXPENDITURE	3,166	72	(165)	3,073	(3)
2,002	TOTAL NET EXI ENDITORE	0,100	12	(100)	0,010	(0)
	RIATIONS IN LEVEL OF EXPENDITURE					£000's
Strategic bud	get - agreed pressures / service demands					
0						'n
	<u>get - agreed additional income / savings</u> ctive Corporate Centre					(17)
	ctive Corporate Centre plies and Services					(17) (20)
caringo. oup	p 3 30111333					(20)
						(37)
Other resource	e changes					(51)
	corporate and capital charges and internal recharge					4
	ppropriate Adults budget to SPOC and Assessment	ts (CFE 1.7)				(60)
Inflation						(72)
						(128)
TOTAL OTHE	ER VARIATIONS IN RESOURCE					(165)
. SIAL OIRE	EN TANATIONO IN NEOUNICE					(100)

CHILDREN, FAMILIES & EDUCATION EARLY HELP AND CHILDREN'S SOCIAL CARE ASYLUM SEEKERS

COST CENTRE: C1262Q

FORECAST 2019/20	DESCRIPTION	ORIGINAL BUDGET 2019/20 (A)	Variations Expenditu Inflation (B)		ORIGINAL BUDGET 2020/21 (D)	% CHANGE (E)	
£000's		£000's	£000's	£000's	£000's	%	
-	Employees	3,024	60	(60)	3,024	-,	
-	Premises related expenditure Supplies and Services	32	-	600	- 632	n/a 1,875	
-	Third Party Payments	15,223	-	3,450	18,673	23	
-	Transfer Payments	278	-	(200)	78	(72)	
-	Transport related expenditure Recharges from other services	- 1,875	-	(168)	- 1,707	n/a (9)	
	TOTAL EXPENDITURE	20,432	60	3,622	24,114	(<u>9)</u> 18	
	Government Grants	(17,533)	00	(2,770)	(20,303)	16	
_	Other Grants, reimbursements and contributions	(17,555)	-	(2,770)	(20,303)	n/a	
-	Customer and Client Receipts	-	-	-	-	n/a	
-	Interest Receivable	-	-	-	-	n/a	
-	Recharges to other services TOTAL INCOME	(47.522)	-	(0.770)	(20, 202)	n/a	
	TOTAL INCOME	(17,533)	-	(2,770)	(20,303)	16	
-	NET CONTROLLABLE COST	2,899	60	852	3,811	31	
_	Capital Charges			_		n/a	
-	Intangible Charges	-	-	-		n/a	
-	REFCUS	-			-	n/a	
-	Corporate support services bought in	1,998		(263)	1,735	(13)	
-	TOTAL UNCONTROLLABLE COST	1,998	-	(263)	1,735	(13)	
-	NET COST OF SERVICE	4,897	60	589	5,546	13	
			'	'			
-	Contributions to / (from) Earmarked Reserves Contributions to / (from) Capital Reserves:	-			-	n/a n/a	
_	Financing of Capital Expenditure				-	n/a	
-	Provision for Repayment of External Loans				-	n/a	
-	Contribution to / (from) General Balances				-	n/a	
_	TOTAL APPROPRIATIONS	-	-	-	-	n/a	
	TOTAL NET EVENDITURE	4 007	00	500	5.540	40	
	TOTAL NET EXPENDITURE	4,897	60	589	5,546	13	
* OTHER VARI	ATIONS IN LEVEL OF EXPENDITURE					£000's	
	* OTHER VARIATIONS IN LEVEL OF EXPENDITURE						
Increased demand in UASC Looked after Children Placements							
micreased deffic	et - agreed pressures / service demands					3,600	
moreaseu dem	et - agreed pressures / service demands						
	et - agreed pressures / service demands and in UASC Looked after Children Placements					3,600	
Strategic budge	et - agreed pressures / service demands					·	
Strategic budge	et - agreed pressures / service demands and in UASC Looked after Children Placements et - agreed additional income / savings					3,600	
Strategic budge	et - agreed pressures / service demands and in UASC Looked after Children Placements et - agreed additional income / savings					3,600	
Strategic budge	et - agreed pressures / service demands and in UASC Looked after Children Placements et - agreed additional income / savings					3,600	
Strategic budge	et - agreed pressures / service demands and in UASC Looked after Children Placements et - agreed additional income / savings					3,600	
Strategic budge	et - agreed pressures / service demands and in UASC Looked after Children Placements et - agreed additional income / savings					3,600 (2,770)	
Strategic budge Increase in Hor	et - agreed pressures / service demands and in UASC Looked after Children Placements et - agreed additional income / savings me Office funding to cover UASC pressure					3,600	
Strategic budge Increase in Hor	et - agreed pressures / service demands and in UASC Looked after Children Placements et - agreed additional income / savings me Office funding to cover UASC pressure					3,600 (2,770) (2,770) (181)	
Strategic budge Increase in Hor	et - agreed pressures / service demands and in UASC Looked after Children Placements et - agreed additional income / savings me Office funding to cover UASC pressure changes					3,600 (2,770)	
Strategic budge Increase in Hor	et - agreed pressures / service demands and in UASC Looked after Children Placements et - agreed additional income / savings me Office funding to cover UASC pressure changes					3,600 (2,770) (2,770) (181)	
Strategic budge Increase in Hor	et - agreed pressures / service demands and in UASC Looked after Children Placements et - agreed additional income / savings me Office funding to cover UASC pressure changes					3,600 (2,770) (2,770) (181)	
Strategic budge Increase in Hor	et - agreed pressures / service demands and in UASC Looked after Children Placements et - agreed additional income / savings me Office funding to cover UASC pressure changes					3,600 (2,770) (2,770)	
Strategic budge Increase in Hor	et - agreed pressures / service demands and in UASC Looked after Children Placements et - agreed additional income / savings me Office funding to cover UASC pressure changes					3,600 (2,770) (2,770) (181) (60)	
Strategic budge Increase in Hor	et - agreed pressures / service demands and in UASC Looked after Children Placements et - agreed additional income / savings me Office funding to cover UASC pressure changes					3,600 (2,770) (2,770) (181)	

CHILDREN, FAMILIES & EDUCATION EARLY HELP AND CHILDREN'S SOCIAL CARE CLINICAL THERAPY SERVICE

COST CENTRE: C1264Q

FORECAST		ORIGINAL		in Level of	ORIGINAL	0/
2019/20	DESCRIPTION	BUDGET 2019/20	Expenditi Inflation	ure on (A) * Other	BUDGET 2020/21	% CHANGE
2010/20	DESCRIPTION	(A)	(B)	(C)	(D)	(E)
£000's		£000's	£000's	£000's	£000's	%
	Employees	-	-	849	849	n/a
	Premises related expenditure Supplies and Services	-	-	_	-	n/a n/a
	Third Party Payments	-	_	_	-	n/a
	Transfer Payments	-	-	-	-	n/a
	Transport related expenditure	-	-	-	-	n/a
	Recharges from other services TOTAL EXPENDITURE	-		849	849	n/a n/a
	Government Grants	-	<u> </u>	049	049	n/a
	Other Grants, reimbursements and contributions	-	-	_	_	n/a
	Customer and Client Receipts	-	-	-	-	n/a
	Interest Receivable	-	-	-	-	n/a
	Recharges to other services	-	-	-	-	n/a
-	TOTAL INCOME	-	-	-	-	n/a
-	NET CONTROLLABLE COST	-	-	849	849	n/a
		· · · · · · · · · · · · · · · · · · ·				
	Capital Charges	-	-	-	-	n/a
	Intangible Charges REFCUS					n/a n/a
	Corporate support services bought in	-			_	n/a
	TOTAL UNCONTROLLABLE COST	-	-	_	-	n/a
-	NET COST OF SERVICE	-	-	849	849	n/a
_	Contributions to / (from) Earmarked Reserves	_			_	n/a
_	Contributions to / (from) Capital Reserves:	_			_	n/a
-	Financing of Capital Expenditure				-	n/a
-	Provision for Repayment of External Loans Contribution to / (from) General Balances				-	n/a
	TOTAL APPROPRIATIONS				-	n/a n/a
-	TOTAL APPROPRIATIONS	-	-		-	II/a
L					,	
	TOTAL NET EXPENDITURE	-	-	849	849	n/a
	I	-	-	849	849	n/a
* OTHER VA	RIATIONS IN LEVEL OF EXPENDITURE	-	-	849	849	n/a £000's
* OTHER VA	I	-	-	849	849	
* OTHER VA	RIATIONS IN LEVEL OF EXPENDITURE	-	-	849	849	
* OTHER VA	RIATIONS IN LEVEL OF EXPENDITURE	-	-	849	849	
* OTHER VA	RIATIONS IN LEVEL OF EXPENDITURE	-	<u>-</u>	849	849	
* OTHER VA	RIATIONS IN LEVEL OF EXPENDITURE	-	-	849	849	£000's
* OTHER VA	ARIATIONS IN LEVEL OF EXPENDITURE dget - agreed pressures / service demands	-	-	849	849	£000's
* OTHER VA	ARIATIONS IN LEVEL OF EXPENDITURE dget - agreed pressures / service demands	-	-	849	849	£000's
* OTHER VA Strategic bud	ARIATIONS IN LEVEL OF EXPENDITURE dget - agreed pressures / service demands	-	-	849	849	£000's
* OTHER VA Strategic bud	ARIATIONS IN LEVEL OF EXPENDITURE dget - agreed pressures / service demands	-	-	849	849	£000's
* OTHER VA Strategic bud	ARIATIONS IN LEVEL OF EXPENDITURE dget - agreed pressures / service demands	-	-	849	849	£000's
* OTHER VA Strategic bud	ARIATIONS IN LEVEL OF EXPENDITURE dget - agreed pressures / service demands	-	-	849	849	£000's
* OTHER VA Strategic bud Strategic bud	ARIATIONS IN LEVEL OF EXPENDITURE Iget - agreed pressures / service demands Iget - agreed additional income / savings	-	-		849	£000's
* OTHER VA Strategic bud Strategic bud Other resourt	ARIATIONS IN LEVEL OF EXPENDITURE Iget - agreed pressures / service demands Iget - agreed additional income / savings Ce changes FTE Consultant Practitioner posts from Quality Ass			CFE 1.3)		£000's
* OTHER VA Strategic bud Strategic bud Other resourt	ARIATIONS IN LEVEL OF EXPENDITURE Iget - agreed pressures / service demands Iget - agreed additional income / savings			CFE 1.3)		£000's
* OTHER VA Strategic bud Strategic bud Other resourt	ARIATIONS IN LEVEL OF EXPENDITURE Iget - agreed pressures / service demands Iget - agreed additional income / savings Ce changes FTE Consultant Practitioner posts from Quality Ass			CFE 1.3)		£000's
* OTHER VA Strategic bud Strategic bud Other resourt	ARIATIONS IN LEVEL OF EXPENDITURE Iget - agreed pressures / service demands Iget - agreed additional income / savings Ce changes FTE Consultant Practitioner posts from Quality Ass			CFE 1.3)		£000's
* OTHER VA Strategic bud Strategic bud Other resourd Transfer of 6	ARIATIONS IN LEVEL OF EXPENDITURE Iget - agreed pressures / service demands Iget - agreed additional income / savings Ce changes FTE Consultant Practitioner posts from Quality Ass			CFE 1.3)		£000's
* OTHER VA Strategic bud Strategic bud Other resourd Transfer of 6	ARIATIONS IN LEVEL OF EXPENDITURE Iget - agreed pressures / service demands Iget - agreed additional income / savings Ce changes FTE Consultant Practitioner posts from Quality Ass			CFE 1.3)		£000's
* OTHER VA Strategic bud Strategic bud Other resourt	ARIATIONS IN LEVEL OF EXPENDITURE Iget - agreed pressures / service demands Iget - agreed additional income / savings Ce changes FTE Consultant Practitioner posts from Quality Ass			CFE 1.3)		£000's

CHILDREN, FAMILIES & EDUCATION EDUCATION

SERVICE DESCRIPTION

School Place Planning, Admissions and Early Years Education. The service has responsibility for ensuring there are sufficient school places for every child in Croydon, implementing transparent policies and arrangements to ensure each child is allocated an appropriate place at a local school and supporting parents and carers to ensure their child's safe journey to school, in designated areas across the borough. The School Places Team is responsible for forecasting pupil demand and securing the right levels of capital funding to support changes to the school estate. They work closely with the School Delivery team in the Place Department, commissioning it to deliver expansions and improvements to meet an exceptional increase in demand for places. The sufficiency Team ensures that there are sufficient childcare places in Croydon (so far as is reasonably practicable) for working parents or parents/carers who are studying or training for employment. The Team assesses the supply of formal childcare from private day nurseries, pre-schools, schools with nursery provision, childminders (funded childminders are accredited to deliver the free entitlement on behalf of the local authority), out of school clubs and holiday clubs to secure sufficient early years education places for three and four year olds, as well as disadvantaged two year olds.

<u>Education Commissioning & Compliance</u> The service has responsibility for the activities that were preiously commissioned through the education mutual, Octavo; 16-19 education in schools, including Not in Education, Employment, or Training (NEET) tracking; the commissioning of Alternative Provision and Pupil Referral Units and managing the traded services offer to schools.

Education Standards, Safeguarding and Inclusion

The Schools Standards Service consists of the team who ensure the Council meets its statutory duties. They devise, in consultation with external partners, the key strategic school improvement priorities for the Borough and monitor progress towards them. Where schools are causing significant concern the team is responsible for exercising the Council's statutory powers of intervention. The team focuses on key themes to improve the quality of education and learning provision in Croydon identified by outcomes for children and young people in the Borough. These include improving service delivery, raising all standards, narrowing the gap for identified vulnerable groups, enriching the curriculum and building learning communities. Functions include the local authority statutory functions in relation to intervention in underperforming schools; the Virtual School for looked after children; Standing Advisory Council for Religious Education (SACRE) and Croydon Music and Arts; the Fair Access Panel; children school and statutory education welfare. A key role is to provide educational input in to the Multi-Agency Safeguarding Hub and the Local Children Safeguarding Board.

25 SEND Service The aim of the service is to provide for children with Special Educational Needs and Disabilities to allow them to achieve independence and employment, whenever possible, in or near their local community so that they can live fulfilled lives and be active contributors to Croydon's future.

MOVEMENT IN NET EXPENDITURE

		ORIGINAL	Variations	in Level of	ORIGINAL	
COST		BUDGET	Expenditu	ure on (A)	BUDGET	%
CENTRE	SERVICE	2019/20	Inflation	Other	2020/21	CHANGE
		(A)	(B)	(C)	(D)	(E)
		£000's	£000's	£000's	£000's	%
C1235Q	Education Directorate	760	3	584	1,347	77
C1240Q	School Place Planning and Admissions	227	26	(41)	212	(7)
C1241Q	Education Commissioning & Post-16 Participation	1,078	8	173	1,259	17
C1242Q	Standards, Safeguarding and Youth Engagement	1,306	19	190	1,515	16
C1219Q	0-25 SEND Service Special Education General Fund	719	69	(88)	700	(3)
C1280Q	Early Years	21	7	(7)	21	-
C1267Q	Pupil Premium and LAC	122	13	(13)	122	-
C1266Q	Music Centre	59	16	(22)	53	(10)
				,		` '
	TOTAL NET SPEND	4,292	161	776	5,229	22

STAFF ESTABLISHMENT NUMBERS

STAFF ESTABLISHMENT NUMBERS			
	ORIGINAL	ORIGINAL	CHANGE
	BUDGET	BUDGET	IN
SERVICE	2019/20	2020/21	FTE
	FTE STAFI	FTE STAFF	FTE STAFF
Education Directorate	1.0	1.0	-
School Place Planning and Admissions	43.1	28.2	(14.9)
Education Commissioning & Post-16 Participation	24.0	9.6	(14.4)
Standards, Safeguarding and Youth Engagement	21.0	20.8	(0.2)
0-25 SEND Service Special Education General Fund	7.3	8.8	1.5
0-25 SEND Service DSG Block	65.5	75.5	10.0
Early Years	7.9	4.0	(3.9)
Pupil Premium And LAC	9.0	19.0	10.0
Music Centre	18.6	19.6	1.0
TOTAL FTE STAFF	197.4	186.5	(10.9)

DIVISION SUBJECTIVE SUMMARY

CHILDREN, FAMILIES & EDUCATION EDUCATION

COST CEN	TRE: C1220P					
FORECAST		ORIGINAL BUDGET	Expenditu	in Level of ure on (A)	ORIGINAL BUDGET	%
2019/20 £000's	DESCRIPTION	2019/20 (A) £000's	Inflation (B) £000's	* Other (C) £000's	2020/21 (D) £000's	CHANGE (E) %
7,060	Employees	6,431	168	348	6,947	8
	Premises related expenditure	25	-	52	77	208
	Supplies and Services	2,863	-	(65)	2,798	(2)
	Third Party Payments	2,203	-	393	2,596	18
	Transfer Payments	33,018	-	582	33,600	2
172	Transport related expenditure	10	-	(2)	8	(20)
949	Recharges from other services	995	-	742	1,737	75
45,673	TOTAL EXPENDITURE	45,545	168	2,050	47,763	5
(37,450)	Government Grants	(39,977)	-	(2,547)	(42,524)	6
	Other Grants, reimbursements and contributions	(598)	(6)	509	(95)	(84)
(797)	Customer and Client Receipts	(746)	(1)	(143)	(890)	19
-	Interest Receivable	-	-	-	-	n/a
(1,295)	Recharges to other services	(470)	-	76	(394)	(16)
(41,680)	TOTAL INCOME	(41,791)	(7)	(2,105)	(43,903)	5
3,993	NET CONTROLLABLE COST	3,754	161	(55)	3,860	3
	Capital Charges	3			3	
-	Intangible Charges	3	-	-	3	- n/o
-	REFCUS	-	-	-	-	n/a n/a
-	Corporate support services bought in	535	-	831	1,366	1/a 155
-	TOTAL UNCONTROLLABLE COST	538	-	831	1,369	154
3,993	NET COST OF SERVICE	4,292	161	776	5,229	22
•		, ,			,	
-	Contributions to / (from) Earmarked Reserves	-	_	-	-	n/a
-	Contributions to / (from) Capital Reserves:	-	-	-	-	n/a
-	Financing of Capital Expenditure	-	-	-	-	n/a
-	Provision for Repayment of External Loans	-	-	-	-	n/a
-	Contribution to / (from) General Balances	-	-	-	-	n/a
-	TOTAL APPROPRIATIONS	-	-	-	-	n/a
3,993	TOTAL NET EXPENDITURE	4,292	161	776	5,229	22
* OTHER VAF	RIATIONS IN LEVEL OF EXPENDITURE					£000's
Strategic budg	get - agreed pressures / service demands					-
Strategic budg	get - agreed additional income / savings					(216)
Other resource	<u>e changes</u>					992
TOTAL OTHE	ER VARIATIONS IN RESOURCE					776
<u>-</u>						

CHILDREN, FAMILIES & EDUCATION EDUCATION DIRECTORATE

COST CENTRE: C1235Q

FORFOLOS		ORIGINAL	Variations		ORIGINAL	0/
FORECAST	DESCRIPTION	BUDGET		re on (A)	BUDGET	%
2019/20	DESCRIPTION	2019/20	Inflation	* Other	2020/21	CHANGE
00001-		(A)	(B)	(C)	(D)	(E)
£000's	Considerate	£000's	£000's	£000's	£000's	%
	Employees Premises related expenditure	103	3	(3)	163	- n/a
	Supplies and Services	_	-	_	-	n/a
	Third Party Payments		_	-		n/a
	Transfer Payments		_	_		n/a
	Transport related expenditure	_	_	_		n/a
	Recharges from other services	62	_	(62)	_	(100)
		 	2		400	
	TOTAL EXPENDITURE	225	3	(65)	163	(28)
	Government Grants	-	-	-	-	n/a
	Other Grants, reimbursements and contributions	-	-	-	-	n/a
	Customer and Client Receipts	-	-	(182)	(182)	n/a
	Interest Receivable	-	-	-	-	n/a
-	Recharges to other services	-	-	-	-	n/a
-	TOTAL INCOME	-	-	(182)	(182)	n/a
225	NET CONTROLLABLE COST	225	3	(247)	(19)	(108)
				, ,	, ,	
- 1	Capital Charges	-			-	n/a
	Intangible Charges	-			-	n/a
	REFCUS	-			-	n/a
-	Corporate support services bought in	535		831	1,366	155
	TOTAL UNCONTROLLABLE COST	535	-	831	1,366	155
205	NET COOT OF SERVICE		2	504	4.047	77
225	NET COST OF SERVICE	760	3	584	1,347	77
	Contributions to / (from) Earmarked Reserves	-			-	n/a
	Contributions to / (from) Capital Reserves:	-			-	n/a
-	Financing of Capital Expenditure	-			-	n/a
- 1	Provision for Repayment of External Loans	-			-	n/a
	Contribution to / (from) General Balances	-			-	n/a
-	TOTAL APPROPRIATIONS	-	-	-	-	n/a
225	TOTAL NET EXPENDITURE	760	3	584	1,347	77
* OTHER WAL	DIATIONS IN LEVEL OF EXPENDITURE	<u> </u>			, , , , , , , , , , , , , , , , , , ,	C0001-
	RIATIONS IN LEVEL OF EXPENDITURE get - agreed pressures / service demands					£000's
Otrategic budy	get - agreed pressures / service demands					
						-
Strategic bude	get - agreed additional income / savings					
	plies and Services					(85)
	ctive Corporate Centre					(97
	•					V 1
						(182)
Other resourc	<u>se changes</u>					(132)
Movement in	corporate recharges					831
	echarges from other services					(62)
Removal of re						
Inflation						(3)
						(3)
Inflation	ER VARIATIONS IN RESOURCE					766 584

CHILDREN, FAMILIES & EDUCATION EDUCATION SCHOOL PLACE PLANNING AND ADMISSIONS

COST CENTRE: C1240Q

FORECAST		ORIGINAL		in Level of	ORIGINAL	
	DECORUPTION	BUDGET	•	ure on (A)	BUDGET	%
2019/20	DESCRIPTION	2019/20 (A)	Inflation (B)	* Other (C)	2020/21 (D)	CHANGE (E)
£000's		£000's	£000's	£000's	£000's	(∟) %
	Employees	1,309	26	(207)	1,128	(14)
	Premises related expenditure	6	-	-	6	-
	Supplies and Services	77	-	5	82	6
	Third Party Payments Fransfer Payments	201 4,963	-	-	201 4,963	-
	Fransport related expenditure	4,903	-	(3)	4,903	(75)
	Recharges from other services	90	_	-	90	(. 5)
1,522 T	TOTAL EXPENDITURE	6,650	26	(205)	6,471	(3)
(998)	Government Grants	(5,961)	-	-	(5,961)	-
	Other Grants, reimbursements and contributions	-	-	-	-	n/a
	Customer and Client Receipts	(91)	-	-	(91)	-,
I I	nterest Receivable Recharges to other services	(371)	-	164	(207)	n/a (44)
	FOTAL INCOME	(6,423)		164	(6,259)	(3)
(1,297)	TOTAL INCOME	(0,423)		104	(6,259)	(3)
225 N	NET CONTROLLABLE COST	227	26	(41)	212	(7)
	Capital Charges					n/a
	ntangible Charges	-	-	_	-	n/a
	REFCUS	-	-	-	-	n/a
- C	Corporate support services bought in	-	-	-	-	n/a
- T	TOTAL UNCONTROLLABLE COST	-	-	-	-	n/a
225	NET COST OF SERVICE	227	26	(44)	242	(7)
225 N	NET COST OF SERVICE	227	26	(41)	212	(7)
- C	Contributions to / (from) Earmarked Reserves	-	-	-	-	n/a
- C	Contributions to / (from) Capital Reserves:	-	-	-	-	n/a
-	Financing of Capital Expenditure	-	-	-	-	n/a
-	Provision for Repayment of External Loans Contribution to / (from) General Balances	-	-	-	-	n/a n/a
	TOTAL APPROPRIATIONS	-	<u> </u>	_	-	n/a
-	TOTAL APPROPRIATIONS	-		-	-	11/a
225 T	TOTAL NET EXPENDITURE	227	26	(41)	212	(7)
* OTHER VAR	RIATIONS IN LEVEL OF EXPENDITURE				ĺ	£000's
Strategic budg	et - agreed pressures / service demands					
						-
Strategic budg	et - agreed additional income / savings					
Savings: Supp	lies and Services					(7)
	tive Corporate Centre					(8)
						(15)
Other resource	<u>e changes</u>					` '
Re-alignment of	of supplies and services budget					20
	of recharges to capital budget to reflect staffing str	ucture				164
Re-alignment of	of transport services budget					(3)
	ne School Client Team staffing budget to reflect cu	rrent structure				(181)
Inflation						(26)
						(26)
TOTAL OTHE	R VARIATIONS IN RESOURCE					(41)

CHILDREN, FAMILIES & EDUCATION EDUCATION EDUCATION COMMISSION & POST-16 PARTICIPATION

COST CENTRE: C1241Q

BUDGET Expenditure on (A) BUDGET 2019/20 Description 2019/20 Des			ORIGINAL	Variations	in I evel of	ORIGINAL	
E000's	FORECAST						%
2000's 2	2019/20	DESCRIPTION				2020/21	CHANGE
A23 Employees	00001						. ,
Premises related expenditure		Employoos					
1.45 Supplies and Services			203	-	- 212	403	n/a
Third Party Payments			815	_	(20)	795	(2)
1 Transport related expenditure 7 Recharges from other services 1,889 TOTAL EXPENDITURE 1,471 8 192 1,671 14 (44) Government Grants (393) - (393) Recharges to other services (394) Total Comment of Client Receipts 1,245 NET CONTROLLABLE COST 1,078 8 173 1,259 17 - Capital Charges	,,,,,			-	()		(-)
Trace			-	-	=	-	n/a
1,889 TOTAL EXPENDITURE			-	-	-	-	n/a
(44) Government Grants			-	-	-	-	n/a
(349) Other Grants, reinbursements and contributions (13) Customer and Client Receipts Interest Receivable Interest Receivable (248) Recharges to ther services (644) TOTAL INCOME (393) - (19) (412) 5 I.245 NET CONTROLLABLE COST I.078 8 173 1.259 17 - Capital Charges Intangible	1,889	TOTAL EXPENDITURE	1,471	8	192	1,671	14
(13) Customer and Client Receipts - - -			(393)	-	-	(393)	-
Interest Receivable				-	(19)	(19)	n/a
Cash Recharges to other services	(13)		-	-	=	-	n/a
(644) TOTAL INCOME	(238)		-	_ [_	_	
1,245 NET CONTROLLABLE COST 1,078 8 173 1,259 17 - Capital Charges			(202)		(10)	(412)	
- Capital Charges - Intangible Charges - Intangible Charges - REFCUS - REFCUS	(044)	TOTAL INCOME	(393)	-	(19)	(412)	5
Intangible Charges	1,245	NET CONTROLLABLE COST	1,078	8	173	1,259	17
REFCUS Corporate support services bought in TOTAL UNCONTROLLABLE COST TOTAL OPERATIONS TOTAL APPROPRIATIONS TOTAL APPROPRIATIO			-	-	-	- 1	n/a
- Corporate support services bought in			-	-	-	-	n/a
Total uncontrollable cost			-	-	-	-	n/a
1,245 NET COST OF SERVICE 1,078 8 173 1,259 17 - Contributions to / (from) Earmarked Reserves - Contributions to / (from) Capital Reserves: - Contributions to / (from) Capital Reserves: - Financing of Capital Expenditure - Financing of Capital Expenditure - Provision for Repayment of External Loans - Contribution to / (from) General Balances - TOTAL APPROPRIATIONS - TOTAL APPROPRIATIONS - TOTAL NET EXPENDITURE 1,078 8 173 1,259 17 *OTHER VARIATIONS IN LEVEL OF EXPENDITURE Strategic budget - agreed pressures / service demands - COUNTRIBUTIONS IN LEVEL OF EXPENDITURE Strategic budget - agreed additional income / savings - COUNTRIBUTIONS IN LEVEL OF EXPENDITURE Strategic budget - agreed additional income / savings - COUNTRIBUTIONS IN LEVEL OF EXPENDITURE Strategic budget - agreed additional income / savings - COUNTRIBUTIONS IN LEVEL OF EXPENDITURE Strategic budget - agreed additional income / savings - COUNTRIBUTIONS IN LEVEL OF EXPENDITURE Strategic budget - agreed additional income / savings - COUNTRIBUTIONS IN LEVEL OF EXPENDITURE Strategic budget - agreed additional income / savings - COUNTRIBUTIONS IN LEVEL OF EXPENDITURE 1,078 8 173 1,259 17 **OTHER VARIATIONS IN LEVEL OF EXPENDITURE Strategic budget - agreed additional income / savings - COUNTRIBUTIONS IN LEVEL OF EXPENDITURE - COUNTR			-	-		-	n/a
- Contributions to / (from) Earmarked Reserves - Contributions to / (from) Capital Reserves: - Financing of Capital Expenditure - Financing of Capital Expenditure - Provision for Repayment of External Loans - Contribution to / (from) General Balances - 1// - Contribution to / (from) General Balances - 1// - TOTAL APPROPRIATIONS	-	TOTAL UNCONTROLLABLE COST	-	-	-	-	n/a
- Contributions to / (from) Capital Reserves: - Financing of Capital Expenditure - Provision for Repayment of External Loans - Contribution to / (from) General Balances - N/ - TOTAL APPROPRIATIONS N/ 1,245 TOTAL NET EXPENDITURE 1,078 8 173 1,259 17 *OTHER VARIATIONS IN LEVEL OF EXPENDITURE Strategic budget - agreed pressures / service demands - Strategic budget - agreed additional income / savings Other resource changes Transfer of £181k budget towards the formation of the NEET team and £39k new post created Reduction in supplies and services budget to reflect new service model Creation of additional income budget to reflect new service model (15 Inflation) - N/	1,245	NET COST OF SERVICE	1,078	8	173	1,259	17
- Contributions to / (from) Capital Reserves: - Financing of Capital Expenditure - Provision for Repayment of External Loans - Contribution to / (from) General Balances - N/ - TOTAL APPROPRIATIONS N/ 1,245 TOTAL NET EXPENDITURE 1,078 8 173 1,259 17 *OTHER VARIATIONS IN LEVEL OF EXPENDITURE Strategic budget - agreed pressures / service demands - Strategic budget - agreed additional income / savings Other resource changes Transfer of £181k budget towards the formation of the NEET team and £39k new post created Reduction in supplies and services budget to reflect new service model Creation of additional income budget to reflect new service model (15 Inflation) - N/		Contributions to / (from) Formarked Bosonies	1				n/o
- Financing of Capital Expenditure - Provision for Repayment of External Loans - n/ Contribution to / (from) General Balances - n/ - n/ - n/ - n/ - n/ - n/ n/ n/			-			_	n/a n/a
- Provision for Repayment of External Loans - Contribution to / (from) General Balances - n// - TOTAL APPROPRIATIONS n// 1,245 TOTAL NET EXPENDITURE 1,078 8 173 1,259 17 *OTHER VARIATIONS IN LEVEL OF EXPENDITURE Strategic budget - agreed pressures / service demands Strategic budget - agreed additional income / savings Other resource changes Transfer of £181k budget towards the formation of the NEET team and £39k new post created Reduction in supplies and services budget to reflect new service model Creation of additional income budget to reflect new service model Inflation 173			_			_	n/a
TOTAL APPROPRIATIONS	=		-			-	n/a
1,245 TOTAL NET EXPENDITURE 1,078 8 173 1,259 17 *OTHER VARIATIONS IN LEVEL OF EXPENDITURE Strategic budget - agreed pressures / service demands	-	Contribution to / (from) General Balances	-			-	n/a
**OTHER VARIATIONS IN LEVEL OF EXPENDITURE Strategic budget - agreed pressures / service demands	-	TOTAL APPROPRIATIONS	-	-	-	-	n/a
Strategic budget - agreed pressures / service demands Strategic budget - agreed additional income / savings Other resource changes Transfer of £181k budget towards the formation of the NEET team and £39k new post created Reduction in supplies and services budget to reflect new service model Creation of additional income budget to reflect new service model (15 Inflation (8	1,245	TOTAL NET EXPENDITURE	1,078	8	173	1,259	17
Strategic budget - agreed pressures / service demands Strategic budget - agreed additional income / savings Other resource changes Transfer of £181k budget towards the formation of the NEET team and £39k new post created Reduction in supplies and services budget to reflect new service model Creation of additional income budget to reflect new service model (15 Inflation (8			<u>l</u>				
Strategic budget - agreed additional income / savings Other resource changes Transfer of £181k budget towards the formation of the NEET team and £39k new post created Reduction in supplies and services budget to reflect new service model Creation of additional income budget to reflect new service model Inflation (8)							£000's
Other resource changes Transfer of £181k budget towards the formation of the NEET team and £39k new post created Reduction in supplies and services budget to reflect new service model Creation of additional income budget to reflect new service model (20) (10) (11) (12) (13)	Otratogio buo	get - agreed pressures / service demands					
Other resource changes Transfer of £181k budget towards the formation of the NEET team and £39k new post created Reduction in supplies and services budget to reflect new service model Creation of additional income budget to reflect new service model Inflation (8	Strategic bud	lget - agreed additional income / savings					
Other resource changes Transfer of £181k budget towards the formation of the NEET team and £39k new post created Reduction in supplies and services budget to reflect new service model Creation of additional income budget to reflect new service model Inflation (8							
Transfer of £181k budget towards the formation of the NEET team and £39k new post created Reduction in supplies and services budget to reflect new service model Creation of additional income budget to reflect new service model Inflation (8)	Other resour	ce changes					-
Reduction in supplies and services budget to reflect new service model Creation of additional income budget to reflect new service model Inflation (8			m and £39k ne	ew post create	ed		220
Creation of additional income budget to reflect new service model Inflation (8				, 5. 530			(20)
173	Creation of a						(19)
	Inflation						(8)
							173
	TOTAL OTH	ER VARIATIONS IN RESOURCE					173

CHILDREN, FAMILIES & EDUCATION EDUCATION STANDARDS, SAFEGUARDING & YOUTH ENGAGEMENT

COST CENTRE: C1242Q

		r			· ·	
EODECAST		ORIGINAL		in Level of	ORIGINAL	%
FORECAST 2019/20	DESCRIPTION	BUDGET 2019/20	Expendition Inflation	ure on (A) * Other	2020/21	% CHANGE
2010/20		(A)	(B)	(C)	(D)	(E)
£000's		£000's	£000's	£000's	£000's	`%
	Employees	2,088	20	221	2,329	12
` ,	Premises related expenditure Supplies and Services	(15) 828	-	16 (109)	1 719	(107) (13)
	Third Party Payments	811	-	393	1,204	(13) 48
	Transfer Payments	3,396	-	(1)	3,395	(0)
	Transport related expenditure	-	-	(.)	-	n/a
117	Recharges from other services	60	-	(6)	54	(10)
7,670	TOTAL EXPENDITURE	7,168	20	514	7,702	7
(6,118)	Government Grants	(5,670)	-	(181)	(5,851)	3
	Other Grants, reimbursements and contributions	(22)	-	-	(22)	-
	Customer and Client Receipts	(71)	(1)	(55)	(127)	79
	Interest Receivable Recharges to other services	(99)	-	(88)	(187)	n/a 89
	TOTAL INCOME	(5,862)	(1)	(324)	` '	6
(0,301)	TOTAL INCOME	(0,002)	(1)	(324)	(0,107)	0
1,289	NET CONTROLLABLE COST	1,306	19	190	1,515	16
					1	
-	Capital Charges	-	-	-	-	n/a
	Intangible Charges REFCUS	-	-	<u>-</u>	_	n/a n/a
	Corporate support services bought in	_	-	_		n/a
	TOTAL UNCONTROLLABLE COST	-	-	-	_	n/a
		<u> </u>	<u> </u>	<u> </u>	<u> </u>	
1,289	NET COST OF SERVICE	1,306	19	190	1,515	16
	Contributions to / (from) Earmarked Reserves					n/a
	Contributions to / (from) Capital Reserves:	_] [n/a
-	Financing of Capital Expenditure	-			-	n/a
-	Provision for Repayment of External Loans	-			-	n/a
-	Contribution to / (from) General Balances	-			-	n/a
_	TOTAL APPROPRIATIONS	-	-	-	-	n/a
1,289	TOTAL NET EXPENDITURE	1,306	19	190	1,515	16
	RIATIONS IN LEVEL OF EXPENDITURE					£000's
	lget - agreed pressures / service demands					
						-
Strategic bud	lget - agreed additional income / savings					
Other resour	ce changes					-
	<u>ce changes</u> n budget transferred from Early Help and Children's	Social Care -	C1212Q (CF	E 1.4)		210
Increase to re	eflect current staffing establishment £165k, move 1				k, inflation £20	
Removal of credit budgets in Premises						16
	Inused Supplies & Services budgets	othor rod	no and realise	monto C471-		(109)
	springboard budget to match commitments £200k, or Recharges and Transfer Payments	omer reduction	ns and realigr	iments -£1/k		182 (7)
Realignments of Recharges and Transfer Payments Increase in DSG to Springboard -£200k, other reductions and realignments £19k						(1) (181)
	ed penalty notices for poor school attendance inco					(55)
Additional Pu	ıblic Health income -£32k, adjustments of and reali		gets -£56k			(88) (19)
Inflation	Inflation					
TOTAL OTH	ER VARIATIONS IN RESOURCE					190 190
TOTAL OTH	LIV AUVINITIONS IN UFSOURCE					130

CHILDREN, FAMILIES & EDUCATION EDUCATION 0-25 SEND SERVICE SPECIAL EDUCATION GENERAL FUND

COST CENTRE: C1219Q

		ORIGINAL	Variations	in Level of	ORIGINAL	
FORECAST		BUDGET		in Level of ire on (A)	BUDGET	%
2019/20	DESCRIPTION	2019/20	Inflation	* Other	2020/21	CHANGE
00001-		(A)	(B)	(C)	(D)	(E)
£000's	Employees	£000's 486	£000's	£000's	£000's 494	<u>%</u> 2
	Premises related expenditure	(8)	-	(01)	(8)	-
580	Supplies and Services	100	-	(27)	73	(27)
-	Third Party Payments	57	=	-	57	-
	Transfer Payments Transport related expenditure	-	-	-	-	n/a
	Recharges from other services	379	-	-	379	n/a -
	TOTAL EXPENDITURE	1,014	69	(88)	995	(2)
	Government Grants	(295)	-	-	(295)	-
	Other Grants, reimbursements and contributions	(200)	-	-	(===)	n/a
	Customer and Client Receipts	-	-	-	-	n/a
	Interest Receivable	-	-	-	-	n/a
	Recharges to other services	- (005)	-	-	(22.7)	n/a
(519)	TOTAL INCOME	(295)	-	-	(295)	-
808	NET CONTROLLABLE COST	719	69	(88)	700	(3)
		1				
	Capital Charges Intangible Charges	-	-	-	-	n/a n/a
	REFCUS		-	-	-	n/a n/a
	Corporate support services bought in	-	-	-		n/a
	TOTAL UNCONTROLLABLE COST	-	1	-	-	n/a
		·				
808	NET COST OF SERVICE	719	69	(88)	700	(3)
-	Contributions to / (from) Earmarked Reserves	-	-	-	-	n/a
	Contributions to / (from) Capital Reserves:	-	-	-	-	n/a
-	Financing of Capital Expenditure	-	=	-	-	n/a
-	Provision for Repayment of External Loans	-	-	-	-	n/a
	Contribution to / (from) General Balances TOTAL APPROPRIATIONS	-	-	-	-	n/a
-	TOTAL APPROPRIATIONS	-	-	-	-	n/a
808	TOTAL NET EXPENDITURE	719	69	(88)	700	(3)
				<u> </u>		00001
	get - agreed pressures / service demands					£000's
Otrategie bud	get - agreed pressures / service demands					
						-
Strategic bud	get - agreed additional income / savings					
	plies and Services					(9)
Savings: Effe	ctive Corporate Centre					(10)
						(19)
Other resource	ce changes					(18)
Inflation						(69)
						/00
TOTAL OF:	ED WADIATIONS IN DESCRIPCE					(69)
IOTAL OTH	ER VARIATIONS IN RESOURCE					(88)

CHILDREN, FAMILIES & EDUCATION EDUCATION EARLY YEARS

COST CENTRE: C1280Q

		ORIGINAL			ORIGINAL	
FORECAST		BUDGET	•	ure on (A)	BUDGET	%
2019/20	DESCRIPTION	2019/20	Inflation	* Other	2020/21	CHANGE
		(A)	(B)	(C)	(D)	(E)
£000's		£000's	£000's	£000's	£000's	%
	Employees	342	7	(201)	148	(57
	Premises related expenditure Supplies and Services	-	-	_	942	n/a
925	Third Party Payments	812 741	-	_	812 741	-
	Transfer Payments	24,659	-	2,016	26,675	- 8
	Transport related expenditure	24,039	-	2,010	20,075	0
414	Recharges from other services	401	_	194	595	48
	TOTAL EXPENDITURE	1				
-,		26,956	7	2,009	28,972	7
	Government Grants	(26,938)	-	(2,016)	(28,954)	7
	Other Grants, reimbursements and contributions	-	-	-	-	n/a
	Customer and Client Receipts	-	-	-	-	n/a
	Interest Receivable	-	-	-	-	n/a
	Recharges to other services			-	-	n/a
(29,649)	TOTAL INCOME	(26,938)	-	(2,016)	(28,954)	7
18	NET CONTROLLABLE COST	18	7	(7)	18	_
.5			•	(• /		
-	Capital Charges	3	=	-	3	-
-	Intangible Charges	-	-	-	-	n/a
	REFCUS	-	-	-	-	n/a
-	Corporate support services bought in	-	=	-	-	n/a
-	TOTAL UNCONTROLLABLE COST	3	-	-	3	-
18	NET COST OF SERVICE	21	7	(7)	21	-
				I	'	
-	Contributions to / (from) Earmarked Reserves	-			-	n/a
-	Contributions to / (from) Capital Reserves:	-			-	n/a
-	Financing of Capital Expenditure Provision for Repayment of External Loans	-			-	n/a
	Contribution to / (from) General Balances] [n/a n/a
	TOTAL APPROPRIATIONS			_		n/a
	TOTAL ALTROPRIATIONS					11/0
18	TOTAL NET EXPENDITURE	21	7	(7)	21	-
* OTHER VA	RIATIONS IN LEVEL OF EXPENDITURE					£000's
	lget - agreed pressures / service demands					20003
Strategic bud	lget - agreed additional income / savings				}	-
Strategie but	agreed additional income / savings					
					l	
Other recour	ce changes					-
Other resourd		transfer to Hig	h Needs			
Budget re-ali	gnment to reflect Early Years Inclusion Keyworkers		h Needs			(194
Budget re-ali			h Needs			(<mark>194</mark> 194
Budget re-alignment	gnment to reflect Early Years Inclusion Keyworkers		h Needs			(<mark>194</mark> 194
Budget re-alignment	gnment to reflect Early Years Inclusion Keyworkers		h Needs			(<mark>194</mark> 194
Budget re-ali Recharge bu	gnment to reflect Early Years Inclusion Keyworkers		h Needs			(<mark>194</mark> 194
Budget re-alignment	gnment to reflect Early Years Inclusion Keyworkers		h Needs			(194) 194 (7)
Budget re-ali Recharge bu Inflation	gnment to reflect Early Years Inclusion Keyworkers		h Needs			(<mark>194</mark>) 194

CHILDREN, FAMILIES & EDUCATION EDUCATION PUPIL PREMIUM AND LAC

COST CENTRE: C1267Q

		ODICINAL	\/	ا احددا ا	ODIONIA	
FORECAST		ORIGINAL BUDGET		in Level of ure on (A)	ORIGINAL BUDGET	%
2019/20	DESCRIPTION	2019/20	Inflation	* Other	2020/21	CHANGE
		(A)	(B)	(C)	(D)	(E)
£000's		£000's	£000's	£000's	£000's	%
	Employees Premises related expenditure	663	13	433	1,109	67 n/a
	Supplies and Services	177	-	(165)	12	(93)
	Third Party Payments	-	-	- (100)		n/a
	Transfer Payments	-	-	583	583	n/a
	Transport related expenditure	2	-	3	5	150
	Recharges from other services	-	-	589	589	n/a
	TOTAL EXPENDITURE	842	13	1,443	2,298	173
` '	Government Grants Other Grants, reimbursements and contributions	(720)	-	(1,456)	(2,176)	202 n/a
\ ' ' /	Customer and Client Receipts	_	<u>-</u>	_	_	n/a
	Interest Receivable	-	_	-	-	n/a
-	Recharges to other services	-	-	-	-	n/a
(2,021)	TOTAL INCOME	(720)	-	(1,456)	(2,176)	202
400	NET CONTROL LARIE COOT	400	40	(40)	400	
123	NET CONTROLLABLE COST	122	13	(13)	122	-
-	Capital Charges	-	-	-	- 1	n/a
	Intangible Charges	-	-	-	-	n/a
	REFCUS	-	-	-	-	n/a
	Corporate support services bought in	-	-	-	-	n/a
_	TOTAL UNCONTROLLABLE COST	-	-	-	-	n/a
123	NET COST OF SERVICE	122	13	(13)	122	-
	Contributions to / (from) Earmarked Reserves	<u> </u>			l _	n/a
_	Contributions to / (from) Capital Reserves:	_			_	n/a
-	Financing of Capital Expenditure	-			-	n/a
-	Provision for Repayment of External Loans	-			-	n/a
-	Contribution to / (from) General Balances	-			-	n/a
-	TOTAL APPROPRIATIONS	-	-	-	-	n/a
123	TOTAL NET EXPENDITURE	122	13	(13)	122	_
* OTHER VA	RIATIONS IN LEVEL OF EXPENDITURE					£000's
	lget - agreed pressures / service demands					20003
						-
Strategic bud	lget - agreed additional income / savings					
0.11						-
Other resource	<u>ce changes</u> let for Pupil Premium team					104
	m budget to be allocated to schools					583
Fees paid to	Tutors and supply teachers from Pupil Premium					583
	nused Supplies & Services Budget					(165
	'irtual Schools transport budget 'irtual Schools recharge budget					3 6
	taffing budget to reflect current establishment £173k	k, Agency staff	£183k, trainin	g budget -£14	1k	342
Contribution 1	from the Schools Block (DSG) for looked after child		,	3 3		(150 (140
Grant for support salaries of Virtual Schools -£140k						
Pupil Premiui Inflation	m Grant					(1,166 <u>)</u> (13)
I I I I I I I I I I I I I I I I I I I						
						(13)
TOTAL OTH	ER VARIATIONS IN RESOURCE					(13)

CHILDREN, FAMILIES & EDUCATION EDUCATION MUSIC CENTRE

COST CENTRE: C1266Q

		Lonionia					
FORECAST		ORIGINAL BUDGET		in Level of ure on (A)	ORIGINAL BUDGET	%	
2019/20	DESCRIPTION	2019/20	Inflation	* Other	2020/21	CHANGE	
20.0,20		(A)	(B)	(C)	(D)	(E)	
£000's		£000's	£000's	£000's	£000's	%	
	Employees	1,117	22	(46)	1,093	(2)	
	Premises related expenditure Supplies and Services	42 54	-	36 251	78 305	86 465	
	Third Party Payments	54	-	251	305	403 n/a	
	Transfer Payments	-	_	-	_	n/a	
	Transport related expenditure	3	-	(2)	1	(67)	
3	Recharges from other services	3	-	27	30	900	
1,229	TOTAL EXPENDITURE	1,219	22	266	1,507	24	
-	Government Grants	-	-	(910)	(910)	n/a	
	Other Grants, reimbursements and contributions	(576)	(6)	528	(54)	(91)	
	Customer and Client Receipts Interest Receivable	(584)	-	94	(490)	(16) n/a	
	Recharges to other services		-	-		n/a	
	TOTAL INCOME	(1,160)	(6)	(288)	(1,454)	25	
(1,103)	TOTAL INCOME	(1,100)	(0)	(200)	(1,404)	20	
60	NET CONTROLLABLE COST	59	16	(22)	53	(10)	
	L	l l		, ,		, ,	
-	Capital Charges	-	-	-	-	n/a	
-	Intangible Charges	-	-	-	-	n/a	
	REFCUS Corporate support services bought in	-	-	-	-	n/a n/a	
	TOTAL UNCONTROLLABLE COST	_	-	-	-		
-	TOTAL UNCONTROLLABLE COST	-	-	-	-	n/a	
60	NET COST OF SERVICE	59	16	(22)	53	(10)	
00		00		(==)		(.0)	
-	Contributions to / (from) Earmarked Reserves	-			-	n/a	
-	Contributions to / (from) Capital Reserves:	-			-	n/a	
-	Financing of Capital Expenditure	-			-	n/a	
-	Provision for Repayment of External Loans Contribution to / (from) General Balances				-	n/a n/a	
	TOTAL APPROPRIATIONS	_		_	_	n/a	
	TO TALL AND THE STATE OF THE ST					11/4	
60	TOTAL NET EXPENDITURE	59	16	(22)	53	(10)	
	L	l l		, ,			
	RIATIONS IN LEVEL OF EXPENDITURE Iget - agreed pressures / service demands					£000's	
Strategic bud	iget - agreed pressures / service demands						
Stratogic buc	dant page additional income / sovings					-	
Strategic buc	lget - agreed additional income / savings						
Other resour	ce changes					_	
Re-alignmen	Re-alignment of Music Centre budgets - Employees						
	t of Music Centre budgets - Premises					36	
	t of Music Centre budgets - Professional services a	nd ICT				251	
	transport budget echarges from other services budget					(<mark>2</mark>) 27	
	overnments grants					(288)	
Inflation	-					(22)	
TOTAL OTH	ER VARIATIONS IN RESOURCE					(22)	
						. ,	

DIVISION SUMMARY

CHILDREN, FAMILIES & EDUCATION CHILDREN, FAMILIES & EDUCATION DIRECTORATE

SERVICE DESCRIPTION

This cost centre is used to charge all administration costs relating to the Directorate, including capital charges for the school budgets.

			Variations in Level of		ORIGINAL			
COST		BUDGET	Expenditu	Expenditure on (A)		Expenditure on (A)		%
CENTRE	SERVICE	2019/20	Inflation	Inflation Other		CHANGE		
		(A)	(B)	(C)	(D)	(E)		
		£000's	£000's	£000's	£000's	%		
C1245P	Children, Families & Education Directorate	9,152	6	(152)	9,006	(2)		
	TOTAL NET SPEND	9,152	6	(152)	9,006	(2)		

STAFF ESTABLISHMENT NUMBERS

	ORIGINAL	ORIGINAL	CHANGE
	BUDGET	BUDGET	IN
SERVICE	2019/20	2020/21	FTE
	FTE STAFF	FTE STAFF	FTE STAFF
Children, Families & Education Directorate	1.0	3.5	2.5
TOTAL FTE STAFF	1.0	3.5	2.5

CHILDREN, FAMILIES & EDUCATION CHILDREN, FAMILIES & EDUCATION DIRECTORATE CHILDREN, FAMILIES & EDUCATION DIRECTORATE

COST CENTRE: C1245P

		ORIGINAL	Variations	in Level of	ORIGINAL	
FORECAST		BUDGET		re on (A)	BUDGET	%
2019/20	DESCRIPTION	2019/20	Inflation	* Other	2020/21	CHANGE
00001-		(A)	(B) £000's	(C) £000's	(D)	(E)
£000's	Employees	£000's	6	746	£000's 970	% 345
	Premises related expenditure	1	-	-	1	-
	Supplies and Services	54	-	(6)	48	(11)
	Third Party Payments	319	-	(10)	309	(3)
	Transfer Payments Transport related expenditure	1	-	-	1	n/a
	Recharges from other services	7	-	-	7	-
	TOTAL EXPENDITURE	600	6	730	1,336	123
	Government Grants	_	-	_	-	n/a
-	Other Grants, reimbursements and contributions	-	-	-	-	n/a
-	Customer and Client Receipts	-	-	-	-	n/a
(4.470)	Interest Receivable	(502)	=	- E03	-	n/a
	Recharges to other services	(593)	-	593	-	(100)
(1,478)	TOTAL INCOME	(593)	-	593	-	(100)
7	NET CONTROLLABLE COST	7	6	1,323	1,336	18,986
9.145	Capital Charges	9,145		(1,545)	7,600	(17)
-	Intangible Charges	-	-	(.,5 15)	- ,555	n/a
-	REFCUS	-	-	-	-	n/a
_	Corporate support services bought in	-	-	70	70	n/a
9,145	TOTAL UNCONTROLLABLE COST	9,145	-	(1,475)	7,670	(16)
9,152	NET COST OF SERVICE	9,152	6	(152)	9,006	(2)
	Contributions to / (from) Earmarked Reserves					n/a
_	Contributions to / (from) Earmarked Reserves Contributions to / (from) Capital Reserves:	-	-	-	-	n/a n/a
	Financing of Capital Expenditure	-			-	n/a
	Provision for Repayment of External Loans	-			-	n/a
	Contribution to / (from) General Balances	-			-	n/a
-	TOTAL APPROPRIATIONS	-	-	-	-	n/a
9,152	TOTAL NET EXPENDITURE	9,152	6	(152)	9,006	(2)
* OTUED \/A	DIATIONS IN LEVEL OF EXPENDITURE					00001-
	RIATIONS IN LEVEL OF EXPENDITURE Iget - agreed pressures / service demands					£000's
Ctrategio bac	iget agreed pressures / service demands					
Strategic bud	lget - agreed additional income / savings					-
	ective Corporate Centre					(6)
Savings: Sup	pplies and Services					(6)
	nd Children's Social Care vacancy rate reduction					(586)
	pport decentralisation					(360)
Release of II	mprovement resources					(333)
						(1,291)
Other resource	<u>ce changes</u> ssociated costs to deal with service improvements					1,912
	.5 FTE Executive Support Officer posts from Busine	ess Support (R	ED 1.3)			115
	corporate charges and internal recharges	11 (-,			(882)
Inflation						(6)
TOTAL OTHER VARIATIONS IN RESOURCE						
TOTAL OTH	LIX VARIATIONS IN RESOURCE					(152)

CHILDREN, FAMILIES & EDUCATION DEDICATED SCHOOLS GRANT

SERVICE DESCRIPTION

- 1) The main funding for schools is the Dedicated Schools Grant (DSG) from the Department for Education (DfE) via the Education and Skills Funding Agency (ESFA). This funding is broken down into 4 main blocks:
- i) Early Years block this includes funding for 2, 3 and 4 year olds in nursery schools, nursery classes and private, voluntary and independent schools (PVIs) and childminders. It also includes funding for some early years central services
- ii) Schools block this includes funding for primary and secondary schools/academies and Growth Funding for items such as expansions and bulge classes. Note most funding for academies is passed directly to the academies by the Education and Skills Funding Agency (ESFA).
- iii) High Needs block this includes the funding for the education of all Croydon resonsible children and young adults with high needs from birth until age 25. Other funding streams from the ESFA include:
 - Pupil Premium funding for 5 to 16 year olds in mainstream schools
 - post 16 pupils bursary funding
- iv) Central Schools Services Block this funds education services carried out by the LA and covers historic commitments such as admissions and schools forum.
- 2) Education establishments are broken down into the following categories and numbers:
- i) PVIs currently 227 (note settings close and open throughout the year)
- ii) Child minders currently 131 (note child minders join and leave throughout the year)
- iii) Nursery and early years centres 5
- iv) Primary Schools 87 (33 Maintained, 52 Academies and 2 free schools)
- v) Secondary Schools 23 (6 Maintained and 17 Academies)
- vi) Special Schools 5 schools (1 setting is included within PRU's)
- Vii) Pupil Referral Units (PRUs) 2 PRUs (Previously 4 Amalgamated into 1 and counted in 1 within special schools)

Viii) All Through Schools – 1 (1 Academy)

Note numbers above are projected as at December 2019 and are subject to change due to academy conversions.

- 3) All schools and PRUs have fully delegated staffing powers. Some staff who work in schools are purchased through service agreements. Some schools are now providing provision outside of the school day either directly or through the services of another organisation
- 4) DSG that is retained to fund LA provided services is shown on the relevant division's page of the budget book.

MOVEMENT IN NET EXPENDITURE

		ORIGINAL	Variations	in Level of	ORIGINAL	
COST		BUDGET	Expenditu	Expenditure on (A)		%
CENTRE	SERVICE	2019/20	Inflation	Other	2020/21	CHANGE
		(A)	(B)	(C)	(D)	(E)
		£000's	£000's	£000's	£000's	%
C1215P	Dedicated Schools Grant - Primary and Secondary	80,128	-	4,353	84,481	5
C1215P	Dedicated Schools Grant - Growth	3,499	-	(1,764)	1,735	(50)
C1215P	Dedicated Schools Grant - Central Schools Services Block	6,117	-	(286)	5,831	(5)
C1220Q	Dedicated Schools Grant - High Needs	58,959	-	2,547	61,506	4
C1280Q	Dedicated Schools Grant - Early Years	26,691	-	2,016	28,707	8
C1200N	Dedicated Schools Grant after ESFA recoupment & deduction	(175,394)	-	(6,866)	(182,260)	4
			-			
	TOTAL NET SPEND	-	-	-	-	n/a

STAFF ESTABLISHMENT NUMBERS

OTAL ESTABLISHMENT NOMBERG			
	ORIGINAL	ORIGINAL	CHANGE
SERVICE	BUDGET	BUDGET	IN
	2019/20	2020/21	FTE
	FTE STAFF	FTE STAFF	FTE STAFF
The budgets are delegated information on staffing levels are held at school level	N/A	N/A	N/A
TOTAL FTE STAFF	-	-	-

CHILDREN, FAMILIES & EDUCATION SCHOOLS BUDGET DEDICATED SCHOOLS BUDGET

COST CENTRE: C1215P

		ORIGINAL	Variations in Level of		ORIGINAL	
FORECAST		BUDGET	Expenditu	ıre on (A)	BUDGET	%
2019/20	DESCRIPTION	2019/20	Inflation	* Other	2020/21	CHANGE
		(A)	(B)	(C)	(D)	(E)
£000's		£000's	£000's	£000's	£000's	%
-	Schools					
-						
61,165	Primary	61,165	-	3,323	64,488	5
18,963	Secondary	18,963	-	1,030	19,993	5
3,499	Central	3,499	-	(1,764)	1,735	(50)
6,117	Central Schools Services Block	6,117	-	(286)	5,831	`(5)
-				,	-	` '
89,744	TOTAL EXPENDITURE	89,744	-	2,303	92,047	3
-						
(80,128)	Dedicated Schools Grant - Primary and Secondary	(80,128)	-	(4,353)	(84,481)	5
(3,499)	Dedicated Schools Grant - Growth	(3,499)	-	1,764	(1,735)	(50)
(6,117)	Dedicated Schools Grant - Central Schools Services Bloo	(6,117)	-	286	(5,831)	(5)
-			-	-	-	n/a
-			ı	-	-	
(89,744)	TOTAL INCOME	(89,744)	-	(2,303)	(92,047)	3
					-	
-	NET EXPENDITURE	-	-	-	-	n/a

CHILDREN, FAMILIES & EDUCATION SCHOOLS BUDGET DSG - SCHOOLS

COST CENTRE: C1215P

	T	ORIGINAL	Variations	in Level of	ORIGINAL			
FORECAST		BUDGET		re on (A)	BUDGET	%		
2019/20	DESCRIPTION	2019/20	Inflation	* Other	2020/21	CHANGE		
2222		(A)	(B)	(C)	(D)	(E)		
£000's	Employees	£000's	£000's	£000's	£000's	% n/a		
	Premises related expenditure	_	-	-	-	n/a		
	Supplies and Services	-	=	-	-	n/a		
-	Third Party Payments	-	-	-	-	n/a		
	Transfer Payments	89,744	-	(3,528)	86,216	(4)		
	Transport related expenditure Recharges from other services	_	-	-		n/a n/a		
	TOTAL EXPENDITURE	89,744	_	(3,528)	86,216	(4)		
	Government Grants	(89,744)		3,528	(86,216)	(4)		
(09,744)	Other Grants, reimbursements and contributions	(09,744)	_	5,526	(00,210)	n/a		
_	Customer and Client Receipts	-	=	-	-	n/a		
	Interest Receivable	-	-	-	-	n/a		
	Recharges to other services	-	-	-	-	n/a		
(89,744)	TOTAL INCOME	(89,744)	-	3,528	(86,216)	(4)		
-	NET CONTROLLABLE COST	-	-	-	-	n/a		
	Conital Charges							
	Capital Charges Intangible Charges	-	-	- -	-	n/a n/a		
	REFCUS	_	-	-	_	n/a		
	Corporate support services bought in	-	-	-	-	n/a		
-	TOTAL UNCONTROLLABLE COST	-	-	1	-	n/a		
-	NET COST OF SERVICE	-	-	-	-	n/a		
	Contributions to / (from) Earmarked Reserves	- 1	_	-	-	n/a		
	Contributions to / (from) Capital Reserves:	-	-	-	-	n/a		
	Financing of Capital Expenditure	-	=	=	-	n/a		
	Provision for Repayment of External Loans Contribution to / (from) General Balances	-	-	-	-	n/a n/a		
_	TOTAL APPROPRIATIONS	-	-	-	_	n/a		
						-		
-	TOTAL NET EXPENDITURE	-	-	-	-	n/a		
	RIATIONS IN LEVEL OF EXPENDITURE					£000's		
Strategic bud	lget - agreed pressures / service demands							
						-		
Strategic bud	lget - agreed additional income / savings							
						=		
Other resour	ce changes							
						-		
TOTAL OTH	ER VARIATIONS IN RESOURCE					-		
	OTAL OTHER VARIATIONS IN RESOURCE							

CHILDREN, FAMILIES & EDUCATION EDUCATION 0-25 SEND SERVICE DSG BLOCK

COST CENTRE: C1220Q

		LODICINIAL	\/a=:-+:	in lavel -f	ODICINAL		
FORECAST		ORIGINAL BUDGET		in Level of ure on (A)	ORIGINAL BUDGET	%	
2019/20	DESCRIPTION	2019/20	Inflation	* Other	2020/21	CHANGE	
		(A)	(B)	(C)	(D)	(E)	
£000's		£000's	£000's	£000's	£000's	%	
	Employees	2,996		607	3,603	20	
21 077	Premises related expenditure Supplies and Services	1 438	-	- 60	1 498	- 14	
	Third Party Payments	14,155	_	(1,812)		(13)	
29,939	Transfer Payments	29,925	_	8,932	38,857	30	
	Transport related expenditure	12	-	7	19	58	
1,618	Recharges from other services	1,346	-	(21)	1,325	(2)	
57,562	TOTAL EXPENDITURE	48,873	-	7,773	56,646	16	
(51,325)	Government Grants	(48,109)	-	(7,580)	(55,689)	16	
(509)	Other Grants, reimbursements and contributions	(387)	-	· - ′	(387)	-	
	Customer and Client Receipts	-	-	-	-	n/a	
	Interest Receivable	- (077)	-	- (400)	(570)	n/a	
	Recharges to other services	(377)	-	(193)	(570)	51	
(52,211)	TOTAL INCOME	(48,873)	-	(7,773)	(56,646)	16	
5,351	NET CONTROLLABLE COST	_		_		n/a	
0,001	NET CONTROLLABLE COOT					11/4	
	Capital Charges	-	-	-	-	n/a	
	Intangible Charges	-	-	-	-	n/a	
	REFCUS	-	-	-	-	n/a	
	Corporate support services bought in	-	-	-	-	n/a	
-	TOTAL UNCONTROLLABLE COST	-	-	-	-	n/a	
5.054	NET COOT OF SERVICE						
5,351	NET COST OF SERVICE	-	-	-	-	n/a	
_	Contributions to / (from) Earmarked Reserves	I	_	_	-	n/a	
	Contributions to / (from) Capital Reserves:	-	_	-	-	n/a	
-	Financing of Capital Expenditure	-	-	-	-	n/a	
-	Provision for Repayment of External Loans	-	-	-	-	n/a	
-	Contribution to / (from) General Balances	-	-	-	-	n/a	
-	TOTAL APPROPRIATIONS		-	-	-	n/a	
5,351	TOTAL NET EXPENDITURE	_	_	_	_	n/a	
-,							
	RIATIONS IN LEVEL OF EXPENDITURE					£000's	
Strategic bud	get - agreed pressures / service demands						
Ctrotomi- I I	got agreed additional income /					-	
Suategic bud	get - agreed additional income / savings						
045							
Other resource	<u>ce changes</u>					-	
						-	
TOTAL 07:::	ED VARIATIONO IN DECOURSE						
TOTAL OTH	TOTAL OTHER VARIATIONS IN RESOURCE						

Health, Wellbeing & Adults

CONTENTS

	Page
DEPARTMENT OVERVIEW	HWS1
DEPARTMENT SUMMARY	HWS2
DEPARTMENT SUBJECTIVE SUMMARY	HWS3
DIVISION AND SERVICE REVENUE BUDGETS	
ADULT SOCIAL CARE AND ALL-AGE DISABILITY Adult Social Care And All-Age Disability Summary Adult Social Care And All-Age Disability Directorate Adult Safeguarding And Quality Assurance Disability Commissioning And Brokerage 25-65 Disability Transformation And Clienting Adult Mental Health Social Care Day Services OBC Commissioning OBC Provider Serivces - Social Care	HW 1.1 HW 1.2 HW 1.3 HW 1.4 HW 1.5 HW 1.6 HW 1.7 HW 1.8 HW 1.9 HW 1.10
PUBLIC HEALTH Public Health Summary Public Health Management Public Health Contracts And Funding	HW 2.1 HW 2.2 HW 2.3 HW 2.4
GATEWAY SERVICES Gateway Services Sumarry Enablement And Welfare Bereavement And Registrars Gateway And Welfare Services Directorate Gateway Service Improvement Summary Resident Access	HW 3.1 HW 3.2 HW 3.3 HW 3.4 HW 3.5 HW 3.6 HW 3.7
HOUSING ASSESSMENT & SOLUTIONS Housing Assessment & Solutions Summary Emergency Accommodation Housing Renewal Service Development Housing Needs Directorate Temporary Accommodation And Housing Solutions Garage Commercial And Miscellaneous Properties Income	HW 4.1 HW 4.2 HW 4.3 HW 4.4 HW 4.5 HW 4.6 HW 4.7 HW 4.8

KEY SERVICE TARGETS / PRIORITIES FOR 2020/21

The Health Wellbeing and Adults Department comprises of Gateway, Housing, Adult Social Care, Public Health and Integration and Innovation Divisions. Our primary focus is to support our residents to live healthy and fulfilling lives. We do this through a range of preventative measures to reduce poverty, inequality, social isolation and increase the resilience of individuals and communities. We work in collaboration with a range of statutory and non-statutory partners. A core part of our work is to keep residents safe and protect vulnerable adults from all forms of abuse. Our aim is to ensure people's finances are maximised and their housing, care and support needs are met with our support where this is needed. We will continue to innovate and integrate services where this makes sense for residents and continue our long term ambition to reduce inequalities across the Borough. Our biggest asset is our committed workforce and we will continue to invest in them to deliver high quality services

FINANCIAL PERFORMANCE

COST CENTRE: C1400N

DESCRIPTION	ACTUAL	ORIGINAL	FORECAST	BUDGET	%
	2018/19	2019/20	2019/20	2020/21	CHANGE
	£000	£000	£000	£000	%
Employees	39,464	37,388	37,390	39,027	4
Premises related expenditure	37,055	23,255	22,014	30,912	33
Supplies and Services	5,669	4,465	6,728	3,903	(13)
Third Party Payments	118,435	108,262	119,537	112,543	4
Transfer Payments	19,227	15,718	21,872	16,133	3
Transport related expenditure	13,900	125	90	126	1
Capital Charges	2,799	379	379	308	(19)
Intangible Charges	-	-		17	n/a
REFCUS	-	2,900	2,900	2,900	-
Corporate support services bought in	23,144	14,298	14,298	11,136	(22)
Recharges from other services	163	19,359	20,136	17,448	(10)
TOTAL EXPENDITURE	259,856	226,149	245,343	234,453	(4)
Government Grants	(31,135)	(26,922)	(28,491)	(27,466)	2
Other Grants, reimbursements and contributions	(14,643)	(16,077)	(19,623)	(21,853)	36
Customer and Client Receipts	(46,858)	(46,417)	(49,807)	(46,246)	(0)
Interest Receivable	-	-			n/a
Recharges to other services	(28,670)	(5,462)	(6,021)	(6,356)	16
TOTAL INCOME	(121,306)	(94,878)	(103,941)	(101,921)	(2)
NET EXPENDITURE	138,550	131,271	141,401	132,532	(6)
					,
Contributions to / (from) Reserves	-	-	-	-	n/a
CURRENT BUDGET	136,843		130,962		
TOTAL VARIANCE FROM BUDGET- Over/(Under)	1,707		10,439		

TOP FINANCIAL RISKS 2020/21

Market sustainability

- · Increased costs to prevent provider failure
- · Increased costs for re-provision of services following provider withdrawal from the market or provider failure
- current and future provision of long-term supported housing and for short-term provision for people with support needs

Demand

- Demand led pressures increases the financial commitment significantly
- Increase in demand for services by people previously funded by the NHS for Continuing Health Care or Transforming Care
- Increase of people funding their own care depleting resources and coming under national thresholds

Non-achievement of adult social care transformation and efficiencies due to complex interdependencies

DEPARTMENT SUMMARY

CABINET MEMBER

Cllr Jane Avis	Cabinet Member for Families, Health & Social Care
Cllr Alison Butler	Cabinet Member for Homes and Gateway Services
Cllr Hamida Ali	Cabinet Member for Safer Croydon & Communities
Cllr Oliver Lewis	Cabinet Member for Culture, Leisure & Sport

DEPARTMENT MANAGEMENT TEAM

NAME	TITLE	TEL. EX.			
Guy Van Dichele	Executive Director Health, Wellbeing & Adults Department	50193			
Annette McPartland	Director - Adult Social Care and All-Age Disability	13344			
Rachel Soni	Director - Integration and Innovation	61640			
Rachel Flowers	Director - Public Health	65596			
Julia Pitt	Director of Gateway Services	62173			
Yvonne Murray	Director of Housing Assessments & Solutions	61576			

COST	
CENTRE	DIVISION
C1410P	Adult Social Care And All-Age Disability
C1662P	Public Health
C1250P	Gateway Services
C1420P	Housing Assessment & Solutions

MOVEMENT IN SERVICE NET EXPENDITURE

		ORIGINAL	Variations in Level of		ORIGINAL	
FORECAST		BUDGET	Expenditu	ure on (A)	BUDGET	%
2019/20	DIVISION	2019/20	Inflation	Other	2020/21	CHANGE
		(A)	(B)	(C)	(D)	(E)
£000's		£000's	£000's	£000's	£000's	%
104,259	Adult Social Care And All-Age Disability	96,169	285	369	96,823	1
-	Public Health	-	-	-	-	n/a
28,479	Gateway Services	26,919	260	574	27,753	3
8,663	Housing Assessment & Solutions	8,183	318	(552)	7,949	(3)
-	Gateway, Strategy & Engaement Directorat	-	-	-	-	n/a
141,401	TOTAL NET SPEND	131,271	863	391	132,525	1

STAFF ESTABLISHMENT NUMBERS

	ORIGINAL	ORIGINAL	CHANGE
DIVISION	BUDGET	BUDGET	IN
	2019/20	2020/21	FTE
	FTE STAFF	FTE STAFF	FTE STAFF
Adult Social Care and All-Age Disability (AAD)	546.8	539.7	(7.1)
Public Health	20.9	20.9	-
Gateway Services	253.6	242.2	(11.4)
Housing Assessment & Solutions	89.5	80.9	(8.6)
TOTAL FTE STAFF	910.8	883.7	(27.1)

STAFF ESTABLISHMENT NUMBERS - REASONS FOR VARIATIONS

2 FTE from Resources - Executive Assistants 6 FTE Transfer to Older People from Safeguarding

-15 FTE From Safeguarding to Older People and creation of Front Door in Gateway

		ORIGINAL	Variations	in Level of	ORIGINAL	
FORECAST		BUDGET	Expenditu	ıre on (A)	BUDGET	%
2019/20	DESCRIPTION	2019/20	Inflation	* Other	2020/21	CHANGE
		(A)	(B)	(C)	(D)	(E)
£000's		£000's	£000's	£000's	£000's	%
37,390	Employees	37,388	729	910	39,027	4
	Premises related expenditure	23,255	245	7,412	30,912	33
6,728	Supplies and Services	4,465	-	(562)	3,903	(13)
119,537	Third Party Payments	108,262	47	4,234	112,543	4
	Transfer Payments	15,718	-	415	16,133	3
	Transport related expenditure	125	-	1	126	1
20,136	Recharges from other services	19,359	-	(1,911)	17,448	(10)
227,766	TOTAL EXPENDITURE	208,572	1,021	10,499	220,092	6
(28,491)	Government Grants	(26,922)	-	(544)	(27,466)	2
(19,623)	Other Grants, reimbursements and contributions	(16,077)	-	(5,776)	(21,853)	36
(49,807)	Customer and Client Receipts	(46,417)	(158)	329	(46,246)	(0)
- '	Interest Receivable	- 1	` - '	-	- 1	n/a
(6,021)	Recharges to other services	(5,462)	-	(894)	(6,356)	16
(103,941)	TOTAL INCOME	(94,878)	(158)	(6,885)	(101,921)	7
	I					
123,824	NET CONTROLLABLE COST	113,694	863	3,614	118,171	4
270	Capital Charges	379		(71)	308	(10)
3/9	Intangible Charges	3/9	-	(7 1) 17	17	(19)
2,900	REFCUS	2,900	-	17	2,900	n/a
	Corporate support services bought in	14,298	-	(3,162)	11,136	(22)
	TOTAL UNCONTROLLABLE COST	17,577		(3,216)	14,361	(18)
17,011	TOTAL GROOM ROLLABLE GOOT	17,077		(0,210)	14,501	(10)
141,401	NET COST OF SERVICE	131,271	863	398	132,532	1
	0					1-
-	Contributions to / (from) Earmarked Reserves	-	-	-	-	n/a
-	Contributions to / (from) Capital Reserves:	-	-	-	-	n/a
-	Financing of Capital Expenditure	-	-	-	-	n/a
-	Provision for Repayment of External Loans	-	-	-	-	n/a
-	Contribution to / (from) General Balances	-	-	-	-	n/a
-	TOTAL APPROPRIATIONS	-	-		-	n/a
141,401	TOTAL NET EXPENDITURE	131,271	863	398	132,532	1
* OTUED \/A	ADIATIONS IN LEVEL OF EXPENDITURE					£000's
	ARIATIONS IN LEVEL OF EXPENDITURE dget - agreed pressures / service demands					18,745
Silvingia Budgot agreed pressures / service demands						
Strategic budget - agreed additional income / savings						(14,253)
Other resource changes						
Other resour	oe oranges					(4,094)
TOTAL OTH	ER VARIATIONS IN RESOURCE					398

HEALTH, WELLBEING & ADULTS ADULT SOCIAL CARE AND ALL-AGE DISABILITY

SERVICE DESCRIPTION

The Adult Social Care and All Age Disability Division undertakes the Councils statutory social services functions. It provides for the requirements under The Care Act 2014 and other legislation such as the Mental Health Act. Providing both universal services such as information, advice, advocacy and assessment as well as more specialist personalised services in accordance with individuals assessed needs and improved outcomes for both individuals and the wider community within its allocated resources. The Council coordinates the safeguarding of vulnerable adults alongside the Police and NHS. Care and support will be provided either directly from Council Services or through Council commissioned services with other independent and voluntary sector agencies. The Division also works closely with other parts of the Council such as Children's, Housing, Gateway and Public Health as well as partners such as the NHS to deliver integrated care and support where possible. A major element of health and social care integration is the evolution One Croydon to an all age population model.

Our priority is to support residents and their families with care and support needs. We will focus on prevention and early intervention, maximise the life chances and outcomes for residents, based on a "whole family approach" to services; through better coordination and integration of services.

MOVEMENT IN NET EXPENDITURE

		ORIGINAL	Variations	in Level of	ORIGINAL	
COST		BUDGET	Expenditu	Expenditure on (A)		%
CENTRE	SERVICE	2019/20	Inflation	Other	2020/21	CHANGE
		(A)	(B)	(C)	(D)	(E)
		£000's	£000's	£000's	£000's	%
C1410Q	Adult Social Care And All-Age Disability Directorate	10,153	11	(899)	9,265	(9)
C1412Q	Adult Safeguarding And Quality Assurance	3,637	36	(794)	2,879	(21)
C1415Q	Disability Commissioning And Brokerage	439	5	(5)	439	-
C1416Q	25-65 Disability	40,784	33	(984)	39,833	(2)
C1420Q	Transformation And Clienting	731	1	924	1,656	127
C1430Q	Adult Mental Health Social Care	7,712	57	1,151	8,920	16
C1431Q	Day Services	1,797	60	479	2,336	30
C1432Q	OBC Commissioning	8,399	(28)	755	9,126	9
C1433Q	OBC Provider Serivces - Social Care	22,517	110	(258)	22,369	(1)
	TOTAL NET SPEND	96,169	285	369	96,823	148

STAFF ESTABLISHMENT NUMBERS

	ORIGINAL	ORIGINAL	CHANGE
	BUDGET	BUDGET	IN
SERVICE	2019/20	2020/21	FTE
	FTE STAFF	FTE STAFF	FTE STAFF
Adult Social Care And All-Age Disability Directorate	9.0	11.0	2.0
Adult Safeguarding And Quality Assurance	54.0	39.0	(15.0)
Disability Commissioning And Brokerage	8.8	8.8	(0.0)
25-65 Disability	74.4	74.4	-
Transformation And Clienting	12.6	12.6	(0.0)
Adult Mental Health Social Care	64.5	64.5	-
Day Services	81.7	81.7	-
OBC Commissioning	34.0	34.0	-
OBC Provider Serivces - Social Care	207.7	213.7	6.0
TOTAL FTE STAFF	546.8	539.7	(7.1)

HEALTH, WELLBEING & ADULTS ADULT SOCIAL CARE AND ALL-AGE DISABILITY

COST CENTRE: C1410P

FORECAST		ORIGINAL BUDGET	Variations Expenditu		ORIGINAL BUDGET	%
2019/20	DESCRIPTION	2019/20	Inflation	* Other	2020/21	CHANGE
2010/20	BEGGIAII FIGH	(A)	(B)	(C)	(D)	(E)
£000's		£000's	£000's	£000's	£000's	%
21,006	Employees	21,699	426	513	22,638	4
	Premises related expenditure	(70)	-	(10)		14
4,886	Supplies and Services	2,939	-	(1,570)	1,369	(53)
	Third Party Payments	71,981	-	10,554	82,535	15
	Transfer Payments	15,647	-	415	16,062	3
	Transport related expenditure	67	-	-	67	-
	Recharges from other services	7,871	-	493	8,364	6
138,125	TOTAL EXPENDITURE	120,134	426	10,395	130,955	9
	Government Grants	(1,044)	-	-	(1,044)	-
	Other Grants, reimbursements and contributions	(15,455)	-	(6,000)		39
(19,902)	Customer and Client Receipts	(14,246)	(141)	(2,097)	(16,484)	16
	Interest Receivable	-	-	-	-	n/a
(3,961)	Recharges to other services	(3,377)	-	-	(3,377)	-
(44,023)	TOTAL INCOME	(34,122)	(141)	(8,097)	(42,360)	24
94,102	NET CONTROLLABLE COST	86,012	285	2,298	88,595	3
	T					
	Capital Charges	110	-	(3)	107	(3)
-	Intangible Charges	-	-	-	-	n/a
-	REFCUS	-	-	- (4.000)	-	n/a
	Corporate support services bought in	10,047	-	(1,926)	1	(19)
10,157	TOTAL UNCONTROLLABLE COST	10,157	-	(1,929)	8,228	(19)
104,259	NET COST OF SERVICE	96,169	285	369	96,823	1
	Contributions to / (from) Earmarked Reserves		_ [1	n/a
_	Contributions to / (from) Capital Reserves:	-	-	-	-	n/a
_	Financing of Capital Expenditure			_	_	n/a
_	Provision for Repayment of External Loans		_	_	_	n/a
_	Contribution to / (from) General Balances	_	_	_	_	n/a
-	TOTAL APPROPRIATIONS	-	-	-	-	n/a
104 250	TOTAL NET EXPENDITURE	96,169	285	369	96,823	1
104,239	TOTAL NET EXPENDITURE	90,109	203	309	90,023	'
* OTHER VA	RIATIONS IN LEVEL OF EXPENDITURE					£000's
Strategic bud	dget - agreed pressures / service demands					17,420
Strategic bug	dget - agreed additional income / savings					(7,266)
Chatogio but	ages agreed additional moonto / savings					(1,200)
Other resour	ce changes					(11,164)
TOTAL OTH	ER VARIATIONS IN RESOURCE					(1,010)

HEALTH, WELLBEING & ADULTS ADULT SOCIAL CARE AND ALL-AGE DISABILITY ADULT SOCIAL CARE AND ALL-AGE DISABILITY DIRECTORATE

COST CENTRE: C1410Q

FORECAST 2019/20	DESCRIPTION	ORIGINAL BUDGET 2019/20 (A)		in Level of ure on (A) * Other (C)	ORIGINAL BUDGET 2020/21 (D)	% CHANGE (E)		
£000's 689	Employees	£000's	£000's	£000's	£000's 633	% 17		
	Premises related expenditure	-	-	-	-	n/a		
	Supplies and Services Third Party Payments	(648) 672	-	(1, <mark>321</mark>) 2,265	(1,969) 2,937	204 337		
-	Transfer Payments Transport related expenditure	-	-	-	-	n/a n/a		
	Recharges from other services	73	-	-	73	-		
	TOTAL EXPENDITURE Government Grants	636	11	1,027	1,674	163 n/a		
(613)	Other Grants, reimbursements and contributions	(150)			(150)	-		
	Customer and Client Receipts Interest Receivable	-			-	n/a n/a		
· · · · · ·	Recharges to other services	(380)		-	(380)	-		
(993)	TOTAL INCOME	(530)	-	-	(530)	-		
477	NET CONTROLLABLE COST	106	11	1,027	1,144	979		
_	Capital Charges	_			_	n/a		
	Intangible Charges	-			-	n/a		
10,047	REFCUS Corporate support services bought in	10,047		(1,926)	- 8,121	n/a (19		
	TOTAL UNCONTROLLABLE COST	10,047	-	(1,926)	8,121	(19		
10,524	NET COST OF SERVICE	10,153	11	(899)	9,265	(0		
10,524		10,100	11	(699)	3,203	(9)		
-	Contributions to / (from) Earmarked Reserves Contributions to / (from) Capital Reserves:	-			-	n/a n/a		
-	Financing of Capital Expenditure	-			-	n/a		
-	Provision for Repayment of External Loans Contribution to / (from) General Balances	-			-	n/a n/a		
-	TOTAL APPROPRIATIONS	-	-	-	-	n/a		
10,524	TOTAL NET EXPENDITURE	10,153	11	(899)	9,265	(9		
* OTHER VA	ARIATIONS IN LEVEL OF EXPENDITURE	l u		<u>I</u>		£000's		
Strategic bud	dget - agreed pressures / service demands							
	Care Population Growth rowth based on current run rate					200 2,000		
						·		
Strategic bud	dget - agreed additional income / savings					2,200		
.,								
0.11						-		
Other resour Transfer of p	<u>ce changes</u> rior year savings from Gateway ref HW3.3					(1,200		
	Redistribution of Public Health funding Realignment of Budgets							
Reduction in corporate charges								
Virements: Devolved executive assistants (2 FTE) from Resources Virements: Growth transfer to CWD and Calleydown								
Virements: Realignment of Budget for growth in care and new charging policy HW1.8 Virements:Realignment of funding to Cherry Orchard Day Centre HW1.9								
Virements: Transfer of Savings relating to implementation of new charging policy HW1.11 & HW1.6								
Virements: Realignment of buget saving for new charging policy HW1.10 Virements: Funding for Projects from HW1.7								
Virements: Reallocation of 201920 Staff Savings ref HW1.7 and HW1.11								
Colon, Inficial		4 1 1 V V 1 . 1 1				(900		
Salary Inflation		211001.11				(900 (11 (3,099		
						(11		

HEALTH, WELLBEING & ADULTS ADULT SOCIAL CARE AND ALL-AGE DISABILITY ADULT SAFEGUARDING AND QUALITY ASSURANCE

COST CENTRE: C1412Q

	T	LODICINIAL	\/a=!!	اعتدا عدد	ODICINAL	
FORECAST		ORIGINAL BUDGET		in Level of ure on (A)	ORIGINAL BUDGET	%
2019/20	DESCRIPTION	2019/20	Inflation	* Other	2020/21	CHANGE
		(A)	(B)	(C)	(D)	(E)
£000's	Employees	£000's 2,560	£000's	£000's (794)	£000's 1,802	% (30)
	Premises related expenditure	2,300	30	(194)	1,002	(30)
498	Supplies and Services	1,105			1,105	-
	Third Party Payments	-			-	n/a
	Transfer Payments Transport related expenditure	3			3	n/a -
	Recharges from other services	58			58	-
2,230	TOTAL EXPENDITURE	3,727	36	(794)	2,969	(20)
-	Government Grants	-			-	n/a
	Other Grants, reimbursements and contributions	(90)			(90)	-
	Customer and Client Receipts	-			-	n/a
	Interest Receivable Recharges to other services	-			-	n/a n/a
	TOTAL INCOME	(90)	-	-	(90)	-
(00)	TOTAL INCOME	(00)			(00)	
2,162	NET CONTROLLABLE COST	3,637	36	(794)	2,879	(21)
	Capital Charges	-			-	n/a
	Intangible Charges REFCUS				_	n/a n/a
	Corporate support services bought in	_			_	n/a
-	TOTAL UNCONTROLLABLE COST	-	-	-	-	n/a
	<u> </u>				!	
2,162	NET COST OF SERVICE	3,637	36	(794)	2,879	(21)
	Contributions to / (frame) Formanded Bosonics					7/2
-	Contributions to / (from) Earmarked Reserves Contributions to / (from) Capital Reserves:				_	n/a n/a
_	Financing of Capital Expenditure	-			_	n/a
-	Provision for Repayment of External Loans	-			-	n/a
-	Contribution to / (from) General Balances	-			-	n/a
-	TOTAL APPROPRIATIONS	-	-	-	-	n/a
2,162	TOTAL NET EXPENDITURE	3,637	36	(794)	2,879	(21)
* OTHER VA	RIATIONS IN LEVEL OF EXPENDITURE					£000's
	lget - agreed pressures / service demands					
						'n
Strategic bud	lget - agreed additional income / savings					
						-
Other resour	ce changes					
	stablishment of Adult Social Care Front door HW 3.	7				(723)
Virement :es	tablishment of Localities HW 1.11					(35)
Jaiai y IIIIIalli	ווכ					(36)
						(794)
						, , ,
TOTAL OTH	ER VARIATIONS IN RESOURCE					(794)

HEALTH, WELLBEING & ADULTS ADULT SOCIAL CARE AND ALL-AGE DISABILITY DISABILITY COMMISSIONING AND BROKERAGE

COST CENTRE: C1415Q

		ORIGINAL		in Level of	ORIGINAL	24
FORECAST		BUDGET		ure on (A)	BUDGET	%
2019/20	DESCRIPTION	2019/20	Inflation	* Other	2020/21	CHANGE
00001		(A)	(B)	(C)	(D)	(E)
£000's		£000's	£000's	£000's	£000's	%
	Employees	271	5	(5)	271	-,
	Premises related expenditure	-			-	n/a
	Supplies and Services	22			22	-
	Third Party Payments	146			146	-,
	Transfer Payments	-			-	n/a
	Transport related expenditure	-			-	n/a
	Recharges from other services	-			-	n/a
439	TOTAL EXPENDITURE	439	5	(5)	439	-
_	Government Grants	_			-	n/a
_	Other Grants, reimbursements and contributions	_			_	n/a
	Customer and Client Receipts	_			_	n/a
	Interest Receivable	_			_	n/a
-	Recharges to other services	_ [_	n/a
		-				
-	TOTAL INCOME	-	-	-	-	n/a
439	NET CONTROLLABLE COST	439	5	(5)	439	_
			-	(-)		
-	Capital Charges	- 1			-	n/a
	Intangible Charges	-			-	n/a
	REFCUS	-			-	n/a
-	Corporate support services bought in	-			-	n/a
-	TOTAL UNCONTROLLABLE COST	-	-	-		n/a
		1				
439	NET COST OF SERVICE	439	5	(5)	439	-
_	Contributions to / (from) Earmarked Reserves				_	n/a
_	Contributions to / (from) Capital Reserves:	_			_	n/a
_	Financing of Capital Expenditure	_			_	n/a
_	Provision for Repayment of External Loans	_			_	n/a
	Contribution to / (from) General Balances	_			_	n/a
_	TOTAL APPROPRIATIONS	-	_	-	-	n/a
439	TOTAL NET EXPENDITURE	439	5	(5)	439	-
* OTHER VA	RIATIONS IN LEVEL OF EXPENDITURE					£000's
	Iget - agreed pressures / service demands					20003
Otrategio bad	agreed pressures / service demands					
						_
Strategic bud	lget - agreed additional income / savings					_
Otrategie bud	iget - agreed additional income / savings					
Other resource	ce changes					_
						/5
Salary Inflation	ווע					(5)
						(F.
						(5)
TOTAL OTH	ER VARIATIONS IN RESOURCE					(5)

HEALTH, WELLBEING & ADULTS ADULT SOCIAL CARE AND ALL-AGE DISABILITY 25-65 DISABILITY

COST CENTRE: C1416Q

	I	LODICINIAL	\	:- 11 -£	ODIOINAL	
FORECAST		ORIGINAL BUDGET	Variations Expenditu		ORIGINAL BUDGET	%
2019/20	DESCRIPTION	2019/20	Inflation	* Other	2020/21	CHANGE
		(A)	(B)	(C)	(D)	(E)
£000's		£000's	£000's	£000's	£000's	%
2,977	Employees Premises related expenditure	2,975	60	(60)	2,975	n/a
54	Supplies and Services	11	-		11	-
	Third Party Payments	30,620	-	725	31,345	2
18,467	Transfer Payments	14,844	=	(665)	14,179	(4)
	Transport related expenditure	4	=	=	4	-
	Recharges from other services	206	-	-	206	-
- , -	TOTAL EXPENDITURE	48,660	60	-	48,720	0
	Government Grants	(979)			(979)	-
	Other Grants, reimbursements and contributions Customer and Client Receipts	(3,362) (3,535)	(27)	(984)	(3,362) (4,546)	29
(3,800)	Interest Receivable	(3,555)	(21)	(904)	(4,546)	n/a
(433)	Recharges to other services	_			-	n/a
	TOTAL INCOME	(7,876)	(27)	(984)	(8,887)	13
() /		(, , ,	` '	, ,	() ,	
43,350	NET CONTROLLABLE COST	40,784	33	(984)	39,833	(2)
	Capital Charges					1
-	Capital Charges Intangible Charges	-			-	n/a n/a
_	REFCUS	_			_	n/a
_	Corporate support services bought in	_			-	n/a
-	TOTAL UNCONTROLLABLE COST	-	-	1	-	n/a
	I	·				
43,350	NET COST OF SERVICE	40,784	33	(984)	39,833	(2)
_	Contributions to / (from) Earmarked Reserves	-			-	n/a
-	Contributions to / (from) Capital Reserves:	-			-	n/a
-	Financing of Capital Expenditure	-			-	n/a
-	Provision for Repayment of External Loans Contribution to / (from) General Balances	-			-	n/a n/a
-	TOTAL APPROPRIATIONS	_		-	-	n/a
	TOTAL AFFROFRIATIONS					11/0
43,350	TOTAL NET EXPENDITURE	40,784	33	(984)	39,833	(2)
* OTHER VA	RIATIONS IN LEVEL OF EXPENDITURE					£000's
	Iget - agreed pressures / service demands					£000 S
	Care growth 25-65					2,000
	Care Population Growth					1,720
Cost of provi	ding support to UASC population					2,000
						5,720
						0,120
Strategic bud	lget - agreed additional income / savings					
Managing de	mand in Adult Social Care					(5,660)
						(5,660)
Other resour	ce changes					
Virement: Tra	ansfer of savings relating to implementation of new	charging policy	/. HWA 1.3			(984)
Salary inflation		3 01	-			(60)
						**
						(1,044)
TOTAL OTH	ER VARIATIONS IN RESOURCE					(984)
						, ,

HEALTH, WELLBEING & ADULTS ADULT SOCIAL CARE AND ALL-AGE DISABILITY TRANSFORMATION AND CLIENTING

COST CENTRE: C1420Q

		ORIGINAL	Variations	in Level of	ORIGINAL	
FORECAST		BUDGET		in Level of ure on (A)	BUDGET	%
2019/20	DESCRIPTION	2019/20	Inflation	* Other	2020/21	CHANGE
00001=		(A)	(B)	(C) £000's	(D)	(E)
£000's	Employees	£000's	£000's	(1)	£000's	% -
7	Premises related expenditure	-	•	()	-	n/a
1,078	Supplies and Services	1,462		(75)	1,462	-,
(1,634)	Third Party Payments Transfer Payments	(804)		(<mark>75)</mark> 1,000	(75) 196	n/a (124)
	Transport related expenditure	-		1,000	-	n/a
	Recharges from other services	7,317			7,317	-
7,740	TOTAL EXPENDITURE	8,048	1	924	8,973	11
	Government Grants	(7.047)			(7.047)	n/a
	Other Grants, reimbursements and contributions Customer and Client Receipts	(7,317)			(7,317)	- n/a
	Interest Receivable	-			-	n/a
-	Recharges to other services	-			-	n/a
(8,014)	TOTAL INCOME	(7,317)	-	-	(7,317)	-
		I				
(274)	NET CONTROLLABLE COST	731	1	924	1,656	127
-	Capital Charges	-			-	n/a
	Intangible Charges	-			-	n/a
	REFCUS	-			-	n/a
	Corporate support services bought in TOTAL UNCONTROLLABLE COST	-			-	n/a n/a
-	TOTAL UNCONTROLLABLE COST	-	-	-	-	II/a
(274)	NET COST OF SERVICE	731	1	924	1,656	127
	Contributions to / (from) Earmarked Reserves					-1-
	Contributions to / (from) Earmarked Reserves Contributions to / (from) Capital Reserves:					n/a n/a
-	Financing of Capital Expenditure	-			-	n/a
-	Provision for Repayment of External Loans	-			-	n/a
	Contribution to / (from) General Balances	-			-	n/a
-	TOTAL APPROPRIATIONS	-	=	=	-	n/a
(274)	TOTAL NET EXPENDITURE	731	1	924	1,656	127
* OTHER VA	RIATIONS IN LEVEL OF EXPENDITURE				i	£000's
	Iget - agreed pressures / service demands					£000 S
						-
Strategic bud	lget - agreed additional income / savings					
						-
Other resource	ce changes					
Salary Inflation						(1)
	Projects within HWA to ref HW1.3					(75)
Transfer Staf	f Savings ref HW1.3 and HW1.11					1,000
						924
TOTAL OTH	ER VARIATIONS IN RESOURCE					924

HEALTH, WELLBEING & ADULTS ADULT SOCIAL CARE AND ALL-AGE DISABILITY ADULT MENTAL HEALTH SOCIAL CARE

COST CENTRE: C1430Q

FORECAST		ORIGINAL		in Level of	ORIGINAL	0/
FORECAST 2019/20	DESCRIPTION	BUDGET 2019/20	Inflation	re on (A) * Other	2020/21	% CHANGE
2019/20	DESCRIPTION	(A)	(B)	(C)	(D)	(E)
£000's		£000's	£000's	£000's	£000's	%
2,468	Employees	3,004	59	(59)	3,004	-
-	Premises related expenditure	-			-	n/a
	Supplies and Services	16		4 470	16	-
	Third Party Payments Transfer Payments	6,607	=	1,178 80	7,785 743	18
	Transport related expenditure	26	-	00	26	12
	Recharges from other services	10			10	-
	TOTAL EXPENDITURE	10,326	59	1,199	11,584	12
	Government Grants	(65)	33	1,133		
\ /	Other Grants, reimbursements and contributions	(1,169)			(65) (1,169)	-
	Customer and Client Receipts	(459)	(2)	(46)	(507)	10
-	Interest Receivable	-	(-)	(12)	-	n/a
(914)	Recharges to other services	(923)			(923)	_
(3,394)	TOTAL INCOME	(2,616)	(2)	(46)	(2,664)	2
(, ,	<u> </u>	, , ,	()	, ,	, , ,	
8,480	NET CONTROLLABLE COST	7,710	57	1,153	8,920	16
2	Capital Charges	2		(2)		(100)
	Intangible Charges	-		(2)	_	(100) n/a
_	REFCUS	-			_	n/a
-	Corporate support services bought in	-			-	n/a
2	TOTAL UNCONTROLLABLE COST	2	-	(2)	-	(100)
8,482	NET COST OF SERVICE	7,712	57	1,151	8,920	16
_	Contributions to / (from) Earmarked Reserves					n/a
_	Contributions to / (from) Capital Reserves:	-			_	n/a
-	Financing of Capital Expenditure	-			-	n/a
-	Provision for Repayment of External Loans	-			-	n/a
_	Contribution to / (from) General Balances	-			-	n/a
-	TOTAL APPROPRIATIONS	-	-	-	-	n/a
8,482	TOTAL NET EXPENDITURE	7,712	57	1,151	8,920	16
* OTHER WA	DIATIONS IN LEVEL OF EXPENDITURE					00001-
	RIATIONS IN LEVEL OF EXPENDITURE Iget - agreed pressures / service demands					£000's
	owth based on current run rate					1,000
						1,000
					ļ	
Ot	took considerables 12 / 2					1,000
	dget - agreed additional income / savings opportunites to be provided by CALAT					(180)
	pportunites to be provided by CALAT					(100)
						(180)
Other resource changes						
Other resource changes Virement: Realignment of funding for growth from HW1.3						
Salary Inflation						438 (59)
Virement:Tra	nsfer of savings relating to implementation of new o	harging policy	. HWA1.3			(46)
Change in de						(2)
					}	331
					ŀ	001
TOTAL OTH	ER VARIATIONS IN RESOURCE					1,151
	* *					,

HEALTH, WELLBEING & ADULTS ADULT SOCIAL CARE AND ALL-AGE DISABILITY DAY SERVICES

COST CENTRE: C1431Q

FODECACT		ORIGINAL		in Level of	ORIGINAL	0/
FORECAST 2019/20	DESCRIPTION	BUDGET 2019/20	Inflation	ure on (A) * Other	BUDGET 2020/21	% CHANGE
2019/20	DESCRIPTION	(A)	(B)	(C)	(D)	(E)
£000's		£000's	£000's	£000's	£000's	%
	Employees	2,984	60	(60)	2,984	-
	Premises related expenditure	(261)			(261)	-
	Supplies and Services	(507)		-	(507)	-
	Third Party Payments Transfer Payments	70			70	-
	Transport related expenditure	4			4	n/a
	Recharges from other services	34		541	575	1,591
	TOTAL EXPENDITURE	2,324	60	481	2,865	23
	Government Grants	2,024		401	2,000	
	Other Grants, reimbursements and contributions	(75)			(75)	n/a -
	Customer and Client Receipts	(75)			(75)	_
, , , , , , , , , , , , , , , , , , ,	Interest Receivable	-			-	n/a
(454)	Recharges to other services	(450)			(450)	-
(2,900)	TOTAL INCOME	(600)	-	-	(600)	-
() /		, ,			, ,	
2,408	NET CONTROLLABLE COST	1,724	60	481	2,265	31
73	Capital Charges	73		(2)	71	(3)
-	Intangible Charges	-		(-)		n/a
-	REFCUS	-			-	n/a
-	Corporate support services bought in	-			-	n/a
73	TOTAL UNCONTROLLABLE COST	73	-	(2)	71	(3)
2.404	NET COST OF SERVICE	1 707	60	470	2 220	20
2,481	NET COST OF SERVICE	1,797	60	479	2,336	30
-	Contributions to / (from) Earmarked Reserves	- 1			-	n/a
-	Contributions to / (from) Capital Reserves:	-			-	n/a
-	Financing of Capital Expenditure	-			-	n/a
-	Provision for Repayment of External Loans	-			-	n/a
-	Contribution to / (from) General Balances	-			-	n/a
-	TOTAL APPROPRIATIONS	-	-	-	-	n/a
2,481	TOTAL NET EXPENDITURE	1,797	60	479	2,336	30
		'				00001
	RIATIONS IN LEVEL OF EXPENDITURE get - agreed pressures / service demands					£000's
Strategic bud	get - agreed pressures / service demands					
044	look a sound additional to the state of					_
Strategic bud	get - agreed additional income / savings					
Other recours	ce changes					-
Other resource changes Growth budget realignment for Facilities Management ref HW1.3						
Change in depreciation						60 (2
•	fer from Commisioning and Procurement for placen	nents to shared	d Lives from r	ef Red2.11		481
Salary Inflation						(60
						479
						710
TOTAL OTH	ER VARIATIONS IN RESOURCE					479

HEALTH, WELLBEING & ADULTS ADULT SOCIAL CARE AND ALL-AGE DISABILITY OBC COMMISSIONING

COST CENTRE: C1432Q

		ORIGINAL	Variations	in Lovel of	ORIGINAL	
FORECAST		BUDGET	Expenditu		BUDGET	%
	DESCRIPTION	2019/20	Inflation	* Other	2020/21	CHANGE
00001		(A)	(B)	(C)	(D)	(E)
£000's	Employees	£000's	£000's	£000's 1,500	£000's 1,500	% n/a
	Premises related expenditure	155	-	(10)	1,500	(6)
2,829	Supplies and Services	1,364	-	(1 4 9)	1,215	(Ì1)
	Third Party Payments	10,745	-	(539)	10,206	(5)
	Transfer Payments Transport related expenditure	-	-	-	-	n/a
	Recharges from other services	58	-	(48)	10	n/a (83)
	TOTAL EXPENDITURE	12,322	_	754	13,076	6
	Government Grants		_		-	n/a
(1,751)	Other Grants, reimbursements and contributions	-	-	_	-	n/a
\ \ \ \ \ \ \ \ \ \ \ \ \ \ \ \ \ \ \	Customer and Client Receipts	(3,324)	(28)	-	(3,352)	1
	Interest Receivable	- (00.4)	-	-	-	n/a
	Recharges to other services	(624)	- ()	-	(624)	<u>-</u>
(5,634)	TOTAL INCOME	(3,948)	(28)	-	(3,976)	1
8,674	NET CONTROLLABLE COST	8,374	(28)	754	9,100	9
25	Capital Charges	25		1	26	4
	Intangible Charges	-	-	•	-	n/a
-	REFCUS	-	-		-	n/a
-	Corporate support services bought in	-	-		-	n/a
25	TOTAL UNCONTROLLABLE COST	25	-	1	26	4
8,699	NET COST OF SERVICE	8,399	(28)	755	9,126	9
	Contributions to / (from) Earmarked Reserves					n/a
_	Contributions to / (from) Capital Reserves:	_	-			n/a
-	Financing of Capital Expenditure	-	-		-	n/a
-	Provision for Repayment of External Loans	-	-		-	n/a
-	Contribution to / (from) General Balances TOTAL APPROPRIATIONS	-	-		-	n/a n/a
	TOTAL ALTRO MATIONS					11/4
8,699	TOTAL NET EXPENDITURE	8,399	(28)	755	9,126	9
* OTHER VA	RIATIONS IN LEVEL OF EXPENDITURE					£000's
	get - agreed pressures / service demands					20000
Investment in	Special Sheltered and Care homes (insourcing stra	ategy)				1,500
						1,500
	get - agreed additional income / savings					
Supplies & se Effective corp						(73) (63)
	don info/advice contract renegotiaton					(63) (100)
,	busing contracts review					(180)
Review of his	torical CHS funding					(300)
						(716)
Other resource changes						
Change in depreciation						1
virement : tra	nsfer of 19/20 savings for meal service provision (h	HVV1./)				(30)
						(29)
						755
TOTAL OTHER VARIATIONS IN RESOURCE						

HEALTH, WELLBEING & ADULTS ADULT SOCIAL CARE AND ALL-AGE DISABILITY OBC PROVIDER SERIVCES - SOCIAL CARE

COST CENTRE: C1433Q

	Г	ORIGINAL	Variations	in Level of	ORIGINAL	
I FORECAST		BUDGET		re on (A)	BUDGET	%
	DESCRIPTION	2019/20	Inflation	* Other	2020/21	CHANGE
£000's		(A) £000's	(B) £000's	(C) £000's	(D) £000's	(E) %
	Employees	9,293	194	(91)	9,396	70
29	Premises related expenditure	35	-		35	-
	Supplies and Services	114	-	(100)		(88)
	Third Party Payments Transfer Payments	23,121 944	-	7,000	30,121 944	30
	Transport related expenditure	30	_	_	30	_
221	Recharges from other services	115	-	-	115	-
43,286	TOTAL EXPENDITURE	33,652	194	6,809	40,655	21
(10,199)	Government Grants Other Grants, reimbursements and contribu Customer and Client Receipts Interest Receivable	(3,292) (6,853)	(84)	(6,000) (1,067)	(9,292) (8,004)	n/a 182 17 n/a
	Recharges to other services	(1,000)	_	-	(1,000)	- 11/a
	TOTAL INCOME	(11,145)	(84)	(7,067)	(18,296)	64
(,===,		(, -)	(-)	()==)	(3, 33,	
28,386	NET CONTROLLABLE COST	22,507	110	(258)	22,359	(1)
10	Capital Charges	10	-	-	10	-
-	Intangible Charges	-	-	-	-	n/a
-	REFCUS	-	-	-	-	n/a n/a
10	Corporate support services bought in TOTAL UNCONTROLLABLE COST	10	-	-	10	
10	TOTAL UNCONTROLLABLE COST	10	-	-	10	-
28,396	NET COST OF SERVICE	22,517	110	(258)	22,369	(1)
	Contributions to / (from) Earmarked Reserv		_			n/a
_	Contributions to / (from) Capital Reserves:	_	_	-	_	n/a
-	Financing of Capital Expenditure	-	-	-	-	n/a
-	Provision for Repayment of External Lo Contribution to / (from) General Balances		-	-	-	n/a n/a
	TOTAL APPROPRIATIONS	-	-	-	-	n/a
	TOTAL AFFROFRIATIONS	_	-		-	11/a
28,396	TOTAL NET EXPENDITURE	22,517	110	(258)	22,369	(1)
* OTHER V	ARIATIONS IN LEVEL OF EXPENDITURE					£000's
	udget - agreed pressures / service demands Growth based on current run rate	<u>s</u>				7.000
Additional	Slowin based on current full fate					7,000
						7,000
Strategic b	udget - agreed additional income / savings					1,000
Health Con	itribution					(6,000)
Reduction	of Occupational Therapy provision					(370)
						(6,370)
Other resource changes						(0,0,0)
\/iromont:T	ranafar of cavings relating to implementation	of now ob	araina nolice	, LI\\/\1 2		(1,067)
Virement:Transfer of savings relating to implementation of new charging policy. HW1.3 Virement: Growth for establishment of Localities HW 1.3						
Virement: Funding of Localities restructure HW 1.4						438 35
Virement: 2019/20 Staffing savings realignment HW1.7						(100)
Salary Inflation						(194)
						(888)
TOTAL OT	TOTAL OTHER VARIATIONS IN RESOURCE					
TOTAL OTHER VARIATIONS IN RESOURCE						(258)

DIVISION SUMMARY

HEALTH, WELLBEING & ADULTS PUBLIC HEALTH

SERVICE DESCRIPTION

The Director of Public Health, a statutory appointment, and her team are required to provide a range of statutory responsibilities and, as such, have a specialist skill set- all the senior team are considered equivalent, by the Royal Colleges and GMC, to medical consultants in hospital settings. Public health isfunded by a ring-fenced grant to provide a range of services detailed below.

The public health specialists provide public health advice and expertise to commissioners of health care for Croydon residents, across the integrated care system including SW London, and providing information and advice to other agencies such as Public Health England and NHS England. This information and advice ensures that the health of our residents is protected through vaccination and immunisation, health screening and emergency planning. The Director is also responsible to ensure that a range of services are commissioned which include Health visiting & School nursing (public health nursing), sexual health services, drug and alcohol services, obesity prevention and management (including child measurement) and NHS Health Checks. These functions are funded by the Public Health Grant.

Public health management covers core staffing and operating costs for the division.

In addition to the core services and core team the public health ring-fence has been used to fund a range of Croydon Council services that contribute to the health and wellbeing of the people of Croydon.

Public Health Contracts and Funding covers the following areas:

- $^\sim$ Sexual and reproductive health covers a range of mandatory public health services, most of which are provided through the NHS
- ~ Health protection covers services to protect the health of the population including environmental health
- ~ Behaviour change covers both mandatory and non-mandatory services to support individuals lead healthier lifestyles. They are delivered by a range of external and internal providers.
- $^\sim$ Children's public health services covers mainly mandatory services most of which are delivered by external NHS providers.
- Targeted public health projects are mainly non-mandatory services many of which are delivered by internal council providers but also through the
 Third Sector and the NHS.
- ~ Substance misuse services covers prevention and harm reduction, mainly delivered by external providers
- Wider determinants covers projects to improve health by addressing economic and social factors impacting health (e.g. housing, income, education). They are mainly delivered by internal council services however also the wider integration agenda.

MOVEMENT IN NET EXPENDITURE

		ORIGINAL	Variations in Level of		ORIGINAL	
COST		BUDGET	Expenditu	ıre on (A)	BUDGET	%
CENTRE	SERVICE	2019/20	Inflation	Other	2020/21	CHANGE
		(A)	(B)	(C)	(D)	(E)
		£000's	£000's	£000's	£000's	%
C1691Q	Public Health Management	(19,473)	-	2,128	(17,345)	(11)
C1692Q	Public Health Contracts And Funding	19,473	-	(2,128)	17,345	(11)
	TOTAL NET SPEND	-	-	1	-	n/a

STAFF ESTABLISHMENT NUMBERS

OTALL ESTABLISHMENT NOMBERG			
	ORIGINAL	ORIGINAL	CHANGE
	BUDGET	BUDGET	IN
SERVICE	2019/20	2020/21	FTE
	FTE STAFF	FTE STAFF	FTE STAFF
Public Health Management	20.9	20.9	-
Public Health Contracts And Funding			
TOTAL FTE STAFF	20.9	20.9	_

HEALTH, WELLBEING & ADULTS PUBLIC HEALTH

COST CENTRE: C1662P

		ORIGINAL	Variations	in Level of	ORIGINAL	
FORECAST		BUDGET		re on (A)	BUDGET	%
2019/20	DESCRIPTION	2019/20	Inflation	* Other	2020/21	CHANGE
		(A)	(B)	(C)	(D)	(E)
£000's		£000's	£000's	£000's	£000's	`% [´]
	Employees	1,533	-	(147)	1,386	(10)
	Premises related expenditure	10	-	(10)	-	(100)
	Supplies and Services	97	-	1,464	1,561	1,509
	Third Party Payments	7,465	-	1,333	8,798	18
	Transfer Payments	-	-	-	-	n/a
	Transport related expenditure	-	-	-		n/a
	Recharges from other services	11,232	-	(2,095)	9,137	(19)
	TOTAL EXPENDITURE	20,337	-	545	20,882	3
(21,015)	Government Grants	(20,830)	-	(590)	(21,420)	3
(62)	Other Grants, reimbursements and contributions	(110)	-	45	(65)	(41)
-	Customer and Client Receipts	-	-	-	-	n/a
-	Interest Receivable	-	-	-	-	n/a
(110)	Recharges to other services	-	-	-	-	n/a
(21,187)	TOTAL INCOME	(20,940)	-	(545)	(21,485)	3
		<u>l</u>				
(603)	NET CONTROLLABLE COST	(603)	-	-	(603)	_
(000)		(000)			(555)	
_	Capital Charges	_	_	_	_	n/a
_	Intangible Charges	_	_	_	_	n/a
-	REFCUS	-	-	-	-	n/a
	Corporate support services bought in	603	-	-	603	_
	TOTAL UNCONTROLLABLE COST	603	-	-	603	_
_	NET COST OF SERVICE	_	_	_	_	n/a
_	NET GOOT OF GERVICE		_	_	_	11/4
	Contributions to / (from) Earmarked Reserves	_	_	_	_	n/a
_	Contributions to / (from) Capital Reserves:	_	_	_	_	n/a
_	Financing of Capital Expenditure	_	_	_	_	n/a
_	Provision for Repayment of External Loans	-	-	-	-	n/a
-	Contribution to / (from) General Balances	-	-	-	-	n/a
_	TOTAL APPROPRIATIONS	_	-	-	_	n/a
	TOTAL ALTROPHIATIONS					11/4
_	TOTAL NET EXPENDITURE	_		_		n/a
	TOTAL NET EXILENSITORE					11/4
* OTHER VA	RIATIONS IN LEVEL OF EXPENDITURE					£000's
Strategic bud	dget - agreed pressures / service demands					-
Strategic bud	dget - agreed additional income / savings					-
Other resour	ce changes					
Other resour	oo onangoo					
TOTAL OTH	ER VARIATIONS IN RESOURCE					
1.0.75.0111	EN TANIA HONO IN NEUGONOL					-

HEALTH, WELLBEING & ADULTS PUBLIC HEALTH PUBLIC HEALTH MANAGEMENT

COST CENTRE: C1691Q

		ORIGINAL	Variations	in Level of	ORIGINAL	
FORECAST		BUDGET	Expenditu	ire on (A)	BUDGET	%
2019/20	DESCRIPTION	2019/20	Inflation	* Other	2020/21	CHANGE
		(A)	(B)	(C)	(D)	(E)
£000's		£000's	£000's	£000's	£000's	%
	Employees	-		1,227	1,227	n/a
	Premises related expenditure	-	-			n/a
	Supplies and Services	50	-	1,511	1,561	3,022
	Third Party Payments	-	-	-	-	n/a
	Transfer Payments	-	-	-	-	n/a
	Transport related expenditure Recharges from other services	704	-	(65)	639	n/a
		+				(9)
2,146	TOTAL EXPENDITURE	754	-	2,673	3,427	355
(21,015)	Government Grants	(20,830)	-	(590)	(21,420)	3
-	Other Grants, reimbursements and contributions	-	-	45	45	n/a
	Customer and Client Receipts	-	-	-	-	n/a
	Interest Receivable	-	-	-	-	n/a
	Recharges to other services	-	-	-	-	n/a
(21,015)	TOTAL INCOME	(20,830)	-	(545)	(21,375)	3
(18,869)	NET CONTROLLABLE COST	(20,076)	-	2,128	(17,948)	(11)
-	Capital Charges					n/a
	Intangible Charges	_	_	=	_	n/a
	REFCUS	_	_	_	_	n/a
	Corporate support services bought in	603	_	_	603	-
	TOTAL UNCONTROLLABLE COST	603	-	-	603	=
		1				
(18,266)	NET COST OF SERVICE	(19,473)	-	2,128	(17,345)	(11)
_	Contributions to / (from) Earmarked Reserves	- 1	- 1		_	n/a
	Contributions to / (from) Capital Reserves:	_	_	_	_	n/a
_	Financing of Capital Expenditure	_	_	_	_	n/a
_	Provision for Repayment of External Loans	-	-	-	-	n/a
-	Contribution to / (from) General Balances	-	-	-	-	n/a
-	TOTAL APPROPRIATIONS	-	-	-	-	n/a
(18 266)	TOTAL NET EXPENDITURE	(19,473)	_	2,128	(17,345)	(11)
(10,200)	TOTAL NET EXICEDITORS	(10,470)		2,120	(17,040)	(11)
	RIATIONS IN LEVEL OF EXPENDITURE					£000's
Strategic buc	lget - agreed pressures / service demands					
Strategic bud	lget - agreed additional income / savings					
Additional co	ce changes budget amalgamation (HW 2.4) ntingency funded by increase in grant and reduction ant funded from Department of Health	ns in recharges	s from other s	ervices (HW 2	2.4)	1,207 1,511 (590)
						2,128
	ER VARIATIONS IN RESOURCE					2,128

HEALTH, WELLBEING & ADULTS PUBLIC HEALTH PUBLIC HEALTH CONTRACTS AND FUNDING

COST CENTRE: C1692Q

		ORIGINAL	Variations	in Level of	ORIGINAL	
FORECAST		BUDGET		ire on (A)	BUDGET	%
2019/20	DESCRIPTION	2019/20	Inflation	* Other	2020/21	CHANGE
		(A)	(B)	(C)	(D)	(E)
£000's	Employees	£000's 1,533	£000's	£000's (1,374)	£000's 159	% (90)
	Premises related expenditure	1,555	_	(1,374)		(100)
	Supplies and Services	47	-	(47)	-	(100)
	Third Party Payments	7,465	-	1,333	8,798	18
	Transfer Payments	-	-	-	-	n/a
	Transport related expenditure Recharges from other services	10,528	-	(2,030)	- 8,498	n/a (19)
	TOTAL EXPENDITURE	19,583	_	(2,128)	17,455	(11)
	Government Grants	19,505		(2,120)	17,400	n/a
	Other Grants, reimbursements and contributions	(110)		-	(110)	11/a -
\ /	Customer and Client Receipts	-	-	-	-	n/a
	Interest Receivable	-	-	-	-	n/a
	Recharges to other services	-	-	-	-	n/a
(172)	TOTAL INCOME	(110)	-	-	(110)	-
18,266	NET CONTROLLABLE COST	19,473	-	(2,128)	17,345	(11)
	Capital Charges					n/a
-	Intangible Charges		-	- -	_	n/a
-	REFCUS	-	-	-	-	n/a
-	Corporate support services bought in	-	-	-	-	n/a
-	TOTAL UNCONTROLLABLE COST	-	-	-	-	n/a
18,266	NET COST OF SERVICE	19,473	-	(2,128)	17,345	(11)
	Contributions to / (from) Earmarked Reserves	-	-	-	-	n/a
	Contributions to / (from) Capital Reserves: Financing of Capital Expenditure	_	-	-	-	n/a n/a
	Provision for Repayment of External Loans	_		-	_	n/a
-	Contribution to / (from) General Balances	-	-	-	-	n/a
-	TOTAL APPROPRIATIONS	-	-	-	-	n/a
18,266	TOTAL NET EXPENDITURE	19,473	-	(2,128)	17,345	(11)
		<u> </u>				
	get - agreed pressures / service demands					£000's
onatograpa	go. ag.saa p.ossa.sa., coaa aaaa.					
						-
Strategic bud	get - agreed additional income / savings					
						-
Other resource						
	lary amalgamation and re-alignement of budgets w	ithin Public He	alth (HW 2.3)			(1,207)
Increased fur	nding for Sexual Health echarges from other services to fund Sexual Healtl	h and contribut	tion to contino	ency (HM/ 2.3	3/	900 (1,821)
Decrease III I	echarges from other services to fund Sexual Health	ii and contribut	uon to conting	jelicy (HVV Z.)	(1,021)
						(2.420)
						(2,128)
TOTAL OTH	ER VARIATIONS IN RESOURCE					(2,128)

HEALTH, WELLBEING & ADULTS GATEWAY SERVICES

SERVICE DESCRIPTION

The Gateway Services Division comprises of 4 services areas. These include:

Enablement and Welfare - responsible for financial stability and housing sustainability for residents during points of crisis and working with them to establish sustainable longer term solutions. The service supports over 42,000 residents per annum. This service is critical in shaping the councils response to welfare reforms, including Universal credit, Benefit cap, Local Housing Allowance freeze-approx. 16,000 residents affected by these changes are supported by Enablement and Welfare. The service also supports with financial assessment for adult social care, maximising the income of Croydon residents and optimising contributions for care. In addition, the service provides support for people with No Recourse to Public Funds.

Bereavement & Registrars - The services work closely with Gateway Delivery and participate in Tell us once. The service is responsible for the Statutory Funerals, Public Mortuary, over 300 burials, 1,800 cremations and maintenance of 3 cemeteries, 1 crematorium and the provision of our registration services including birth, deaths, marriages and citizenship. Combined, the services generate over £3m per year in income.

Gateway Service Improvement - responsible for the co-ordination of the Adult Social Care/Children's Social Care/
Education/Housing/Housing Assets departments approach to business systems, community empowerment and work with the third sector focusing in particular around the areas of information and advice, managing demand and street homelessness. Leads on pushing the Gateway approach out into the community/localities/food stops. The service also leads on Gateway Link, a service that was established to work collaboratively to reduce costs to the council, improve residents' outcomes and promote independence.

Resident Access (was Contact Centre & Access Croydon

A service which provides a single customer point of contact, wherever possible resolving enquiries at the first point of contact. Provides the Contact Centre, Access Croydon and front door for referrals into Adult Social Care, to provide early interventions to prevent need for care assessments. Leads on early intervention/ prevention initiatives in the community working alongside with the third sector, pushing the Gateway approach out into the community/localities/food stops/ information and advice/ managing demand and street homelessness.

MOVEMENT IN NET EXPENDITURE

		ORIGINAL	Variations in Level of		ORIGINAL	
COST		BUDGET	Expenditu	Expenditure on (A)		%
CENTRE	SERVICE	2019/20	Inflation	Other	2020/21	CHANGE
		(A)	(B)	(C)	(D)	(E)
		£000's	£000's	£000's	£000's	%
C1248Q	Enablement And Welfare	23,747	88	(509)	23,326	(2)
C1252Q	Bereavement And Registrars	(378)	20	(421)	(779)	106
C1256Q	Gateway Services Directorate	216	7	(206)	17	(92)
C1259Q	Gateway Service Improvement	2,378	87	1,918	4,383	84
C1618Q	Resident Access	956	58	(208)	806	(16)
	TOTAL NET SPEND	26,919	260	574	27,753	3

STAFF ESTABLISHMENT NUMBERS

	ORIGINAL	ORIGINAL	CHANGE
	BUDGET	BUDGET	IN
SERVICE	2019/20	2020/21	FTE
	FTE STAFF	FTE STAFF	FTE STAFF
Enablement And Welfare	99.60	95.38	-4.22
Bereavement And Registrars	36.00	35.81	-0.19
Gateway Services Directorate	2.00	1.00	-1.00
Gateway Service Improvement	57.14	35.35	-21.79
Resident Access	58.89	74.68	15.79
TOTAL FTE STAFF	253.63	242.22	-11.41

HEALTH, WELLBEING & ADULTS GATEWAY SERVICES

COST CENTRE: C1250P

		ORIGINAL	Variations	in Level of	ORIGINAL	
FORECAST		BUDGET		ire on (A)	BUDGET	%
2019/20	DESCRIPTION	2019/20	Inflation	* Other	2020/21	CHANGE
20.0720		(A)	(B)	(C)	(D)	(E)
£000's		£000's	£000's	£000's	£000's	%
10,943	Employees	10,283	223	(435)	10,071	(2)
	Premises related expenditure	353	7	(305)	55	(84)
	Supplies and Services	914	-	(13)	901	(1)
	Third Party Payments	17,993	47	2,552	20,592	14
	Transfer Payments	71	-	0	71	-
	Transport related expenditure	55	-	1	56	2
572	Recharges from other services	296	-	(293)	3	(99)
	TOTAL EXPENDITURE	29,965	277	1,507	31,749	6
	Government Grants	(212)	-	(45)	(257)	21
	Other Grants, reimbursements and contributions	(248)	-	185	(63)	(75)
	Customer and Client Receipts	(3,788)	(17)	4	(3,801)	0
	Interest Receivable	- (0.00)	-	-	-	n/a
(795)	Recharges to other services	(832)	-	90	(742)	(11)
(6,295)	TOTAL INCOME	(5,080)	(17)	234	(4,863)	(4)
22.445		04.005	222	4 = 44		
26,445	NET CONTROLLABLE COST	24,885	260	1,741	26,886	8
170	Capital Charges	170	_	(46)	124	(27)
	Intangible Charges	- 170	_	(40)	124	n/a
	REFCUS	_	_	_	_	n/a
	Corporate support services bought in	1,864	_	(1,121)	743	(60)
	TOTAL UNCONTROLLABLE COST	2,034	_	(1,167)	867	(57)
2,034	TOTAL UNCONTROLLABLE COST	2,034		(1,107)	007	(37)
28,479	NET COST OF SERVICE	26,919	260	574	27,753	3
_	Contributions to / (from) Earmarked Reserves	_ [_	_	<u> </u>	n/a
_	Contributions to / (from) Capital Reserves:	_	_	-		n/a
_	Financing of Capital Expenditure	_	_	_		n/a
_	Provision for Repayment of External Loans	_	_	_	_	n/a
_	Contribution to / (from) General Balances	_	_	-	_	n/a
	TOTAL APPROPRIATIONS	_	_	-	_	n/a
						.,,
28,479	TOTAL NET EXPENDITURE	26,919	260	574	27,753	3
* OTHER VA	RIATIONS IN LEVEL OF EXPENDITURE				<u> </u>	£000's
Strategic bud	lget - agreed pressures / service demands					913
Strategic buc	lget - agreed additional income / savings					(693)
=						
Othorn						054
Other resour	ce changes					354
TOTAL OTH	ER VARIATIONS IN RESOURCE					574
						V. T

HEALTH, WELLBEING & ADULTS GATEWAY SERVICES ENABLEMENT AND WELFARE

COST CENTRE: C1248Q

		ORIGINAL	Variations	in Level of	ORIGINAL	
FORECAST	DECORPTION.	BUDGET		ure on (A)	BUDGET	%
2019/20	DESCRIPTION	2019/20 (A)	Inflation (B)	* Other (C)	2020/21 (D)	CHANGE (E)
£000's		£000's	£000's	£000's	£000's	%
	Employees	4,359	88	(380)	4,067	(7)
I I	Premises related expenditure Supplies and Services	- 517		(12)	- 505	n/a (2)
	Third Party Payments	17,729		99	17,828	1
104	Transfer Payments	71			71	-
	Transport related expenditure Recharges from other services	9 308		(293)	10 15	11 (95)
	TOTAL EXPENDITURE	22,993	88	(585)	22,496	(2)
· · · · · · · · · · · · · · · · · · ·	Government Grants	(212)		50	(162)	(24)
(43)	Other Grants, reimbursements and contributions	(94)		44	(50)	(47)
	Customer and Client Receipts Interest Receivable	(239)		27	(212)	(11) n/a
	Recharges to other services	(455)		62	(393)	11/a (14)
` ` ´	TOTAL INCOME	(1,000)	-	183	(817)	(18)
		, , ,			· · ·	
21,563 I	NET CONTROLLABLE COST	21,993	88	(402)	21,679	(1)
- (Capital Charges	- 1			- 1	n/a
- I	Intangible Charges	-			-	n/a
	REFCUS Corporate support services bought in	1 751		(107)	1 647	n/a
	TOTAL UNCONTROLLABLE COST	1,754 1.754	_	(107)	1,647 1,647	(6) (6)
1,7 34	TOTAL UNCONTROLLABLE COST	1,734		(107)	1,047	(0)
23,317	NET COST OF SERVICE	23,747	88	(509)	23,326	(2)
	Contributions to / (from) Earmarked Reserves				_	n/a
	Contributions to / (from) Capital Reserves:	-			-	n/a n/a
-	Financing of Capital Expenditure	-			-	n/a
-	Provision for Repayment of External Loans Contribution to / (from) General Balances	-			-	n/a
	TOTAL APPROPRIATIONS	-	_			n/a n/a
	TOTAL AT TROTRIATIONS					11/4
23,317	TOTAL NET EXPENDITURE	23,747	88	(509)	23,326	(2)
* OTHER VAR	RIATIONS IN LEVEL OF EXPENDITURE				İ	£000's
Strategic budg	get - agreed pressures / service demands					
Cost of provid	ling support to UASC population					266
						266
	get - agreed additional income / savings					(40)
	restructure - reduction 1 fte Service deletion - 7 fte					(43) (219)
Effective Corp	porate Centre					(24)
Supplies and	services reduction					(19)
Other re-	o changes					(305)
Other resource Pay inflation n	<u>e cnanges</u> net by departments					(88)
Movement in	corporate charges (SeRCOP) and Internal Rechar	rges				(107)
Corporate adj	ustment					(275)
						(470)
						(410)
TOTAL OTHE	ER VARIATIONS IN RESOURCE					(509)

HEALTH, WELLBEING & ADULTS GATEWAY SERVICES BEREAVEMENT AND REGISTRARS

COST CENTRE: C1252Q

	Т	ODICINIAL	\/ori=tie==	in Lovel of	ORIGINAL	
FORECAST		ORIGINAL BUDGET		in Level of ire on (A)	BUDGET	%
2019/20	DESCRIPTION	2019/20	Inflation	* Other	2020/21	CHANGE
00001-		(A)	(B)	(C)	(D)	(E)
£000's 1.453	Employees	£000's 1,540	£000's	£000's	£000's 1,563	<u>%</u>
348	Premises related expenditure	351	7	(305)	53	(85)
	Supplies and Services	379		-	379	-,
	Third Party Payments Transfer Payments	-		-	-	n/a n/a
	Transport related expenditure	44		-	44	-
	Recharges from other services	8		-	8	-
2,393	TOTAL EXPENDITURE	2,322	37	(312)	2,047	(12)
	Government Grants	-	-	-	-	n/a
	Other Grants, reimbursements and contributions Customer and Client Receipts	(3,549)	(17)	(23)	(3,589)	n/a 1
	Interest Receivable	(0,049)	(17)	(20)	(3,303)	n/a
-	Recharges to other services	-	-	-	-	n/a
(3,620)	TOTAL INCOME	(3,549)	(17)	(23)	(3,589)	1
(1,227)	NET CONTROLLABLE COST	(1,227)	20	(335)	(1,542)	26
170	Capital Charges	170	-	(46)	124	(27)
-	Intangible Charges	-	-	-	-	n/a
	REFCUS Corporate support services bought in	- 679	-	(40)	- 639	n/a (6)
	TOTAL UNCONTROLLABLE COST	849	-	(40) (86)	763	(0) (10)
049	TOTAL UNCONTROLLABLE COST	049	-	(00)	703	(10)
(378)	NET COST OF SERVICE	(378)	20	(421)	(779)	106
		, ,		` ` `		
	Contributions to / (from) Earmarked Reserves	-			-	n/a
	Contributions to / (from) Capital Reserves: Financing of Capital Expenditure	-			-	n/a n/a
	Provision for Repayment of External Loans	-			-	n/a
	Contribution to / (from) General Balances	-			-	n/a
-	TOTAL APPROPRIATIONS	-	=	-	-	n/a
(378)	TOTAL NET EXPENDITURE	(378)	20	(421)	(779)	106
* OTHER VA	DIATIONS IN LEVEL OF EXPENDITURE				ŀ	£000's
	ARIATIONS IN LEVEL OF EXPENDITURE dget - agreed pressures / service demands					£000 S
	<u>.gg p</u>					
					•	
Strategic bud	dget - agreed additional income / savings					-
Oli Glogio Dae	agrood additional moonto / odvingo					
					•	
Other resour	ce changes				}	-
Transfer of th	ne grounds maintenance service to Place (PL 2.4)					(298)
	ntract inflation met by departments corporate charges (SeRCOP) and Internal Rechar	aec.				(37)
	Capital Charges	yes				(40) (46)
						(- 3)
					ŀ	(421)
					•	

HEALTH, WELLBEING & ADULTS GATEWAY SERVICES GATEWAY SERVICES DIRECTORATE

COST CENTRE: C1256Q

		ORIGINAL	Variations	in Level of	ORIGINAL	
FORECAST		BUDGET		ure on (A)	BUDGET	%
2019/20	DESCRIPTION	2019/20	Inflation	* Other	2020/21	CHANGE
£000's		(A) £000's	(B) £000's	(C) £000's	(D) £000's	(E) %
	Employees	322	7	(202)	127	(61)
-	Premises related expenditure	-		, ,	-	n/a
	Supplies and Services	1		(1)	-	(100)
	Third Party Payments Transfer Payments	-			-	n/a n/a
	Transport related expenditure	-			-	n/a
	Recharges from other services	-		-	-	n/a
	TOTAL EXPENDITURE	323	7	(203)	127	(61)
	Government Grants Other Grants, reimbursements and contributions	-			-	n/a n/a
	Customer and Client Receipts	-			-	n/a
	Interest Receivable	-			-	n/a
, ,	Recharges to other services	(128)		(1)	(129)	1
(128)	TOTAL INCOME	(128)	-	(1)	(129)	1
195	NET CONTROLLABLE COST	195	7	(204)	(2)	(101)
193	NET CONTROLLABLE COST	193	,	(204)	(2)	(101)
- (Capital Charges	-			-	n/a
	Intangible Charges REFCUS	-			-	n/a n/a
	Corporate support services bought in	21		(2)	19	(10)
	TOTAL UNCONTROLLABLE COST	21	-	(2)	19	(10)
				` '		` '
216	NET COST OF SERVICE	216	7	(206)	17	(92)
_ 1	Contributions to / (from) Earmarked Reserves	-				n/a
	Contributions to / (from) Capital Reserves:	-			-	n/a
-	Financing of Capital Expenditure	-			-	n/a
-	Provision for Repayment of External Loans Contribution to / (from) General Balances	-			-	n/a n/a
	TOTAL APPROPRIATIONS	_	_	_	_	n/a
						.,,
216	TOTAL NET EXPENDITURE	216	7	(206)	17	(92)
* OTHER VAI	RIATIONS IN LEVEL OF EXPENDITURE				İ	£000's
	get - agreed pressures / service demands					
						-
	get - agreed additional income / savings					
Removal of E	xecutive Director post					(197)
					ŀ	(197)
Other resource						
	met by departments corporate charges (SeRCOP) and Internal Rechar	nes				(7) (2)
WOVE THE III	oo.po.ato onargoo (oortoor) and internaritectial	900				(4)
					ļ	(9)
TOTAL OTHE	ER VARIATIONS IN RESOURCE					(206)
. OTAL OTHE	EN TAMATIONS IN NESSONAL					(200)

HEALTH, WELLBEING & ADULTS GATEWAY SERVICES GATEWAY SERVICE IMPROVEMENT SUMMARY

COST CENTRE: C1259Q

		ORIGINAL	Variations	in Level of	ORIGINAL	
FORECAST		BUDGET		ure on (A)	BUDGET	%
2019/20	DESCRIPTION	2019/20 (A)	Inflation (B)	* Other (C)	2020/21 (D)	CHANGE (E)
£000's		(A) £000's	(B) £000's	£000's	£000's	(E) %
2,037	Employees	2,142	40	(564)	1,618	(24)
	Premises related expenditure	-			-	n/a
	Supplies and Services Third Party Payments	2 264	47	2,453	2 2,764	947
-	Transfer Payments	-		2,100	-,	n/a
	Transport related expenditure	2			2	-
	Recharges from other services	(20)	0.7	4 000	(20)	- 00
,	TOTAL EXPENDITURE Government Grants	2,390	87	1,889	4,366	83
	Other Grants, reimbursements and contributions	(154)		(95) 141	(95) (13)	n/a (92)
	Customer and Client Receipts	-		-	`-	n/a
(70)	Interest Receivable	(70)			(72)	n/a
`	Recharges to other services TOTAL INCOME	(73) (227)		46	(73)	(20)
(1,330)	TOTAL INCOME	(221)	-	40	(181)	(20)
3,382	NET CONTROLLABLE COST	2,163	87	1,935	4,185	93
<u> </u>						
-	Capital Charges Intangible Charges	-			-	n/a
	REFCUS	_			-	n/a n/a
	Corporate support services bought in	215		(17)	198	(8)
215	TOTAL UNCONTROLLABLE COST	215	-	(17)	198	(8)
3,597	NET COST OF SERVICE	2,378	87	1,918	4,383	84
_	Contributions to / (from) Earmarked Reserves	_			-	n/a
-	Contributions to / (from) Capital Reserves:	-			-	n/a
-	Financing of Capital Expenditure	-			-	n/a
-	Provision for Repayment of External Loans Contribution to / (from) General Balances	_			-	n/a n/a
-	TOTAL APPROPRIATIONS	-	-	-	-	n/a
			_			
3,597	TOTAL NET EXPENDITURE	2,378	87	1,918	4,383	84
	RIATIONS IN LEVEL OF EXPENDITURE					£000's
	lget - agreed pressures / service demands ding support to UASC population					578
Cost of provi	uring support to OASC population					370
						578
	dget - agreed additional income / savings k restructure - reduction 4 fte					(191)
Jakeway Lilli	N 100M dotaro - roddotion 4 NG					(181)

Other resour	ce changes					(191)
	fte to Resident Access (HW 3.7)					(120)
	met by departments					(87)
Movement in	corporate charges (SeRCOP) and Internal Rechar					(17)
Realignment Corporate ac	of prior year savings to Adults (HW 1.3) and Childi	ren's (CFE 1.6	5)			1,850 (95)
Journale at	guotinont					(90)
						4 501
						1,531
TOTAL OTH	ER VARIATIONS IN RESOURCE					1,918
	:::: ==========					.,

HEALTH, WELLBEING & ADULTS GATEWAY SERVICES RESIDENT ACCESS

COST CENTRE: C1618Q

		ORIGINAL	Variations	in Level of	ORIGINAL	
FORECAST		BUDGET		ire on (A)	BUDGET	%
2019/20	DESCRIPTION	2019/20	Inflation	* Other	2020/21	CHANGE
£000's		(A) £000's	(B) £000's	(C) £000's	(D) £000's	(E) %
	Employees	1,920	58	718	2,696	40
2	Premises related expenditure	2	-	-	2	-
	Supplies and Services Third Party Payments	15	-	-	15	-
	Transfer Payments		-	-	-	n/a n/a
-	Transport related expenditure	-	-	-	-	n/a
	Recharges from other services	-	-	-	-	n/a
	TOTAL EXPENDITURE	1,937	58	718	2,713	40
	Government Grants Other Grants, reimbursements and contributions	-	-	-	-	n/a n/a
	Customer and Client Receipts		-	-	-	n/a
	Interest Receivable	-	-	-	-	n/a
, ,	Recharges to other services	(176)		29	(147)	(16)
(147)	TOTAL INCOME	(176)	-	29	(147)	(16)
2,532	NET CONTROLLABLE COST	1,761	58	747	2,566	46
-	Capital Charges Intangible Charges	-	-	-	-	n/a n/a
_	REFCUS	-	-	-	-	n/a
(805)	Corporate support services bought in	(805)	-	(955)	(1,760)	119
(805)	TOTAL UNCONTROLLABLE COST	(805)	-	(955)	(1,760)	119
1,727	NET COST OF SERVICE	956	58	(208)	806	(16)
_	Contributions to / (from) Earmarked Reserves	_			_	n/a
-	Contributions to / (from) Capital Reserves:	-			-	n/a
-	Financing of Capital Expenditure	-			-	n/a
-	Provision for Repayment of External Loans Contribution to / (from) General Balances	-			-	n/a n/a
-	TOTAL APPROPRIATIONS	-	=	-	-	n/a
1,727	TOTAL NET EXPENDITURE	956	58	(208)	806	(16)
* OTHER VA	RIATIONS IN LEVEL OF EXPENDITURE				ı	£000's
	lget - agreed pressures / service demands					
Cost of provi	ding support to UASC population					69
						69
Strategic bud	lget - agreed additional income / savings					
						-
Other resour		`				700
	4 fte from Adult Social Care to Front Door (HW 1.4 fte from Gateway Service Improvement to Front D	,				723 120
	.5 fte to Licensing in Place (PL 2.8)	001 (1144 0.0)				(17)
Pay inflation	met by departments					(58)
Movement in Corporate ad	corporate charges (SeRCOP) and Internal Rechai	rges				(955) (90)
Corporate at	guarmani					(90)
						(277)
TOTAL OTH	ER VARIATIONS IN RESOURCE					(208)
TOTAL OTH	EN VARIATIONS IN RESOURCE					(208)

DIVISION SUMMARY

HEALTH, WELLBEING & ADULTS HOUSING ASSESSMENT & SOLUTIONS

SERVICE DESCRIPTION

The Housing Assessment & Solutions includes the following sections:

Emergency Accommodation

Carries out the council statutory function under the homeless reduction act. Their duties include the prevention of homelessness and where that is not possible finding alternative solutions and accommodation for homeless residents. The service also provides emergency accommodation for homeless households until longer term accommodation can be found. The service takes over 3,000 application per year

Housing Renewal

Responsible for the Staying Put Home Improvement Agency which enables older, vulnerable people and people with disabilities to stay in their own homes. This can be through repairs, adaptations, re-ablement, hospital discharge, gardening and handyperson services.

Temporary Accommodation and Housing Solutions

Responsible for the housing and transfer registers, and allocation of social housing (including registered social landlords). It promotes home ownership (right to buy, social home buy and Assisted Purchase Scheme). It provides and manages temporary accommodation and facilitates access to the private sector to prevent and discharge the council's homelessness duty, providing subsequent support to landlords and tenants to sustain tenancies.

MOVEMENT IN NET EXPENDITURE

		ORIGINAL	Variations	in Level of	ORIGINAL	
COST		BUDGET	Expenditu	ıre on (A)	BUDGET	%
CENTRE	SERVICE	2019/20	Inflation	Other	2020/21	CHANGE
		(A)	(B)	(C)	(D)	(E)
		£000's	£000's	£000's	£000's	%
C1258Q	Emergency Accommodation	5,861	285	(752)	5,394	(8)
C1440Q	Housing Renewal	-	15	(15)	-	n/a
C1444Q	Service Development	6	2	(8)	-	(100)
C1446Q	Housing Needs Directorate	3,797	-	(436)	3,361	(11)
C1448Q	Temporary Accommodation And Housing Solutions	(1,428)	16	659	(753)	(47)
C1464Q	Garage Commercial And Miscellaneous Properties Income	(53)	-	-	(53)	-
	TOTAL NET SPEND	8,183	318	(552)	7,949	(3)

STAFF ESTABLISHMENT NUMBERS

	ORIGINAL	ORIGINAL	CHANGE
	BUDGET	BUDGET	IN
SERVICE	2019/20	2020/21	FTE
	FTE STAFF	FTE STAFF	FTE STAFF
Emergency Accommodation	55.4	47.6	(7.8)
Housing Renewal	14.5	14.5	(0.0)
Service Development	1.0	-	(1.0)
Housing Needs Directorate	0.3	0.3	-
Temporary Accommodation and Housing Solutions	18.3	18.6	0.3
Garage Commercial And Miscellaneous Properties Income	-	-	-
TOTAL FTE STAFF	89.5	80.9	(8.6)

HEALTH, WELLBEING & ADULTS HOUSING ASSESSMENT & SOLUTIONS

COST CENTRE: C1420P

1		ORIGINAL	variations	in Level of	ORIGINAL	
FORECAST		BUDGET	Expenditu	ire on (A)	BUDGET	%
2019/20 DESCRIPTION		2019/20	Inflation	* Other	2020/21	CHANGE
		(A)	(B)	(C)	(D)	(E)
£000's		£000's	£000's	£000's	£000's	%
3,640 Employees		3,873	80	876	4,829	25
21,506 Premises related ex		22,962	238	7,737	30,937	35
446 Supplies and Service		515	-	(443)	72	(86)
10,832 Third Party Paymen	its	10,823	-	(10,205)	618	(94)
- Transfer Payments	P.	-	-	-	-	n/a
2 Transport related ex		3	-	- (40)	3	-
(109) Recharges from oth		(40)	- 040	(16)	(56)	40
36,317 TOTAL EXPENDIT		38,136	318	(2,051)	36,403	(5)
(4,945) Government Grants		(4,836)	-	91	(4,745)	(2)
	oursements and contributions	(264)	-	(6)	(270)	2
(26,045) Customer and Clien	it Receipts	(28,383)	-	2,422	(25,961)	(9)
- Interest Receivable	aan iaaa	(4.252)	-	(020)	(2.402)	n/a
(1,155) Recharges to other	services	(1,253)	-	(939)	(2,192)	75
(32,437) TOTAL INCOME		(34,736)	-	1,568	(33,168)	(5)
		0.400	242	(400)		(5)
3,880 NET CONTROLLAI	BLE COST	3,400	318	(483)	3,235	(5)
99 Capital Charges		99		(22)	77	(22)
- Intangible Charges		99	-	17	17	n/a
2,900 REFCUS		2,900	-	-	2,900	11/a -
1,784 Corporate support s	services bought in	1,784	_	(115)	1,669	(6)
4,783 TOTAL UNCONTRO		4,783		` '	,	
4,763 TOTAL UNCONTRO	OLLABLE COST	4,703	-	(120)	4,663	(3)
8,663 NET COST OF SER	RVICE	8,183	318	(603)	7,898	(3)
		· · · · · · · · · · · · · · · · · · ·				
	om) Earmarked Reserves	-	-	-	-	n/a
	om) Capital Reserves:	-	-	-	-	n/a
	pital Expenditure	-	-	-	-	n/a
	payment of External Loans	-	-	-	-	n/a
,	om) General Balances	-	-	-	-	n/a
- TOTAL APPROPRI	IATIONS	-	-	-	-	n/a
8,663 TOTAL NET EXPE	NDITURE	8,183	318	(603)	7,898	(3)
,		-, -		()	,	
* OTHER VARIATIONS IN LEVE	L OF EXPENDITURE					£000's
Strategic budget - agreed pressur	res / service demands				}	412
Ottategic budget - agreed pressur	103 / Service delliands				ŀ	412
Strategic budget - agreed addition	nal income / savings					(634)
Other resource changes					ŀ	(381)
						(001)
TOTAL OTHER VARIATIONS IN	I RESOURCE					(603)

HEALTH, WELLBEING & ADULTS HOUSING ASSESSMENT & SOLUTIONS EMERGENCY ACCOMMODATION

COST CENTRE: C1258Q

FORFORE		ORIGINAL	Variations		ORIGINAL	0/
FORECAST		BUDGET	Expenditu	` '	BUDGET	%
2019/20	DESCRIPTION	2019/20	Inflation	* Other	2020/21	CHANGE
£000's		(A) £000's	(B) £000's	(C) £000's	(D) £000's	(E) %
	Employees	2,300	£000's	736	3,083	34
	Premises related expenditure	11,826	238	(2,398)	3,083 9,666	(18)
	Supplies and Services	282	230	(2,380)	282	(10)
	Third Party Payments	16	-	-	16	_
_	Transfer Payments	-	_		-	n/a
_	Transport related expenditure	1	_		1	-
	Recharges from other services	20	_		20	_
	TOTAL EXPENDITURE	14,445	285	(1,662)	13,068	(10)
		ŕ	200	(1,002)	·	
(402)	Government Grants	(402)	-	-	(402)	-,
(0.400)	Other Grants, reimbursements and contributions	(0.400)	-	4 705	(0.707)	n/a
(8,483)	Customer and Client Receipts	(8,492)	-	1,765	(6,727)	(21)
(070)	Interest Receivable	(070)	-	(700)	(4.404)	n/a
` '	Recharges to other services	(678)	-	(783)	(1,461)	115
(9,564)	TOTAL INCOME	(9,572)	-	982	(8,590)	(10)
4.070	NET CONTROL ARI E COST	4.070	005	(000)	4.470	(0)
4,673	NET CONTROLLABLE COST	4,873	285	(680)	4,478	(8)
_	Capital Charges					n/a
_	Intangible Charges	_			_	n/a
_	REFCUS	_			_	n/a
988	Corporate support services bought in	988		(72)	916	(7)
	TOTAL UNCONTROLLABLE COST	988		(72)	916	(7)
900	TOTAL UNCONTROLLABLE COST	900	-	(12)	910	(7)
5,661	NET COST OF SERVICE	5,861	285	(752)	5,394	(8)
0,001	NET GOOT OF GERVIOE	0,001	200	(102)	0,004	(0)
-	Contributions to / (from) Earmarked Reserves	-			-	n/a
-	Contributions to / (from) Capital Reserves:	-			-	n/a
-	Financing of Capital Expenditure	-			-	n/a
-	Provision for Repayment of External Loans	-			-	n/a
-	Contribution to / (from) General Balances	-			-	n/a
-	TOTAL APPROPRIATIONS	-		1		n/a
5,661	TOTAL NET EXPENDITURE	5,861	285	(752)	5,394	(8)
* OTHER VA	DIATIONS IN LEVEL OF EVDENDITURE				i	£000's
	RIATIONS IN LEVEL OF EXPENDITURE Iget - agreed pressures / service demands					£000 S
Strategic bud	get - agreed pressures / service demands					
						-
Strategic bud	lget - agreed additional income / savings					
	porate Centre					(75)
	services reduction					(8)
Review of Ho	ousing and Homelessness services					(500)
						/==
Other == - :	oo ahangaa					(583)
Other resource		no (CEE 4 C)				202
	of prior year savings to Adults (HW 1.3) and Childre	#IIS (UFE 1.6)				393
	tract inflation met by departments	100				(285)
Corporate ad	corporate charges (SeRCOP) and Internal Recharging	yes				(72)
Corporate ad	gusunent					(205)
						(169)
TOTAL OTH	ER VARIATIONS IN RESOURCE					(752)

HEALTH, WELLBEING & ADULTS HOUSING ASSESSMENT & SOLUTIONS HOUSING RENEWAL

COST CENTRE: C1440Q

SUBCRET Superful Subcret Sub			ORIGINAL	Variations	in Level of	ORIGINAL	
(A) (B) (C) (D) (E)	FORECAST		BUDGET				%
5000's 5	2019/20	DESCRIPTION					
Solid	00001-						. ,
Premises related expenditure		Employees					
211 Supplies and Services 6 - 6 - 6 - 6 - 7 - 6 - 7 - 7 - 7 - 7 -			-	-	14	-	
- Transfer Payments 2 Transport related expenditure 2 Transport related expenditure 2 Transport related expenditure 3 Recharges from other services 8			6	-	-	6	-
2 Transport related expenditure 1 Recharges from other services 8 9 9 8 9 - 9 8 9 - 9 8 9 - 9 9 9 - 9 9 9 9	212	Third Party Payments	212	-	-	212	-
17 Recharges from other services				-		-	n/a
## STOTAL EXPENDITURE ## 881 15 14 910 3 - Government Grants -				-	-		-
Government Grants				-	-		
(245) Other Grants, reimbursements and contributions (217) (6) (223) (228) (228) (229) (161 Receipts (279) (6) (273) (229) (161 Receipts (279) (161 Receipts (279) (161 Receipts (279) (1414) (188) (288) (288) (288) (29) (414) (144) (188) (288) (288) (29) (414) (29) (414) (29) (414) (29) (414) (29) (414)	848		881	15	14	910	
(258) Customer and Client Receipts (279) 6 (273) (275) (275) (275) (275) (275) (275) (275) (275) (275) (275) (275) (275) (275) (275) (275) (275) (275) (275) (275) (275) (275) (275) (275) (275) (275) (275) (275) (275) (275) (275) (275) (275) (275) (275) (275) (275) (275) (275) (275) (275) (275) (275) (275) (275) (275) (275) (275) (275) (275) (275) (275) (275) (275) (275) (275) (275) (275) (275) (275) (275) (275) (275) (275) (275) (275) (275) (275) (275) (275) (275) (275) (275) (275) (275) (275) (275) (275) (275) (275) (275) (275) (275) (275) (275) (275) (275) (275) (275) (275) (275) (275) (275) (275) (275) (275) (275) (275) (275) (275) (275) (275) (275) (275) (275) (275) (275) (275) (275) (275) (275) (275) (275) (275) (275) (275) (275) (275) (275) (275) (275) (275) (275) (275) (275) (275) (275) (275) (275) (275) (275) (275) (275) (275) (275) (275) (275) (275) (275) (275) (275) (275) (275) (275) (275) (275) (275) (275) (275) (275) (275) (275) (275) (275) (275) (275) (275) (275) ((047)		(0)	(000)	
Interest Receivable 385 (29) (414) 8 (886) (886) (7014) (881) - (29) (810) 3 (40) NET CONTROLLABLE COST - 15 (15) - 10/4 (40) NET CONTROLLABLE COST - 15 (15) - 10/4 (40) NET CONTROLLABLE COST - 15 (15) - 10/4 (40) NET CONTROLLABLE COST - 16 (15) - 10/4 (40) NET COST OF SERVICE - 16 (16) - 10/4 (40) NET COST OF SERVICE - 15 (15) - 10/4 (40) NET COST OF SERVICE - 15 (15) - 10/4 (40) NET COST OF SERVICE - 15 (15) - 10/4 (40) NET COST OF SERVICE - 15 (15) - 10/4 (40) NET COST OF SERVICE - 16 (15) - 10/4 (40) NET COST OF SERVICE - 16 (15) - 10/4 (40) NET COST OF SERVICE - 16 (15) - 10/4 (40) NET COST OF SERVICE - 16 (15) - 10/4 (40) NET COST OF SERVICE - 16 (15) - 10/4 (40) NET COST OF SERVICE - 16 (15) - 10/4 (40) NET COST OF SERVICE - 16 (15) - 10/4 (40) NET COST OF SERVICE - 16 (15) - 10/4 (40) NET COST OF SERVICE - 16 (15) - 10/4 (40) NET COST OF SERVICE - 16 (15) - 10/4 (40) NET COST OF SERVICE - 16 (15) - 10/4 (40) NET COST OF SERVICE - 16 (15) - 10/4 (40) NET COST OF SERVICE - 15 (15) - 10/4 (40) NET COST OF SERVICE - 15 (15) - 10/4 (40) NET COST OF SERVICE - 15 (15) - 10/4 (40) NET COST OF SERVICE - 15 (15) - 10/4 (40) NET COST OF SERVICE - 16 (15) - 10/4 (40) NET COST OF SERVICE - 16 (15) - 10/4 (40) NET COST OF SERVICE - 16 (15) - 10/4 (40) NET COST OF SERVICE - 16 (15) - 10/4 (40) NET COST OF SERVICE - 16 (15) - 10/4 (40) NET COST OF SERVICE - 16 (15) - 10/4 (40) NET COST OF SERVICE - 16 (15) - 10/4 (40) NET COST OF SERVICE - 16 (15) - 10/4 (40) NET COST OF SERVICE - 16 (15) NET COST OF SERVICE - 16 (15) NET COST OF SERVICE NET COST OF SERV			` '			` '	
(385) Recharges to other services (385) (29) (414) 8 (881) TOTAL INCOME (881) - (25) (910) 3 (40) NET CONTROLLABLE COST - 15 (15) - n/s - Capital Charges			(219)		0		
(40) NET CONTROLLABLE COST - 15 (15) - n/e - Capital Charges - 1/1/1 (15) - 1/1/2			(385)		(29)	(414)	8
(40) NET CONTROLLABLE COST - 15 (15) - n/e - Capital Charges - 1/1/1 (15) - 1/1/2		-	(881)	-	(29)	(910)	3
- Capital Charges	, ,		, ,		,	, ,	
Intangible Charges	(40)	NET CONTROLLABLE COST	-	15	(15)	-	n/a
- REFCUS - Corporate support services bought in - TOTAL UNCONTROLLABLE COST	-		-			-	n/a
- Corporate support services bought in - TOTAL UNCONTROLLABLE COST	-		-			-	n/a
TOTAL UNCONTROLLABLE COST			-			-	
(40) NET COST OF SERVICE			_			-	
- Contributions to / (from) Earmarked Reserves -	-	TOTAL UNCONTROLLABLE COST	-	-	-	-	II/a
- Contributions to / (from) Capital Reserves: - Information of Capital Expenditure - Financing of Capital Expenditure - Information of Capital Expenditure - In	(40)	NET COST OF SERVICE	-	15	(15)	-	n/a
- Contributions to / (from) Capital Reserves: - Information of Capital Expenditure - Financing of Capital Expenditure - Information of Capital Expenditure - In	_	Contributions to / (from) Farmarked Reserves	1 _ 1				n/a
- Financing of Capital Expenditure - Provision for Repayment of External Loans - Contribution to / (from) General Balances			_			_	n/a
- Provision for Repayment of External Loans - Ontribution to / (from) General Balances - N/2 - TOTAL APPROPRIATIONS N/2 (40) TOTAL NET EXPENDITURE - 15 (15) - N/2 OTHER VARIATIONS IN LEVEL OF EXPENDITURE Strategic budget - agreed pressures / service demands Strategic budget - agreed additional income / savings Other resource changes Pay inflation met by departments (15)	-		-			-	n/a
TOTAL APPROPRIATIONS	-	Provision for Repayment of External Loans	-			-	n/a
(40) TOTAL NET EXPENDITURE OTHER VARIATIONS IN LEVEL OF EXPENDITURE Strategic budget - agreed pressures / service demands Strategic budget - agreed additional income / savings Other resource changes Pay inflation met by departments (15) (15) - n/a £000's	-		-				n/a
OTHER VARIATIONS IN LEVEL OF EXPENDITURE Strategic budget - agreed pressures / service demands - Strategic budget - agreed additional income / savings - Other resource changes - Pay inflation met by departments (15	-	TOTAL AFFROFRIATIONS	-				11/a
Strategic budget - agreed pressures / service demands	(40)	TOTAL NET EXPENDITURE	-	15	(15)	-	n/a
Strategic budget - agreed additional income / savings - Strategic budget - agreed additional income / savin	* OTHER VA	RIATIONS IN LEVEL OF EXPENDITURE				1	£000's
Dther resource changes Pay inflation met by departments (15	Strategic bud	get - agreed pressures / service demands					
Dther resource changes Pay inflation met by departments (15							
Dther resource changes Pay inflation met by departments (15							
Dther resource changes Pay inflation met by departments (15							
Dther resource changes Pay inflation met by departments (15							-
Other resource changes Pay inflation met by departments (15	Strategic bud	get - agreed additional income / savings					
Other resource changes Pay inflation met by departments (15							
Other resource changes Pay inflation met by departments (15							
Other resource changes Pay inflation met by departments (15							
Other resource changes Pay inflation met by departments (15							
Other resource changes Pay inflation met by departments (15							
Other resource changes Pay inflation met by departments (15							_
(15							
	Pay inflation	met by departments					(15)
							//=
TOTAL OTHER VARIATIONS IN RESOURCE (15							(15)
l	TOTAL OTH	ER VARIATIONS IN RESOURCE					(15)

HEALTH, WELLBEING & ADULTS HOUSING ASSESSMENT & SOLUTIONS SERVICE DEVELOPMENT

COST CENTRE: C1444Q

	T	ORIGINAL	Variations	in Laval of	ODICINIAL	
FORECAST		BUDGET	Variations Expenditu		ORIGINAL BUDGET	%
2019/20	DESCRIPTION	2019/20	Inflation	* Other	2020/21	CHANGE
2013/20	BEGORII HOR	(A)	(B)	(C)	(D)	(E)
£000's		£000's	£000's	£000's	£000's	%
-	Employees	102	2	(104)	-	(100)
-	Premises related expenditure	-		` '	-	n/a
-	Supplies and Services	55		(55)	-	(100)
-	Third Party Payments	-			-	n/a
-	Transfer Payments	-			-	n/a
-	Transport related expenditure	-			-	n/a
_	Recharges from other services	16		(16)	-	(100)
-	TOTAL EXPENDITURE	173	2	(175)	-	(100)
_	Government Grants	(91)		91	_	(100)
_	Other Grants, reimbursements and contributions	(0.)		٥.	_	n/a
_	Customer and Client Receipts	_			_	n/a
-	Interest Receivable	-			_	n/a
-	Recharges to other services	(76)		76	-	(100)
_	TOTAL INCOME	(167)	_	167	_	(100)
	TOTAL INCOME	(101)		101	_	(100)
_	NET CONTROLLABLE COST	6	2	(8)	_	(100)
	33111101111111111111111111111111111	U	2	(0)		(100)
-	Capital Charges	-			-	n/a
-	Intangible Charges	-			-	n/a
-	REFCUS	-			-	n/a
-	Corporate support services bought in	-			-	n/a
-	TOTAL UNCONTROLLABLE COST	-	-	-	_	n/a
	<u> </u>					
-	NET COST OF SERVICE	6	2	(8)	-	(100)
_	Contributions to / (from) Earmarked Reserves				_	n/a
_	Contributions to / (from) Capital Reserves:	_ [_	n/a
_	Financing of Capital Expenditure	_			_	n/a
_	Provision for Repayment of External Loans	_			_	n/a
-	Contribution to / (from) General Balances	-			-	n/a
-	TOTAL APPROPRIATIONS	-	-	-	-	n/a
1						
-	TOTAL NET EXPENDITURE	6	2	(8)	-	(100)
* OTHER VA	RIATIONS IN LEVEL OF EXPENDITURE					£000's
	dget - agreed pressures / service demands					£000 S
Strategic buc	iget - agreed pressures / service demands					
Strategic bud	lget - agreed additional income / savings					
1						
1						
Other reserve	oo changos					-
Other resour	<u>ce cnanges</u> met by departments					(2)
Transfer of h	udget to Temporary Accommodation and Housing S	Solutions (HW/	. 7)			(2) (6)
Tanoici oi b	augusta Tomporary Accommodation and Housing C	20.000013 (1100 4	,			(0)
1						
						(8)
TOTAL OTH	ER VARIATIONS IN RESOURCE					(8)

HEALTH, WELLBEING & ADULTS HOUSING ASSESSMENT & SOLUTIONS HOUSING NEEDS DIRECTORATE

COST CENTRE: C1446Q

		ORIGINAL	Variations	in Lovel of	ORIGINAL	
FORECAST		BUDGET	variations Expenditu		BUDGET	%
2019/20	DESCRIPTION	2019/20	Inflation	* Other	2020/21	CHANGE
		(A)	(B)	(C)	(D)	(E)
£000's	Employees	£000's	£000's	£000's	£000's	%
	Premises related expenditure	-			-	n/a
-	Supplies and Services	-		(388)	(388)	n/a
-	Third Party Payments	-			-	n/a
-	Transfer Payments Transport related expenditure	_			-	n/a n/a
=	Recharges from other services	-		ı	ı	n/a
1	TOTAL EXPENDITURE	23	-	(388)	(365)	(1,687)
-	Government Grants	-			-	n/a
-	Other Grants, reimbursements and contributions	-			-	n/a
-	Customer and Client Receipts Interest Receivable	-			-	n/a n/a
2	Recharges to other services	(21)			(21)	-
2		(21)	-	-	(21)	-
		· · · ·				
3	NET CONTROLLABLE COST	2	-	(388)	(386)	(19,400)
99	Capital Charges	99		(22)	77	(22)
-	Intangible Charges	-		17	17	n/a
	REFCUS	2,900		- (40)	2,900	- (5)
	Corporate support services bought in	796		(43)	753	(5)
3,795	TOTAL UNCONTROLLABLE COST	3,795	-	(48)	3,747	(1)
3,798	NET COST OF SERVICE	3,797	-	(436)	3,361	(11)
_	Contributions to / (from) Earmarked Reserves	1			_	n/a
_	Contributions to / (from) Capital Reserves:	-			-	n/a
-	Financing of Capital Expenditure	-			-	n/a
-	Provision for Repayment of External Loans Contribution to / (from) General Balances	-			-	n/a n/a
-	TOTAL APPROPRIATIONS	-	-	-	-	n/a
3 708	TOTAL NET EXPENDITURE	3,797	_	(436)	3,361	(11)
3,730	TOTAL NET EXICENSITIONS	0,737		(400)	3,301	
	RIATIONS IN LEVEL OF EXPENDITURE					£000's
Strategic bud	get - agreed pressures / service demands					
						-
Strategic bud	get - agreed additional income / savings					
						-
Other resource						
	Public Health funding					(388)
	Capital Charges ntangible Charges					(<mark>22</mark>) 17
Movement in	corporate charges (SeRCOP) and Internal Recharg	jes				(43)
						(436)
TOTAL OT:	ED VADIATIONS IN DECOURSE					/400
IOTAL OTH	ER VARIATIONS IN RESOURCE					(436)

HEALTH, WELLBEING & ADULTS HOUSING NEED TEMPORARY ACCOMMODATION AND HOUSING SOLUTIONS

COST CENTRE: C1448Q

	I	LODICINIAL	\	:	ODICINAL	
FORFOAGE		ORIGINAL BUDGET		in Level of	ORIGINAL	0/
FORECAST	DECORPTION		Expenditu		BUDGET	%
2019/20	DESCRIPTION	2019/20	Inflation	* Other	2020/21	CHANGE
		(A)	(B)	(C)	(D)	(E)
£000's		£000's	£000's	£000's	£000's	%
852	Employees	795	16	230	1,041	31
9,805	Premises related expenditure	11,007		10,186	21,193	93
134	Supplies and Services	135		-	135	_
	Third Party Payments	10,595		(10,205)	390	(96
	Transfer Payments	-		(::,=::)	_	n/a
	Transport related expenditure	_		_	_	n/a
	Recharges from other services	(85)			(85)	-
		1 1		-	` '	
21,140	TOTAL EXPENDITURE	22,447	16	211	22,674	1
(4.543)	Government Grants	(4,343)		-	(4,343)	-
\ ' ' /	Other Grants, reimbursements and contributions	(47)		-	(47)	_
, ,	Customer and Client Receipts	(19,392)		651	(18,741)	(3
(17,100)	Interest Receivable	(10,002)		001	(10,141)	n/a
(03)	Recharges to other services	(93)		(202)	(206)	
		` '		(203)	(296)	218
(21,849)	TOTAL INCOME	(23,875)	-	448	(23,427)	(2
	1					
(709)	NET CONTROLLABLE COST	(1,428)	16	659	(753)	(47
		. '1				
-	Capital Charges	-			-	n/a
-	Intangible Charges	_			-	n/a
_	REFCUS	-			_	n/a
_	Corporate support services bought in	_			_	n/a
	TOTAL UNCONTROLLABLE COST					
-	TOTAL UNCONTROLLABLE COST	-	-	-	-	n/a
(700)	NET COOT OF SERVICE	(4.400)	40	050	(750)	/47
(709)	NET COST OF SERVICE	(1,428)	16	659	(753)	(47
_	Contributions to / (from) Earmarked Reserves				_ 1	n/a
-		-			-	
-	Contributions to / (from) Capital Reserves:	-			-	n/a
-	Financing of Capital Expenditure	-			-	n/a
-	Provision for Repayment of External Loans	-			-	n/a
-	Contribution to / (from) General Balances	-			-	n/a
-	TOTAL APPROPRIATIONS	-	-	-	-	n/a
(700)		(4.400)	10	252	(===)	
(709)	TOTAL NET EXPENDITURE	(1,428)	16	659	(753)	(47
* OTHER VA	RIATIONS IN LEVEL OF EXPENDITURE				ſ	£000's
	Iget - agreed pressures / service demands					20003
	ding support to UASC population					87
Elevible Hem	elessness Support Grant					325
LIEVINIE LIOITI	lelessiless Support Grant					320
						4
0	1 1 1 1 1 1 1 1 1 1 1 1 1 1 1 1 1 1 1 1					412
Strategic bud	lget - agreed additional income / savings					
					ŀ	_
Other resource	ce changes				ŀ	
		nia (CEE 1.6)				257
	of prior year savings to Adults (HW 1.3) and Childre	ə (∪F⊑ 1.0)				257
	met by departments					(16
i ransier of b	udget from Service Development (HW 4.5)					6
						2:-
					}	247
TOTAL OTH	ER VARIATIONS IN RESOURCE					659

HEALTH, WELLBEING & ADULTS S HOUSING ASSESSMENT & SOLUTIONS GARAGE COMMERCIAL AND MISCELLANEOUS PROPERTIES INCOME

COST CENTRE: C1464Q

| ### Examples Figure % CHANGE (E) % n/a (40) - n/a n/a n/a - (31) n/a n/a - n/a |
|--|--|
| ### Examples Company C | (E) % n/a (40) - n/a n/a n/a - (31) n/a n/a n/a n/a |
| - Employees 75 Premises related expenditure 129 (51) 78 16 Supplies and Services 37 - Third Party Payments | n/a (40) - n/a n/a n/a - (31) n/a - n/a |
| 75 Premises related expenditure 129 (51) 78 16 Supplies and Services 37 37 - Third Party Payments - - - - Transfer Payments - - - - Transport related expenditure - - - - Recharges from other services 1 1 1 91 TOTAL EXPENDITURE 167 - (51) 116 - Government Grants - - - - - Other Grants, reimbursements and contributions - - - (138) Customer and Client Receipts (220) (220) - Interest Receivable - - - - Recharges to other services - - - | (40) - n/a n/a n/a - (31) n/a - n/a |
| 16 Supplies and Services 37 37 - Third Party Payments - - - Transfer Payments - - - Transport related expenditure - - - Recharges from other services 1 1 91 TOTAL EXPENDITURE 167 - (51) 116 - Government Grants - - - - - Other Grants, reimbursements and contributions - - - (138) Customer and Client Receipts (220) (220) - Interest Receivable - - - - Recharges to other services - - - | - n/a
n/a
n/a
n/a
- (31)
n/a
n/a |
| - Transfer Payments | n/a
n/a
-
(31)
n/a
n/a
-
n/a |
| - Transport related expenditure - Recharges from other services 1 1 1 1 1 1 1 1 1 1 1 1 1 1 1 1 1 1 1 | n/a
-
(31)
n/a
n/a
-
n/a |
| - Recharges from other services 1 1 91 TOTAL EXPENDITURE 167 - (51) 116 - Government Grants - - - - - Other Grants, reimbursements and contributions - - - - (138) Customer and Client Receipts (220) (220) (220) - Interest Receivable - - - - Recharges to other services - - - | -
(31)
n/a
n/a
-
n/a |
| 91 TOTAL EXPENDITURE 167 - (51) 116 - Government Grants | n/a
n/a
-
n/a |
| - Other Grants, reimbursements and contributions - (138) Customer and Client Receipts (220) - Interest Receivable - Recharges to other services | n/a
-
n/a |
| (138) Customer and Client Receipts (220) Interest Receivable Recharges to other services | -
n/a |
| - Interest Receivable Recharges to other services | n/a |
| | |
| (120) TOTAL INCOME | n/a |
| (138) TOTAL INCOME (220) (220) | - |
| (47) NET CONTROLLABLE COST (53) - (51) (104) | 96 |
| Control Observed | , |
| - Capital Charges - Intangible Charges | n/a
n/a |
| - REFCUS | n/a |
| - Corporate support services bought in | n/a |
| - TOTAL UNCONTROLLABLE COST | n/a |
| (47) NET COST OF SERVICE (53) - (51) (104) | 96 |
| | |
| - Contributions to / (from) Earmarked Reserves | n/a |
| - Contributions to / (from) Capital Reserves: Financing of Capital Expenditure | n/a
n/a |
| - Provision for Repayment of External Loans | n/a |
| - Contribution to / (from) General Balances | n/a |
| - TOTAL APPROPRIATIONS | n/a |
| (47) TOTAL NET EXPENDITURE (53) - (51) (104) | 96 |
| _ | 00001 |
| * OTHER VARIATIONS IN LEVEL OF EXPENDITURE Strategic budget - agreed pressures / service demands | £000's |
| Strategie Budget - ugreed pressures / service demands | |
| | |
| | |
| | - |
| Strategic budget - agreed additional income / savings | (54) |
| Review of Housing and Homelessness services | (51) |
| | |
| | |
| | |
| | |
| Other recourse shares | (51) |
| Other resource changes | |
| | |
| | |
| | |
| | |
| | |
| | - |
| TOTAL OTHER VARIATIONS IN RESOURCE | (51) |

PLACE

CONTENTS

		Page
DEPARTM	ENT OVERVIEW	PLS1
DEPARTM	ENT SUMMARY	PLS2
DEPARTM	ENT SUBJECTIVE SUMMARY	PLS3
DIVISION A	ND SERVICE REVENUE BUDGETS	
PLACE DIR	ECTORATE SUMMARY Place Directorate Summary Directorate Development BxB Design & Feasibility Development BxB Directorate	PL 1.1 PL 1.2 PL 1.3 PL 1.4 PL 1.5 PL 1.6
PUBLIC RE	ALM Public Realm Summary Parking Infrastructure Highways Waste Parking Public Protection Partnership & Intelligence Support Licensing Neighbourhood Operations Community Safety Management Independent Travel Service Croydon Transport Service Public Realm Management	PL 2.1 PL 2.2 PL 2.3 PL 2.4 PL 2.5 PL 2.6 PL 2.7 PL 2.8 PL 2.9 PL 2.10 PL 2.11 PL 2.12 PL 2.13
GROWTH E	EMPLOYMENT AND REGNERATION Economic Growth Summary Employment & Investment Adult Learning Employment & Skills Delivery Homes & School Improvement Regeneration & Partnership Council Homes, Districts and Regeneration Directorate	PL 3.1 PL 3.2 PL 3.3 PL 3.4 PL 3.5 PL 3.6 PL 3.7 PL 3.8
CROYDON	CULTURE Croydon Culture Summary Active Lifestyle Libraries and Culture Museums and Culture Culture Growth	PL 4.1 PL 4.2 PL 4.3 PL 4.4 PL 4.5 PL 4.6
CROYDON	GROWTH ZONE Croydon Growth Zone Summary	PL 5.1 PL 5.2
PLANNING	AND STRATEGIC TRANSPORT Planning Summary Building Control Development Management Spatial Planning Transport	PL 6.1 PL 6.2 PL 6.3 PL 6.4 PL 6.5 PL 6.6
HOMES AN	ID SOCIAL INVESTMENT Homes And Social Investment Summary Facilities Management Asset Management And Estate	PL 7.1 PL 7.2 PL 7.3 PL 7.4
VIOLENCE	REDUCTION NETWORK SUMMARY Violence Reduction Network Summary Violence Reduction Network Management Partnership and Intelligence Support	PL 8.1 PL 8.2 PL 8.3 PL 8.4

KEY SERVICE TARGETS / PRIORITIES FOR 2020/21

Across all areas is the cross cutting theme to better manage demand and promote more efficient and targeted service delivery. The priorities are to:

1)Increase the supply of appropriate homes in the borough through the Council's Development Company and by working in partnership with developers and registered providers - key projects will be Taberner House, College Green & Fairfield alls d quick-win smaller sites packages. 2)Creating district centres that are vibrant, well-used places where people and businesses want to be - delivering key initiatives in Thornton Health, Ashburton, South Norwood, and New Addington plus developing new initiatives in areas such as Norbury, and Purley.

3)Deliver joined-up licensing and hands on enforcement activity on and off our estates which keeps the streets clean and people safe including licensing private landlords to ensure that residents can be assured of minimum standards of rented accommodation.

4)Deliver high quality Planning and Building Control services which respond quickly and appropriately to meet the needs of developers and homeowners.

5)Use our statutory powers to enable growth, development and investment as well as use them to retain heritage assets and preserve the uniqueness of the borough.

6)Work with regional and central government around devolution deals to unlock investment and growth, particularly through the Croydon

6)Work with regional and central government around devolution deals to unlock investment and growth, particularly through the Croydon Growth Zone.

7)Deliver key projects in the metropolitan centre, working with partners including Transport for London, Croydon Local Partnership, the Metropolitan Police, Croydon BID and others to ensure the centre remains a safe, usable and a vibrant destination for visitors which is attractive to investors now and in the future.

8)Drive out improvements, efficiencies and added value from our waste, recycling, green spaces, leisure and highways contracts exploring new service models and ways of working.

9)Deliver a job brokerage service which links unemployed and under-employed residents into the jobs created through regeneration, investment and growth.

FINANCIAL PERFORMANCE

COST CENTRE: C1100N

DESCRIPTION	ACTUAL	ORIGINAL	FORECAST	BUDGET	%
	2018/19	2019/20	2019/20	2020/21	CHANGE
	£000	£000	£000	£000	%
Employees	39,277	38,532	38,061	43,661	13
Premises related expenditure	43,000	17,575	17,380	14,351	(18)
Supplies and Services	34,674	34,201	36,792	39,538	16
Third Party Payments	2,812	5,634	4,804	6,395	14
Transfer Payments	272	271	400	271	-
Transport related expenditure	12,163	10,553	11,567	11,601	10
Capital Charges	13,747	16,289	16,281	19,268	18
Intangible Charges	-	6	6	224	3,633
REFCUS	-	27,330	27,330	330	(99)
Corporate support services bought in	16,354	15,411	15,060	(1,198)	(108)
Recharges from other services	858	6,262	6,151	6,555	. 5
TOTAL EXPENDITURE	163,157	172,064	173,833	140,996	(19)
Government Grants	(8,861)	(6,107)	(6,228)	(6,207)	2
Other Grants, reimbursements and contributions	(14,380)	(4,659)	(4,553)	(3,587)	(23)
Customer and Client Receipts	(41,935)	(40,575)	(42,775)	(54,368)	34
Interest Receivable	(58)	- 1	-	-	n/a
Recharges to other services	(32,595)	(16,672)	(16,151)	(15,337)	(8)
TOTAL INCOME	(97,829)	(68,013)	(69,706)	(79,499)	14
NET EXPENDITURE	65,328	104,051	104,127	61,497	(41)
	55,5=5	,	,		(**)
Contributions to / (from) Reserves	-	-	-	-	n/a
CURRENT BUDGET	72,621		104,050		
TOTAL VARIANCE FROM BUDGET- Over/(Under)	(7,293)		77		

TOP FINANCIAL RISKS 2020/21

1)The Place department generates significant levels of income, particularly within the Planning and Strategic Transport division and Public Realm division. These are sensitive to changes in external conditions which can be difficult to predict and shortfalls in income could result in budget pressures. 2)The Homes and Social Investment directorate also has a target to deliver investment income, which brings significant risks as this is dependent on investment opportunities outside of the control of the Council.

3)Croydon Council is a member of the South London Waste Partnership, which contracts with Veolia and Viridor to provide waste collection and disposal services. As the population of the Borough grows, this creates additional costs pressures due to the costs of disposal. This has received growth of £2.5m in the 2020/2021 financial year to cover this demand increase.

4)The Place department includes the provision of SEN Transport, which is a demand led service providing transport for adults, young people and children. It is difficult to predict the future demand for services which has resulted in unbudgeted cost pressures to manage. This has received growth of £2m in the 2020/2021 financial year to cover this demand increase.

PLACE DEPARTMENT SUMMARY

CABINET MEMBER

Councillor Stuart King (Job Share)	Cabinet Member for Environment, Transport and Regeneration
Councillor Alison Butler	Cabinet Member for Homes and Gateway Services
Councillor Stuart Collins	Cabinet Member for Clean Green Croydon
Councillor Hamida Ali	Cabinet Member for Safer Croydon and Communities
Councillor Paul Scott (Job Share)	Cabinet Member for Environment, Transport and Regeneration
Councillor Manju Shahul-Hameed	Cabinet Member for Economy and Jobs
Councillor Oliver Lewis	Cabinet Member for Culture, Leisure & Sport
Councillor Alisa Flemming	Cabinet Member for Children, Young People & Learning

DEPARTMENT MANAGEMENT TEAM

		
NAME	TITLE	TEL. EX.
Shifa Mustafa	Executive Director of Place (Directorate & Development)	47575
Steve lles	Director - Public Realm	52821
Stephen Tate	Director - Growth, Employment and Regeneration and Growth Zone	46446
Paula Murray	Director - Croydon Culture	47117
Heather Cheesbrough	Director - Planning & Strategic Transport	65599
Sarah Hayward	Director - Violence Reduction Network	62176
Ozay Ali (interim)	Director - Homes and Social Investment	62296

COST	
CENTRE	DIVISION
C1100P	Place Directorate
C1110P	Public Realm
C1160P	Growth Employment and Regeneration
C1114P	Croydon Culture
C1116P	Croydon Growth Zone
C1120P	Planning
C1150P	Homes And Social Investment
C1130P	Violence Reduction Network

MOVEMENT IN SERVICE NET EXPENDITURE

		ORIGINAL	Variations	in Level of	ORIGINAL	
FORECAST		BUDGET	Expendit	ture on (A)	BUDGET	%
2019/20	DIVISION	2019/20	Inflation	Other	2020/21	CHANGE
		(A)	(B)	(C)	(D)	(E)
£000's		£000's	£000's	£000's	£000's	%
(74)	Place Directorate	(124)	19	105	-	(100)
55,034	Public Realm	54,649	236	(7,839)	47,046	(14)
2,638	Growth Employment and Regeneration	2,799	125	(34)	2,890	3
7,403	Croydon Culture	7,101	66	3,074	10,241	44
27,060	Croydon Growth Zone	27,060	8	(27,058)	10	(100)
1,294	Planning	1,870	85	(187)	1,768	(5)
10,773	Homes And Social Investment	10,696	69	(13,629)	(2,864)	(127)
-	Violence Reduction Network	0	48	2,358	2,406	n/a
104,127	TOTAL NET SPEND	104,051	656	(43,210)	61,497	(41)

STAFF ESTABLISHMENT NUMBERS

OTAL ESTABLISHMENT NOMBERS			
	ORIGINAL	ORIGINAL	CHANGE
DIVISION	BUDGET	BUDGET	IN
	2019/20	2020/21	FTE
	FTE STAFF	FTE STAFF	FTE STAFF
Place Directorate	1.0	7.0	6.0
Public Realm	543.0	491.1	(51.9)
Growth Employment and Regeneration	117.7	118.2	0.5
Croydon Culture	84.5	84.5	-
Croydon Growth Zone	6.0	9.2	3.2
Planning	106.3	117.1	10.8
Homes And Social Investment	83.4	89.0	5.6
Violence Reduction Network	-	85.7	85.7
TOTAL FTE STAFF	941.9	1,001.8	59.9

STAFF ESTABLISHMENT NUMBERS - REASONS FOR VARIATIONS

Place Directorate - Transfer of Executive Support staff from business support to service specific area. +6
Public Realm - Reduction in Grounds Maintenance Staff FTE upon completion and review of the new insourced service and to take into account seasonality. -35

Public Realm - Transfer of Staff to new Violence Reduction Network -47.4

Public Realm - Additional staff within Independent Travel Service on insourcing of operations. +24.6

Violence Reduction Network - Transfer of staff from Various Departments to resource new VRN department +85.7

Planning - Development Management Additional Staff due to increased demand for planning applications +5

Planning - Spatial Planning staff charged to capital/s106 previously not included in establishment +5.2

Growth Employment and Regeneration - deletion of Director of Economic Growth post -1

Growth Employment and Regeneration -Regneration and Partnerships, staff charged to capital previously not included in establishment +1.5

FORECAST 2019/20 EDGCRIPTION 2019/20 Inflation **Other (A) (A) (B) (C) (C) (C) (B) (C) (C) (C) (C) (C) (C) (C) (C) (C) (C			ORIGINAL	Variations	in I evel of	ORIGINAL	
2019/20 DESCRIPTION 2019/20 Inflation (A) (B) (B) (C) (D) (E) (D) (E) (D) (E) (D) (E) (E) (D) (E) (E) (D) (E) (E) (D) (E) (E) (E) (E) (E) (E) (E) (E) (E) (E	FORECAST					_	%
COO0'S COO0'S COO0'S COOO'S C		DESCRIPTION					CHANGE
\$\frac{\text{pot00's}}{38,061} Employees \$\frac{\text{s000's}}{38,061} Employees \$\frac{\text{38}}{38,061} Employees \$\frac{\text{38}}{38,061} Employees \$\frac{\text{38}}{36,792} \$\text{39} \$\frac{\text{336}}{36,792} \$\text{306} \$\text{336} \$\text{34} \$\text{35} \$\text{34} \$34				(B)	(C)	(D)	
17,380 Premises related expenditure 17,575 - (3,224) 14,351 36,792 Supplies and Services 34,201 - 5,337 39,538 4,804 Third Party Payments 5,634 - 761 6,395 400 Transfer Payments 271 271 1,565 271 1,567 271 1,567 271 1,567 271 1,567 271 1,567 271 1,567 271 1,560 271 271 271 271 271 271 271 1,567 271	£000's						٠, ,
36,792 Supplies and Services 34,201 - 5,337 39,538 4,804 Third Party Payments 5,634 - 761 6,395 4,000 Transfer Payments 271 271 11,567 Transport related expenditure 10,553 - 1,048 11,601 6,155 6,151 Transport related expenditure 10,553 - 1,048 11,601 6,155 6,151 Recharges from other services 6,262 - 293 6,555 115,156 TOTAL EXPENDITURE 113,028 770 8,573 122,371 (6,228) Government Grants (6,107) - (100) (6,207) (4,553) (4,553) (4,553) (4,553) (4,555) (115) (13,678) (54,368) (10,4775) (10,177) (10,1772) (3,887) (42,775) (2) (2) (2) (2) (2) (2) (2) (2) (2) (2)	38,061	Employees	38,532	770	4,359	43,661	13
4,804 Third Party Payments 5,834 - 761 6,395 400 Transfer Payments 271 - 271 11,567 Transport related expenditure 10,553 - 1,048 11,601 6,151 Recharges from other services 6,262 - 293 6,555 115,156 TOTAL EXPENDITURE 113,028 770 8,573 122,371 (6,228) Government Grants (6,107) - (100) (6,207) (4,553) Other Grants, reimbursements and contributions (4,659) - 1,072 (3,587) (42,775) Customer and Client Receipts (40,675) (115) (13,678) (54,368) Interest Receivable (16,672) - 1,335 (15,337) (69,706) TOTAL INCOME (68,013) (115) (11,371) (79,499) 45,450 NET CONTROLLABLE COST 45,015 655 (2,798) 42,872 16,281 Capital Charges 16,289 - 2,979 19,268 6	17,380	Premises related expenditure	17,575	-	(3,224)	14,351	(18)
400 Transfer Payments 271 - 271 11,567 Transport related expenditure 10,553 - 1,048 11,601 6,151 Recharges from other services 6,262 - 293 6,555 115,156 TOTAL EXPENDITURE 113,028 770 8,573 122,371 (6,228) Government Grants (6,107) - (100) (6,207) (4,553) Other Grants, reimbursements and contributions (4,659) - 1,072 (3,587) (42,775) Customer and Client Receipts (40,575) (115) (13,678) (54,368) Interest Receivable - (16,151) Recharges to other services (16,672) - 1,335 (15,337) (69,706) TOTAL INCOME (68,013) (115) (11,371) (79,499)	36,792	Supplies and Services	34,201	-	5,337	39,538	16
11,567 Transport related expenditure	4,804	Third Party Payments	5,634	-	761	6,395	14
6,151 Recharges from other services 6,262 - 293 6,555 115,156 TOTAL EXPENDITURE 113,028 770 8,573 122,371 (6,228) Government Grants (6,107) - (100) (6,207) (4,553) Other Grants, reimbursements and contributions (4,659) - 1,072 (3,587) (4,2775) Customer and Client Receipts (40,575) (115) (13,678) (54,368) Interest Receivable (16,151) Recharges to other services (16,672) - 1,335 (15,337) (69,706) TOTAL INCOME (68,013) (115) (11,371) (79,499) 45,450 NET CONTROLLABLE COST 45,015 655 (2,798) 42,872 16,281 Capital Charges 16,289 - 2,979 19,268 intangible Charges 6 218 224 3,6 15,060 Corporate support services bought in 15,411 - (16,609) (1,198) (1,198) 58,677 TOTAL UNCONTROLLABLE COST 59,036 - (40,412) 18,625 (104,127) NET COST OF SERVICE 104,051 655 (43,209) 61,497 (1,498)	400		271	-	-	271	-
115,156 TOTAL EXPENDITURE	11,567	Transport related expenditure	10,553	-	1,048	11,601	10
(6,228) Government Grants (4,553) Other Grants, reimbursements and contributions (4,553) Other Grants, reimbursements and contributions (42,775) Customer and Client Receipts (40,575) (115) (13,678) (54,368) Interest Receivable (16,151) Recharges to other services (16,672) - 1,335 (15,337) (69,706) TOTAL INCOME (68,013) (115) (11,371) (79,499) 45,450 NET CONTROLLABLE COST 45,015 655 (2,798) 42,872 16,281 Capital Charges 6 Intangible Charges 6 Intangible Charges 7 6 - 218 224 3,6 115,060 Corporate support services bought in 15,411 - (16,609) (1,198) (1	6,151	Recharges from other services	6,262	-	293	6,555	5
(4,553) Other Grants, reimbursements and contributions (4,659) - 1,072 (3,587) (42,775) (415) (13,678) (54,368) (54,368) (54,368) - 1,072 (3,587) (42,775) (115) (13,678) (54,368) - 2,68 - 2,68 - 3,335 (15,337) (54,368) - 1,035 (15,337) (69,706) TOTAL INCOME (68,013) (115) (11,371) (79,499) (79,499) 45,450 NET CONTROLLABLE COST 45,015 655 (2,798) 42,872 16,281 Capital Charges 6 - 2,18 224 3,6 6 Intangible Charges 6 - 2,18 224 3,6 27,330 REFCUS 27,330 - (27,000) 330 (15,060) (1,198) (1 58,677 TOTAL UNCONTROLLABLE COST 59,036 - (40,412) 18,625 (0 104,127 NET COST OF SERVICE 104,051 655 (43,209) 61,497 (0 - Contributions to / (from) Earmarked Reserves	115,156	TOTAL EXPENDITURE	113,028	770	8,573	122,371	8
(42,775) Customer and Client Receipts (40,575) (115) (13,678) (54,368) - Interest Receivable - - - - - - (69,706) TOTAL INCOME (68,013) (115) (11,371) (79,499) 45,450 NET CONTROLLABLE COST 45,015 655 (2,798) 42,872 16,281 Capital Charges 16,289 - 2,979 19,268 6 Intangible Charges 6 - 218 224 27,330 REFCUS 27,330 - (27,000) 330 (1,198)	(6,228)	Government Grants	(6,107)	-	(100)	(6,207)	2
Interest Receivable	(4,553)	Other Grants, reimbursements and contributions	(4,659)	-	1,072	(3,587)	(23)
(16,151) Recharges to other services (16,672) - 1,335 (15,337) (69,706) TOTAL INCOME (68,013) (115) (11,371) (79,499) 45,450 NET CONTROLLABLE COST 45,015 655 (2,798) 42,872 16,281 Capital Charges 16,289 - 2,979 19,288 6 Intangible Charges 6 - 218 224 3,6 27,330 REFCUS 27,330 - (27,000) 330 (27,000) 330 (15,600) (1,198) (1 58,677 TOTAL UNCONTROLLABLE COST 59,036 - (40,412) 18,625 (1 104,127 NET COST OF SERVICE 104,051 655 (43,209) 61,497 (1 - Contributions to / (from) Capital Reserves: - - - - - - Financing of Capital Expenditure - - - - - - - Provision for Repayment of External Loans -	(42,775)	Customer and Client Receipts	(40,575)	(115)	(13,678)	(54,368)	34
(69,706) TOTAL INCOME (68,013) (115) (11,371) (79,499)	-		-	-	-	-	n/a
45,450 NET CONTROLLABLE COST	(16,151)	Recharges to other services	(16,672)	-	1,335	(15,337)	(8)
16,281 Capital Charges 16,289 - 2,979 19,268 6 Intangible Charges 6 - 218 224 3,6 27,330 REFCUS 27,330 - (27,000) 330 (27,000) (27,00	(69,706)	TOTAL INCOME	(68,013)	(115)	(11,371)	(79,499)	17
16,281 Capital Charges 16,289 - 2,979 19,268 6 Intangible Charges 6 - 218 224 3,6 27,330 REFCUS 27,330 - (27,000) 330 (27,000) (27,00							
104,127 TOTAL NET EXPENDITURE 104,051 655 (43,209) 61,497 (12,200) (12,200) (12,200) (12,200) (13,209) (14,2	45,450	NET CONTROLLABLE COST	45,015	655	(2,798)	42,872	(5)
104,127 TOTAL NET EXPENDITURE 104,051 655 (43,209) 61,497 (12,200) (12,200) (12,200) (12,200) (13,209) (14,2	10.004	lo	10.000		0.070	40.000	
27,330 REFCUS 27,330 - (27,000) 330 (1,198)			· · · · · · · · · · · · · · · · · · ·	-	,		18
15,060 Corporate support services bought in 15,411 - (16,609) (1,198) (1,58,677 TOTAL UNCONTROLLABLE COST 59,036 - (40,412) 18,625 (40,412) 18,625 (40,412) 18,625 (40,412) 18,625 (40,412) 18,625 (40,412) 18,625 (40,412) 18,625 (40,412) 18,625 (40,412) 18,625 (40,412) 18,625 (40,412) 18,625 (40,412) 18,625 (40,412) 18,625 (40,412) 18,625 (40,412) 18,625 (40,412) 18,625 (40,412) 18,625 (40,412) 18,625 (40,412) (40,412) (40,412) 61,497 (40,412) (40,			_	-	_		3,633
Total Uncontrollable Cost 59,036 - (40,412) 18,625 (104,127 NET COST OF SERVICE 104,051 655 (43,209) 61,497 (104,127 NET COST OF SERVICE 104,051 655 (43,209) 61,497 (104,127 Contributions to / (from) Capital Reserves:					V 1		(99)
104,127 NET COST OF SERVICE						` ' '	(108)
- Contributions to / (from) Earmarked Reserves	58,677	TOTAL UNCONTROLLABLE COST	59,036	-	(40,412)	18,625	(68)
- Contributions to / (from) Earmarked Reserves	104,127	NET COST OF SERVICE	104,051	655	(43,209)	61,497	(41)
- Contributions to / (from) Capital Reserves:				l			
- Contributions to / (from) Capital Reserves: - Financing of Capital Expenditure - Provision for Repayment of External Loans - Contribution to / (from) General Balances - TOTAL APPROPRIATIONS - TOTAL NET EXPENDITURE *OTHER VARIATIONS IN LEVEL OF EXPENDITURE *Contribution to / (from) General Balances	-	Contributions to / (from) Earmarked Reserves	-	-	-	-	n/a
- Provision for Repayment of External Loans	_	Contributions to / (from) Capital Reserves:	-	-	-	-	n/a
- Provision for Repayment of External Loans	_		-	-	_	-	n/a
- TOTAL APPROPRIATIONS	-	Provision for Repayment of External Loans	-	-	-	-	n/a
104,127 TOTAL NET EXPENDITURE * OTHER VARIATIONS IN LEVEL OF EXPENDITURE Strategic budget - agreed pressures / service demands Strategic budget - agreed additional income / savings Other resource changes (12,2)	-	Contribution to / (from) General Balances	-	-	-	-	n/a
* OTHER VARIATIONS IN LEVEL OF EXPENDITURE Strategic budget - agreed pressures / service demands Strategic budget - agreed additional income / savings Other resource changes (9,8)	-	TOTAL APPROPRIATIONS	-	-	-	-	n/a
* OTHER VARIATIONS IN LEVEL OF EXPENDITURE Strategic budget - agreed pressures / service demands Strategic budget - agreed additional income / savings Other resource changes (9,8)							
Strategic budget - agreed pressures / service demands 5,9 Strategic budget - agreed additional income / savings (9,8 Other resource changes	104,127	TOTAL NET EXPENDITURE	104,051	655	(43,209)	61,497	(41)
Strategic budget - agreed pressures / service demands 5,9 Strategic budget - agreed additional income / savings (9,8 Other resource changes	* OTHER VA	RIATIONS IN LEVEL OF EXPENDITURE				[£000's
Strategic budget - agreed additional income / savings Other resource changes (12,2)							
Other resource changes (12,2	Strategic bud	get - agreed pressures / service demands					5,900
	Strategic bud	get - agreed additional income / savings					(9,831)
	Other reserve	co changes					(10 004)
	Office resource chariges						(12,221)
TOTAL OTHER VARIATIONS IN RESOURCE (16,1	TOTAL OTH	ER VARIATIONS IN RESOURCE					(16,152)

PLACE PLACE DIRECTORATE SUMMARY

SERVICE DESCRIPTION

The Directorate comprises of the Executive Director associated costs and Development Brick by Brick (BxB).

Directorate is used to charge all administration costs relating to the Place department, such as insurance, legal and training costs, and pension costs relating to past employees. These costs are apportioned between the Place Divisions at the end of the financial year through Interdepartmental charges.

Development BxB Division maximises the Council's ability to act as a developer and generate a financial return to the Council through its relationship with Brick-by-Brick Ltd. Supports the identification and exploration of development opportunities that exist across the borough. Ensures that businesses and residents are able to benefit from regeneration, growth and investment in the borough.

MOVEMENT IN NET EXPENDITURE

COST CENTRE	SERVICE	ORIGINAL BUDGET 2019/20 (A) £000's		in Level of ure on (A) Other (C) £000's	ORIGINAL BUDGET 2020/21 (D) £000's	% CHANGE (E) %
C1100P	Place Directorate	-	-	-	-	n/a
C1106Q	Development BxB	(202)	9	193	-	(100)
C1107Q	Design & Feasibility	(119)	7	112	-	(100)
C1126Q	Development BxB Directorate	197	3	(200)	-	(100)
	TOTAL NET SPEND	(124)	19	105	-	(100)

STAFF ESTABLISHMENT NUMBERS

OTAL EOTABLISHMENT NOMBERS			
	ORIGINAL	ORIGINAL	CHANGE
	BUDGET	BUDGET	IN
SERVICE	2019/20	2020/21	FTE
	FTE STAFF	FTE STAFF	FTE STAFF
Place Directorate	1.0	7.0	6.0
Development	-	-	-
Design & Feasibility	-	-	-
Development Directorate	-	-	-
TOTAL FTE STAFF	1.0	7.0	6.0

PLACE PLACE DIRECTORATE SUMMARY

COST CENTRE: C1100P

Expenditure on (A) BUDGET 2019/20 DeSCRIPTION			ORIGINAL	Variations	in Level of	ORIGINAL	
2019/20 DESCRIPTION	FORECAST						%
E000's E		DESCRIPTION					
53 Employees						(D)	
Premises related expenditure							
1 Supplies and Services				19	(740)		(61)
- Third Party Payments			` '	=	(400)	• •	(CF)
- Transfor Payments			1	-			. ,
Transport related expenditure - - - - - - - -				_	100		
(131) Recharges from other services 63 - (4) 59 (6 (777) TOTAL EXPENDITURE 1,528 19 (6856) 891 (42) - GOVERNMENT Grants (1,522) - 1,292 - (1,00) - Customer and Client Receipits			_	_	_	_	n/a
1,77 TOTAL EXPENDITURE 1,528 19 (656) 891 (42)	(131)		63	-	(4)	59	(6)
Government Grants	(77)	TOTAL EXPENDITURE	1,528	19	(656)	891	(42)
3 Other Grants, reimbursements and contributions 1,292 - 1,292 - 1,000			-		-	-	n/a
- Customer and Client Receipts - - - - - - - - -	3		(1,292)	=	1,292	-	(100)
Recharges to other services	-	Customer and Client Receipts	- '	-	-	-	n/a
3 TOTAL INCOME	-	Interest Receivable	-	-		-	n/a
(14) NET CONTROLLABLE COST	-	Recharges to other services	(655)	-	(293)	(948)	45
- Capital Charges	3	TOTAL INCOME	(1,947)	-	999	(948)	(51)
- Capital Charges							
Intangible Charges	(74)	NET CONTROLLABLE COST	(419)	19	343	(57)	(86)
Intangible Charges	1	0			(0)		(10-1
- REFCUS - Corporate support services bought in 287 - (230) 57 (86 - 107AL UNCONTROLLABLE COST 295 - (238) 57 (81 - 107AL UNCONTROLLABLE COST 295 - (238) 57 (81 - 107AL UNCONTROLLABLE COST 295 - (238) 57 (81 - 107AL UNCONTROLLABLE COST 295 - (238) 57 (81 - 107AL UNCONTROLLABLE COST 295 - (238) 57 (81 - 107AL UNCONTROLLABLE COST 295 - (238) 57 (81 - 107AL UNCONTROLLABLE COST 295 - (238) 57 (81 - 107AL UNCONTROLLABLE COST 295 - (238) 57 (81 - 107AL APPROPRIATIONS			8	-	` '	-	(100)
- Corporate support services bought in 287 - (230) 57 (80 - TOTAL UNCONTROLLABLE COST 295 - (238) 57 (81 (74) NET COST OF SERVICE (124) 19 105 - (100 - Contributions to / (from) Earmarked Reserves - (2011) Contributions to / (from) Earmarked Reserves - (2011) Contributions to / (from) Capital Reserves: - (2011) Contributions to / (from) Capital Reserves: - (2011) Contribution to / (from) General Balances - (2			-	-	-	-	n/a
TOTAL UNCONTROLLABLE COST 295			287	_	(230)	57	
(74) NET COST OF SERVICE					` ′		
- Contributions to / (from) Earmarked Reserves -	_	TOTAL UNCONTROLLABLE COST	293		(236)	57	(01)
- Contributions to / (from) Earmarked Reserves -	(74)	NET COST OF SERVICE	(124)	19	105	_	(100)
- Contributions to / (from) Capital Reserves: - Financing of Capital Expenditure - Provision for Repayment of External Loans - Contribution to / (from) General Balances - TOTAL APPROPRIATIONS - TOTAL APPROPRIATIONS - COTHER VARIATIONS IN LEVEL OF EXPENDITURE **OTHER VARIATIONS IN LEVEL OF EXPENDITURE Strategic budget - agreed pressures / service demands - Cother resource changes Other resource changes - Introduction to / (from) Capital Reserves: - Introduction t	(* ')		(/				(100)
- Financing of Capital Expenditure - Provision for Repayment of External Loans - Provision for Repayment - Provision for Repayment - Provision for Repayment - Provision for Repayment - Provision for Repayment - Provision for Repayment - Provision for Repayment - Provision for Repayment - Provision for Repayment - Provision for Repayment - Provision for Repayment - Provision for Repayment - Provision for Repayment - Provision for Repayment - Provision for Rep	-		-			-	n/a
- Provision for Repayment of External Loans - Contribution to / (from) General Balances - n// - TOTAL APPROPRIATIONS n// (74) TOTAL NET EXPENDITURE (124) 19 105 - (100 *OTHER VARIATIONS IN LEVEL OF EXPENDITURE Strategic budget - agreed pressures / service demands Strategic budget - agreed additional income / savings Other resource changes (19	-		-			-	n/a
- Contribution to / (from) General Balances			-			-	n/a
TOTAL APPROPRIATIONS	-		-			-	n/a
*OTHER VARIATIONS IN LEVEL OF EXPENDITURE Strategic budget - agreed pressures / service demands Strategic budget - agreed additional income / savings Other resource changes (19) 105 - (100) £0000's - (100) £0000's - (100) £0000's £0000's - (100) £0000's £0000's - (100) £0000's £000	_		_			_	
*OTHER VARIATIONS IN LEVEL OF EXPENDITURE Strategic budget - agreed pressures / service demands - Strategic budget - agreed additional income / savings 124 Other resource changes (19		TOTAL AFFRONMATIONS	-		-	-	11/a
Strategic budget - agreed pressures / service demands Strategic budget - agreed additional income / savings Other resource changes (19	(74)	TOTAL NET EXPENDITURE	(124)	19	105	-	(100)
Strategic budget - agreed additional income / savings Other resource changes (19	* OTHER VARI	ATIONS IN LEVEL OF EXPENDITURE					£000's
Other resource changes (19	Strategic budge	et - agreed pressures / service demands					-
Other resource changes (19							
Other resource changes (19							
Other resource changes (19							
Other resource changes (19	1						
Other resource changes (19	Strategic budge	et - agreed additional income / savings				ŀ	124
	S. C. Sgio Budge					ŀ	12-7
	1						
	1						
	Other resource	changes				ŀ	(19)
TOTAL OTHER VARIATIONS IN RESOURCE 105						ŀ	(.0)
TOTAL OTHER VARIATIONS IN RESOURCE 105							
TOTAL OTHER VARIATIONS IN RESOURCE 105	1						
TOTAL OTHER VARIATIONS IN RESOURCE 105	1						
TOTAL OTHER VARIATIONS IN RESOURCE 105							
TOTAL OTHER VARIATIONS IN RESOURCE 105	1						
TOTAL OTHER VARIATIONS IN RESOURCE 105	1						
TOTAL OTHER VARIATIONS IN RESOURCE 105	1						
TOTAL OTHER VARIATIONS IN RESOURCE 105							
	TOTAL OTHER	R VARIATIONS IN RESOURCE					105

PLACE PLACE DIRECTORATE DIRECTORATE

COST CENTRE: C1100Q

FORFOAGE		ORIGINAL		in Level of	ORIGINAL	0/
FORECAST 2019/20	DECORIDATION	BUDGET		ure on (A) * Other	BUDGET	% OUANOE
2019/20	DESCRIPTION	2019/20 (A)	Inflation (B)	(C)	2020/21 (D)	CHANGE (E)
£000's		£000's	£000's	£000's	£000's	(L) %
-	Employees	183	-	275	458	150
-	Premises related expenditure	(155)	-	-	(155)	-
-	Supplies and Services	55	-	-	55	-
-	Third Party Payments	225	-	249	474	111
-	Transfer Payments	-	-	-	-	n/a
(51)	Transport related expenditure Recharges from other services	- 52	-	- 7	- 59	n/a 13
	TOTAL EXPENDITURE		-			
		360		531	891	148
-	Government Grants	-	-	-	-	n/a
-	Other Grants, reimbursements and contributions Customer and Client Receipts	-	-	-	-	n/a n/a
_	Interest Receivable	_	_	_]	n/a
_	Recharges to other services	(655)	_	(293)	(948)	45
_	TOTAL INCOME	(655)	_	(293)	(948)	45
_	TOTAL INCOME	(000)		(293)	(340)	40
(51)	NET CONTROLLABLE COST	(295)	-	238	(57)	(81)
_	Capital Charges	8		(8)		(100)
	Intangible Charges	-		(0)	_	n/a
_	REFCUS	-			-	n/a
-	Corporate support services bought in	287		(230)	57	(80)
-	TOTAL UNCONTROLLABLE COST	295	-	(238)	57	(81)
(54)	NET COST OF SERVICE					-1-
(51)	NET COST OF SERVICE	-	-	-	-	n/a
-	Contributions to / (from) Earmarked Reserves	-			-	n/a
	Contributions to / (from) Capital Reserves:	-			-	n/a
	Financing of Capital Expenditure	-			-	n/a
	Provision for Repayment of External Loans	-			-	n/a
	Contribution to / (from) General Balances	-			-	n/a
-	TOTAL APPROPRIATIONS	-	-	-	-	n/a
(51)	TOTAL NET EXPENDITURE	-	-	-	-	n/a
* OTHER WAR	ATIONS IN LEVEL OF EXPENDITURE					£000's
	ATIONS IN LEVEL OF EXPENDITURE st - agreed pressures / service demands					£000's
<u> </u>	agreed procedures / convice definance					
Stratagia budga	t agreed additional income / sovings					-
Strategic budge	et - agreed additional income / savings					
Other resource	changes					
Sustainabilty Fu						250
	ort employee costs					275
	rectorate Recharges					(293)
Variations in SE Cumulative min	ERCOP Charges					(230)
Cumulative Min	ui valiatiulis.					(2)
						-
TOTAL OTHER	VARIATIONS IN RESOURCE					-

PLACE PLACE DIRECTORATE DEVELOPMENT BxB

COST CENTRE: C1106Q

	I	ORIGINAL	Variations	in Level of	ORIGINAL	
FORECAST		BUDGET		ire on (A)	BUDGET	%
2019/20	DESCRIPTION	2019/20	Inflation	* Other	2020/21	CHANGE
		(A)	(B)	(C)	(D)	(E)
£000's		£000's	£000's	£000's	£000's	%
3	Employees Premises related expenditure	502	9	(511)	-	(100)
	Supplies and Services	[]	-		_	n/a n/a
	Third Party Payments	_	_	_	_	n/a
_	Transfer Payments	-	-	_	-	n/a
-	Transport related expenditure	-	=	=	-	n/a
	J J	(81)	-	81	-	(100)
(67)	TOTAL EXPENDITURE	421	9	(430)	-	(100)
-	Government Grants	-	-	-	-	n/a
3	Other Grants, reimbursements and contributions	(623)	-	623	-	(100)
-	Customer and Client Receipts Interest Receivable	-	-	=	-	n/a
1	Recharges to other services	[]	-		_	n/a n/a
3	TOTAL INCOME	(623)	_	623	-	(100)
	TOTAL INCOME	(023)	-	023	-	(100)
(64)	NET CONTROLLABLE COST	(202)	9	193	_	(100)
(04)	NET CONTROLLABLE COOT	(202)	3	100	_	(100)
-	Capital Charges	-	-	-	-	n/a
-	Intangible Charges	-	=	-	-	n/a
-	REFCUS	-	=	=	-	n/a
-	Corporate support services bought in	-	-	-	-	n/a
-	TOTAL UNCONTROLLABLE COST	-	-	-	-	n/a
(0.1)		(222)		400		(400)
(64)	NET COST OF SERVICE	(202)	9	193	-	(100)
_	Contributions to / (from) Earmarked Reserves	l - I	_	_	_	n/a
_	Contributions to / (from) Capital Reserves:	-	-	-	-	n/a
-	Financing of Capital Expenditure	-	-	-	-	n/a
-	Provision for Repayment of External Loans	-	-	-	-	n/a
-	Contribution to / (from) General Balances	-	-	-	-	n/a
-	TOTAL APPROPRIATIONS	-	-	=	-	n/a
(0.4)	TOTAL NET EVENINITUES	(000)	•	400		(400)
(64)	TOTAL NET EXPENDITURE	(202)	9	193	-	(100)
* OTHER VA	RIATIONS IN LEVEL OF EXPENDITURE					£000's
	lget - agreed pressures / service demands					
						_
Strategic bud	lget - agreed additional income / savings					
Realignment	of Development division.					202
						202
Other resour						(0)
Incalignment	of Development division.					(9)
						(9)
TOTAL OTH	ER VARIATIONS IN RESOURCE					193

PLACE PLACE DIRECTORATE DESIGN & FEASIBILITY

COST CENTRE: C1107Q

FORECAST 2019/20	DESCRIPTION	ORIGINAL BUDGET 2019/20		in Level of ure on (A) * Other	ORIGINAL BUDGET 2020/21	% CHANGE	
2019/20	DESCRIPTION	(A)	(B)	(C)	(D)	(E)	
£000's		£000's	£000's	£0000's	£000's	%	
50	Employees	340	7	(347)	-	(100)	
_	Premises related expenditure Supplies and Services	-	-	_	-	n/a n/a	
-	Third Party Payments	-	-	-	-	n/a	
-	Transfer Payments	-	-	-	-	n/a	
-	Transport related expenditure Recharges from other services	-	-	(1)	-	n/a (100)	
50	TOTAL EXPENDITURE	341	7	(348)		(100)	
-	Government Grants	-	<u> </u>	-	-	n/a	
-	Other Grants, reimbursements and contributions	(460)	-	460	-	(100)	
-	Customer and Client Receipts	-	-	-	-	n/a	
_	Interest Receivable Recharges to other services		-	_	-	n/a n/a	
_	TOTAL INCOME	(460)	_	460	_	(100)	
		(/				(/	
50	NET CONTROLLABLE COST	(119)	7	112	-	(100)	
-	Capital Charges	-	-	-	-	n/a	
-	Intangible Charges REFCUS	-	-	-	-	n/a	
_	Corporate support services bought in		-	_	_	n/a n/a	
-	TOTAL UNCONTROLLABLE COST	-	-	-	-	n/a	
		<u> </u>					
50	NET COST OF SERVICE	(119)	7	112	-	(100)	
-	Contributions to / (from) Earmarked Reserves	-	_	_	-	n/a	
-	Contributions to / (from) Capital Reserves:	-	-	-	-	n/a	
-	Financing of Capital Expenditure	-	-	-	-	n/a	
_	Provision for Repayment of External Loans Contribution to / (from) General Balances	-	-	-	-	n/a n/a	
_	TOTAL APPROPRIATIONS	-	-	_	-	n/a	
50	TOTAL NET EXPENDITURE	(119)	7	112	-	(100)	
* OTHER VA	RIATIONS IN LEVEL OF EXPENDITURE					£000's	
	lget - agreed pressures / service demands						
Stratagia bug	last garand additional income / covings					-	
	lget - agreed additional income / savings of Development division.					119	
	•						
						119	
Other resour	Other resource changes						
Realignment	of Development division.					(7)	
TOTAL OTH	ER VARIATIONS IN RESOURCE					112	

PLACE PLACE DIRECTORATE DEVELOPMENT BXB DIRECTORATE

COST CENTRE: C1126Q

		ORIGINAL	Variations	in Level of	ORIGINAL	
FORECAST		BUDGET		in Level of ire on (A)	BUDGET	%
	DESCRIPTION	2019/20	Inflation	* Other	2020/21	CHANGE
		(A)	(B)	(C)	(D)	(E)
£000's	Employees	£000's	£000's	£000's (157)	£000's	% (100)
_	Premises related expenditure	-	-	(107)		(100) n/a
-	Supplies and Services	100	-	(100)	-	(100)
-	Third Party Payments Transfer Payments	61	-	(61)	-	(100)
	Transfer Payments Transport related expenditure	-	-	-		n/a n/a
(9)	Recharges from other services	91	=	(91)	•	(100)
(9)	TOTAL EXPENDITURE	406	3	(409)	-	(100)
-	Government Grants	-	-	-	-	n/a
	Other Grants, reimbursements and contributions	(209)	-	209	-	(100)
	Customer and Client Receipts Interest Receivable	-	=	-	-	n/a n/a
	Recharges to other services	-	-	-	-	n/a
	TOTAL INCOME	(209)	_	209		(100)
		()				(100)
(9)	NET CONTROLLABLE COST	197	3	(200)	-	(100)
-	Capital Charges Intangible Charges	-	=	-	-	n/a n/a
	REFCUS	-	-	-	-	n/a
-	Corporate support services bought in	-	-	-	•	n/a
-	TOTAL UNCONTROLLABLE COST	-	=	-	-	n/a
(9)	NET COST OF SERVICE	197	3	(200)	-	(100)
						,
-	Contributions to / (from) Earmarked Reserves Contributions to / (from) Capital Reserves:	-	-	-	•	n/a n/a
	Financing of Capital Expenditure	_	-	-		n/a
-	Provision for Repayment of External Loans	-	-	-	-	n/a
-	Contribution to / (from) General Balances	-	-	-	-	n/a
-	TOTAL APPROPRIATIONS	-	-	-	-	n/a
(0)	TOTAL MET EVERNETURE	407	•	(000)		(400)
(9)	TOTAL NET EXPENDITURE	197	3	(200)	-	(100)
* OTHER VA	RIATIONS IN LEVEL OF EXPENDITURE					£000's
	get - agreed pressures / service demands					2000
						-
	get - agreed additional income / savings of Development division.					(197)
Realignment	or Development division.					(197)
						(197)
	Other resource changes					
Realignment	of Development division.					(3)
						(3)
TOTAL OTH	ER VARIATIONS IN RESOURCE					(200)

PLACE PUBLIC REALM SERVICE DESCRIPTION

The **Public Realm Division** is made up of Highways, Environment and Waste management, Commercial Licensing, Parking, Public Protection, Neighbourhood Services and Independent Travel Services.

Highways - Highways Services ensure the safety of highway users by delivering maintenance to carriageways, footways, public footpaths, street lighting and highway structures, drainage and flood management . The Service fulfils the statutory obligation to provide the role of Traffic Manager and, as a consequence, monitor all highway related works across the borough to coordinate and minimise the delay and disruption to road users. The Service is also responsible for the implementation of highway improvements, provides a road safety service which covers both preventative measures such as educational and physical measures on the highway and provides assistance to the School Travel Planning team.

Environmental services - This department has two core functions Environmental Services and Grounds Maintenance. The Environmental Services team oversee the management of street services as part of the South London Waste Partnership (SLWP) contracts. The SLWP was formed in 2003 between the boroughs of Croydon, Kingston, Merton, and Sutton and has a proven record of providing improved and more cost-effective waste management services through the procurement of complex waste disposal treatment, both household and commercial waste and recycling. The SLWP operate the Household Reuse and Recycling Centre and street cleansing contracts. The Green Spaces grounds maintenance team oversee and manage the green spaces contract, they are responsible for the maintenance of all of the borough's parks and green spaces including management and maintenance of open countryside.

Parking services - Parking Services are responsible for ensuring the free movement of traffic and availability of parking around the Borough. This includes on-street parking spaces, car parks and various parking permits. The Parking team is also responsible for enforcement of parking regulations and Blue Badges. Parking Services are improving the environment (air quality) for residents by introducing emissions based permits and paid for parking. The School Streets scheme is improving the environment (air quality and safety) around schools and is improving punctuality while increasing the number of children who walk to school.

The Public Protection The Public Protection Service includes the food safety, health and safety, trading standards, pollution control and housing environmental health functions including enforcement relating to the licensing of privately rented properties (selective licensing). The Food Team ensures that food sold, offered and stored for sale and entering the borough is wholesome, fit for human consumption and properly labelled and described. Health and Safety secures the health, safety and welfare of people in those premises where the local authority is the designated enforcement agency. Trading Standards ensures that local people and businesses are protected from illegal and unfair trade practices. Pollution control deals with a range of environmental pollution matters including air pollution, contaminated land and noise pollution.

The Commercial Licensing team process applications and issue licences for a wide range of licensable activities, such as the sale of alcohol, providing entertainment facilities, selling hot food at night, premises where gambling takes place, street trading (including markets), special treatments premises, scrap metal dealers, licensed sex establishments, animal welfare premises (such as pet shops, kennels & catteries) and highways licenses for skips, scaffolds & hoardings etc. The Team also visit premises to ensure compliance with the terms of licenses and any conditions attached to them. The Residential Licensing Team process applications and issue licences for privately rented properties throughout the borough — where there is a private landlord & tenant(s).

Neighbourhood Services - is split into 5 area teams focussing on enviromental crime and ASB as well as the Environmental Enforcement Team which leads on prosecutions for enviromental offences, highways offences and unauthorised encampments.

Independent Travel Service - Creating a single integrated travel service for eligible children and adults, reducing reliance on statutory services and increasing longer term independence

MOVEMENT IN NET EXPENDITURE

		ORIGINAL	Variations	in Level of	ORIGINAL	
COST		BUDGET	Expenditu	ıre on (A)	BUDGET	%
CENTRE	SERVICE	2019/20	Inflation	Other	2020/21	CHANGE
		(A)	(B)	(C)	(D)	(E)
		£000's	£000's	£000's	£000's	%
C1102Q	Parking Infrastructure	277	-	(277)	-	(100)
C1103Q	Highways	13,010	67	(957)	12,120	(7)
C1104Q	Waste - Environmental Services	30,062	(16)	2,945	32,991	10
C1120Q	Parking	(11,240)	67	(5,205)	(16,378)	46
C1121Q	Public Protection	(6)	55	(1,087)	(1,038)	17,200
C1122Q	Partnership & Intelligence Support	2,496	-	(2,496)	-	(100)
C1123Q	Licensing	(388)	(2)	48	(342)	(12)
C1124Q	Neighbourhood Operations	2,062	33	(372)	1,723	(16)
C1129Q	Community Safety Management	(229)	-	229	-	(100)
C1245Q	Independent Travel Service	18,030	19	(5,254)	12,795	(29)
C1678Q	Croydon Transport Service	575	10	(48)	537	(7)
C1112Q	Public Realm Management	-	3	4,635	4,638	n/a
	TOTAL NET SPEND	54,649	236	(7,839)	47,046	(14)

STAFF ESTABLISHMENT NUMBERS

STAFF ESTABLISHMENT NUMBERS			
	ORIGINAL	ORIGINAL	CHANGE
SERVICE	BUDGET	BUDGET	IN
	2019/20	2020/21	FTE
	FTE STAFF	FTE STAFF	FTE STAFF
Highways	73.0	79.0	6.0
Waste - Environmental Services	142.5	109.0	(33.5)
Parking	126.8	112.0	(14.8)
Public Protection	69.6	67.9	(1.7)
Partnership & Intelligence Support	47.4	-	(47.4)
Licensing	7.9	9.0	1.1
Neighbourhood Operations	33.0	53.6	20.6
Community Safety Management	3.0	-	(3.0)
Independent Travel Service	25.0	49.6	24.6
Croydon Transport Service Summary	14.8	10.0	(4.8)
Public Realm Management	-	1.0	1.0
TOTAL FTE STAFF	543.0	491.1	(51.9)

PLACE PUBLIC REALM

COST CENTRE: C1110P

		ORIGINAL	Variations	in Level of	ORIGINAL	
FORECAST		BUDGET	Expenditu		BUDGET	%
2019/20	DESCRIPTION	2019/20	Inflation	* Other	2020/21	CHANGE
		(A)	(B)	(C)	(D)	(E)
£000's		£000's	£000's	£000's	£000's	`% [′]
19,298	Employees	18,876	318	1,440	20,634	9
5,111	Premises related expenditure	5,111	-	(3,279)	1,832	(64)
	Supplies and Services	27,963	-	4,750	32,713	17
	Third Party Payments	4,611	-	(669)	3,942	(15)
400		271	-	-	271	-
		10,262	-	1,050	11,312	10
834	Recharges from other services	850	-	33	883	4
70,690	TOTAL EXPENDITURE	67,944	318	3,325	71,587	5
-	Government Grants	-	-	-		n/a
V 1	Other Grants, reimbursements and contributions	(2,020)	-	(150)	(2,170)	7
(27,418)	Customer and Client Receipts	(24,995)	(82)	(8,367)	(33,444)	34
(0.000)	Interest Receivable	(0.500)	-	- 0.007	(4.544)	n/a
	Recharges to other services	(8,538)	-	3,997	(4,541)	(47)
(37,850)	TOTAL INCOME	(35,553)	(82)	(4,520)	(40,155)	13
						(2)
32,840	NET CONTROLLABLE COST	32,391	236	(1,195)	31,432	(3)
10,157	Capital Charges	10 157	1	854	11 011	0
	Intangible Charges	10,157 6	-	218	11,011 224	8 3,633
"	REFCUS	"	-	210	224	ა,ნაა n/a
12,031	Corporate support services bought in	12,095		(7,716)	4,379	(64)
	· · · · · · · · · · · · · · · · · · ·			, ,	·	
22,194	TOTAL UNCONTROLLABLE COST	22,258	-	(6,644)	15,614	(30)
55,034	NET COST OF SERVICE	54,649	236	(7,839)	47,046	(14)
					'	
-	Contributions to / (from) Earmarked Reserves	-	-	-	-	n/a
-	Contributions to / (from) Capital Reserves:	-	-	-	-	n/a
-	Financing of Capital Expenditure	-	-	-	-	n/a
-	Provision for Repayment of External Loans	-	-	-	-	n/a
-	Contribution to / (from) General Balances	-	-	-	-	n/a
-	TOTAL APPROPRIATIONS	-	-	-	-	n/a
55,034	TOTAL NET EXPENDITURE	54,649	236	(7,839)	47,046	(14)
				, ,		
* OTHER VA	RIATIONS IN LEVEL OF EXPENDITURE					£000's
Stratagia bud	get - agreed pressures / service demands					5,500
Strategic bud	get - agreed pressures / service demands					5,500
Strategic bud	get - agreed additional income / savings					(4,682)
Other reserve	oo ahangaa					(0 CE7)
Other resource	ce changes					(8,657)
TOTAL OTH	ER VARIATIONS IN RESOURCE					(7,839)
						(1,555)

PLACE PUBLIC REALM PARKING INFRASTRUCTURE

COST CENTRE: C1102Q

Premises related expenditure		ORIGINAL Variations in Level of ORIGINAL						
Company Comp		DESCRIPTION	1 .					
291 Employees 291 - (221) - (211) - (100)	2019/20	DESCRIPTION						
Premises related expenditure -	£000's						, ,	
132 Supplies and Services			291	-	(291)		(100)	
- Third Party Payments			-	-	(400)	-	n/a	
Transfer Payments			132	_	(132)	_	,	
- Transport related expenditure			_	-	_	-		
3 Recharges from other services 3 - (30 - (100) 426 TOTAL EXPENDITURE 426 - (426) - (100) 5 Government Grants - 1 Other Grants, reimbursements and contributions - 2 Catostomer and Client Receipts (213) 213 - (100) 2 Interest Receivable - 2 Recharges to other services - 2 Recharges to other services - 2 Recharges to other services - 2 REFOUS - 2 Capital Charges - 2 Intarguite Charges - 2 Intarguite Charges - 2 Intarguite Charges - 2 Intarguite Charges -		Transport related expenditure	-	-	-	-	n/a	
Government Grants	3		3	-	(3)	-	(100)	
Other Grants, reimbursements and contributions -	426	TOTAL EXPENDITURE	426	-	(426)	-	(100)	
Capting Capt			-			-	n/a	
Interest Receivable			1		212	-		
Recharges to other services	· · · · · ·		(213)		213	-	, ,	
(213) TOTAL INCOME			_			-		
- Capital Charges - Inlangible			(213)	-	213	-	(100)	
- Capital Charges - Inlangible	, ,		` '				. ,	
Intangible Charges	213	NET CONTROLLABLE COST	213	-	(213)	-	(100)	
REFCUS - (64) - (100)			-			-	n/a	
64 Corporate support services bought in 64 - (64) - (100) 64 TOTAL UNCONTROLLABLE COST 64 - (64) - (100) 277 NET COST OF SERVICE 277 - (277) - (100) 277 NET COST OF SERVICE 277 - (277) - (100) - Contributions to / (from) Earmarked Reserves - (277) - (100) - Contributions to / (from) Capital Reserves: - (277) - (100) - Financing of Capital Expenditure - (277) - (277) - (100) - Provision for Repayment of External Loans - (277) - (100) - TOTAL APPROPRIATIONS - (277) - (100) - TOTAL APPROPRIATIONS - (277) - (100) - OTHER VARIATIONS IN LEVEL OF EXPENDITURE Strategic budget - agreed pressures / service demands - Other variations in Level of Expenditure (277) - (277) - (100) - OTHER VARIATIONS IN LEVEL OF EXPENDITURE Strategic budget - agreed additional income / savings - Other resource changes Transfer of budgets to C1103Q Highways (PL24) rationalisation of budgets. Transfer of SERCOP charges to Public Realm Directorate (centralisation of SERCOP).	-		-			-	n/a	
NET COST OF SERVICE	-		-		(0.1)	-	n/a	
277 NET COST OF SERVICE 277 - (277) - (100) - Contributions to / (from) Earmarked Reserves - Contributions to / (from) Capital Reserves: - Infancing of Capital Expenditure - Financing of Capital Expenditure - Provision for Repayment of External Loans - Contribution to / (from) General Balances - Infancing of Capital Expenditure - Contribution to / (from) General Balances - Infancian -					` '	-	` ,	
- Contributions to / (from) Earmarked Reserves -	64	TOTAL UNCONTROLLABLE COST	64	-	(64)	-	(100)	
- Contributions to / (from) Capital Reserves: - Financing of Capital Expenditure - Financing of Capital Expenditure - Provision for Repayment of External Loans - Frovision for India Repayment of External Loans - Frovis	277	NET COST OF SERVICE	277	-	(277)	-	(100)	
- Contributions to / (from) Capital Reserves: - Financing of Capital Expenditure - Financing of Capital Expenditure - Provision for Repayment of External Loans - Frovision for India Repayment of External Loans - Frovis							,	
- Financing of Capital Expenditure - Provision for Repayment of External Loans - Ontribution for Repayment of External Loans - Ontribution to / (from) General Balances			-			-		
- Provision for Repayment of External Loans - Contribution to / (from) General Balances						-		
TOTAL APPROPRIATIONS	-		-	-		-	n/a	
Transfer of budgets to C1103Q Highways (PL2.4) rationalisation of budgets. Transfer of SERCOP charges to Public Realm Directorate (centralisation of SERCOP). (100) *OTHER VARIATIONS IN LEVEL OF EXPENDITURE £000's £000's £000's £000's	-	Contribution to / (from) General Balances	-			-	n/a	
*OTHER VARIATIONS IN LEVEL OF EXPENDITURE Strategic budget - agreed pressures / service demands Strategic budget - agreed additional income / savings Other resource changes Transfer of budgets to C1103Q Highways (PL2.4) rationalisation of budgets. Transfer of SERCOP charges to Public Realm Directorate (centralisation of SERCOP). (213) (277)	-	TOTAL APPROPRIATIONS	-	-	-	•	n/a	
*OTHER VARIATIONS IN LEVEL OF EXPENDITURE Strategic budget - agreed pressures / service demands Strategic budget - agreed additional income / savings Other resource changes Transfer of budgets to C1103Q Highways (PL2.4) rationalisation of budgets. Transfer of SERCOP charges to Public Realm Directorate (centralisation of SERCOP). (213) (277)	277	TOTAL NET EXPENDITURE	277	_	(277)	_	(100)	
Strategic budget - agreed pressures / service demands Strategic budget - agreed additional income / savings Other resource changes Transfer of budgets to C1103Q Highways (PL2.4) rationalisation of budgets. Transfer of SERCOP charges to Public Realm Directorate (centralisation of SERCOP). (213) (64)					, ,			
Strategic budget - agreed additional income / savings Other resource changes Transfer of budgets to C1103Q Highways (PL2.4) rationalisation of budgets. Transfer of SERCOP charges to Public Realm Directorate (centralisation of SERCOP). (213) (64)							£000's	
Other resource changes Transfer of budgets to C1103Q Highways (PL2.4) rationalisation of budgets. Transfer of SERCOP charges to Public Realm Directorate (centralisation of SERCOP). (213) (64)	Strategic bud	get - agreed pressures / service demands						
Other resource changes Transfer of budgets to C1103Q Highways (PL2.4) rationalisation of budgets. Transfer of SERCOP charges to Public Realm Directorate (centralisation of SERCOP). (213) (64)								
Other resource changes Transfer of budgets to C1103Q Highways (PL2.4) rationalisation of budgets. Transfer of SERCOP charges to Public Realm Directorate (centralisation of SERCOP). (213) (64)								
Other resource changes Transfer of budgets to C1103Q Highways (PL2.4) rationalisation of budgets. Transfer of SERCOP charges to Public Realm Directorate (centralisation of SERCOP). (213) (64)								
Other resource changes Transfer of budgets to C1103Q Highways (PL2.4) rationalisation of budgets. Transfer of SERCOP charges to Public Realm Directorate (centralisation of SERCOP). (213) (64)	Strategic bud	det - agreed additional income / savings					-	
Other resource changes Transfer of budgets to C1103Q Highways (PL2.4) rationalisation of budgets. Transfer of SERCOP charges to Public Realm Directorate (centralisation of SERCOP). (213) (64)	ogio buu	ggroom manifering routing o						
Other resource changes Transfer of budgets to C1103Q Highways (PL2.4) rationalisation of budgets. Transfer of SERCOP charges to Public Realm Directorate (centralisation of SERCOP). (213) (64)								
Other resource changes Transfer of budgets to C1103Q Highways (PL2.4) rationalisation of budgets. Transfer of SERCOP charges to Public Realm Directorate (centralisation of SERCOP). (213) (64)								
Other resource changes Transfer of budgets to C1103Q Highways (PL2.4) rationalisation of budgets. Transfer of SERCOP charges to Public Realm Directorate (centralisation of SERCOP). (213) (64)								
Other resource changes Transfer of budgets to C1103Q Highways (PL2.4) rationalisation of budgets. Transfer of SERCOP charges to Public Realm Directorate (centralisation of SERCOP). (213) (64)								
Other resource changes Transfer of budgets to C1103Q Highways (PL2.4) rationalisation of budgets. Transfer of SERCOP charges to Public Realm Directorate (centralisation of SERCOP). (213) (64)								
Transfer of budgets to C1103Q Highways (PL2.4) rationalisation of budgets. Transfer of SERCOP charges to Public Realm Directorate (centralisation of SERCOP). (213) (64)							-	
Transfer of SERCOP charges to Public Realm Directorate (centralisation of SERCOP). (64)	Other resource	ce changes						
Transfer of SERCOP charges to Public Realm Directorate (centralisation of SERCOP). (64)	Transfer of b	udgets to C11020 Highways (DL 2.4) retionalization	of budgets				(242)	
(277)				RCOP)			, ,	
				.50. /.			(04)	
							(277\	
TOTAL OTHER VARIATIONS IN RESOURCE (277)							(211)	
	TOTAL OTH	ER VARIATIONS IN RESOURCE					(277)	

PLACE PUBLIC REALM HIGHWAYS

COST CENTRE: C1103Q

		ORIGINAL	Variations	in Level of	ORIGINAL	
FORECAST		BUDGET		are on (A)	BUDGET	%
2019/20	DESCRIPTION	2019/20	Inflation	* Other	2020/21	CHANGE
£000's		(A) £000's	(B) £000's	(C) £000's	(D) £000's	(E) %
	Employees	3,658	79	15	3,752	3
1,294	Premises related expenditure	1,294	-	(170)	1,124	(13)
	Supplies and Services Third Party Payments	1,291 2,861	-	130 431	1,421 3,292	10 15
	Transfer Payments	-	-	-	-	n/a
-	Transport related expenditure	- 450	-	- (00)	-	n/a
	Recharges from other services TOTAL EXPENDITURE	9,260	- 79	(39) 367	9,706	(25)
0,001	Government Grants	9,200	- 19	307	3,700	n/a
	Other Grants, reimbursements and contributions	(1,462)	-	(167)	(1,629)	11
· · · · /	Customer and Client Receipts	(1,259)	(12)	(185)	(1,456)	16
	Interest Receivable Recharges to other services	(1,312)	-	(542)	(1,854)	n/a 41
	TOTAL INCOME	(4,033)	(12)	(894)	(4,939)	22
() -)		():::/	()	(/	()/	
4,669	NET CONTROLLABLE COST	5,227	67	(527)	4,767	(9)
6,872	Capital Charges	6,872	_	290	7,162	4
-	Intangible Charges	-	-	191	191	n/a
	REFCUS Corporate support services bought in	911	-	- (911)	-	n/a (100)
	TOTAL UNCONTROLLABLE COST	7,783	_	(430)	7,353	(6)
, , , ,		,		(3 3)	,	
12,452	NET COST OF SERVICE	13,010	67	(957)	12,120	(7)
	Contributions to / (from) Earmarked Reserves	- 1	-	-	-	n/a
	Contributions to / (from) Capital Reserves:	-	-	-	-	n/a
	Financing of Capital Expenditure Provision for Repayment of External Loans	-	-	-	-	n/a n/a
	Contribution to / (from) General Balances	-	-	-	-	n/a
-	TOTAL APPROPRIATIONS	-	-	-	-	n/a
12,452	TOTAL NET EXPENDITURE	13,010	67	(957)	12,120	(7)
				, ,		
	qet - agreed pressures / service demands					£000's
						
						-
	get - agreed additional income / savings					(470
Street Lightin	g Energy Efficiencies					(170)
						(470
Other resour	ce changes					(170
						
Revised Cap	ital Charges. ERCOP charges to Public Realm Directorate (centr	alisation of S⊏I	RCOP)			476 (911
	ctorate Recharges	oadon or oth				(62
	ublic Realm budget moved from Highways to Public	Realm Manage	ement C11120	Q (PL2.14)		(143
	arges within Street Lighting PFI. charges to Capital/TFL funded schemes.					383 (542
Additional inc	come from new working practices and efficiencies.					(167
	udgets from C1102Q Parking Infrastructure (PL2.3)	rationalisation	of budgets.			213
Cumulative n	ninor variations.					(34
						(787
TOTAL OTH	ER VARIATIONS IN RESOURCE					(957)
. OTAL OTT	LICE TO LICE HE RECOUNCE					(337)

PLACE PUBLIC REALM WASTE

COST CENTRE: C1104Q

EVALUATION BUDGET Expenditure on (A) BUDGET Expenditure on (A) Cher Color Cher Che			ORIGINAL	Variations	in Level of	ORIGINAL	
E000's C/A C/B C/C C	FORECAST		I .			ł I	
ED00's	2019/20	DESCRIPTION			l	l I	-
3,300 Premises related expenditure 3,300 - (3,153) 147 (96) 26,065 Supplies and Services 24,343 - (96) 4185 (84) 17 17 17 17 17 18 18 (84) 18 18 (84) 18 18 (84) 18 18 (84) 18 18 (84) 18 18 (84) 18 18 (84) 18 18 (84) 18 18 (84) 18 18 (84) 18 18 (84) 18 18 (84) 18 18 (84) 18 18 (84) 18 18 (84) 18 18 (84) 18 18 18 (84) 18 18 (84) 18 18 (84) 18 18 (84) 18 18 (84) 18 18 (84) 18 18 (84) 18 18 (84) 18 18 (84) 18 18 (84) 18 18 (84) 18 18 (84)	£000's						. ,
28,085 Supplies and Services	1	, , ,		28			201
1,130 Third Party Payments				-		l I	, ,
Transfer Payments				-		1 ' 1	
52 Recharges from other services 68 - 118 186 174 32,017 TOTAL EXPENDITURE 30,360 28 4,044 34,432 13 13 13 13 13 13 13			- 1,170	-	(001)	.55	, ,
32,017 TOTAL EXPENDITURE 30,360 28 4,044 34,432 13 13 15 15 15 15 15 15				-		97	(16)
Government Grants	52	Recharges from other services	68	-	118	186	174
(7) Other Grants, reimbursements and contributions (7)	32,017		30,360	28	4,044	34,432	13
(3,039) Customer and Client Receipts (3,107) (44) 12 (3,199) 1 1 1754 Recharges to other services (1,574) (1,574	- (7)		- (7)	-	-	- (7)	n/a
Interest Receivable (1,574)				(44)	12		- 1
(1,574) Recharges to other services (1,574) - (134) (1,708) 9	(0,000)		(0,107)	(++)	-	(0,103)	
27,398 NET CONTROLLABLE COST 25,672 (16) 3,922 29,578 15	(1,574)	Recharges to other services	(1,574)	-	(134)	(1,708)	
2,640 Capital Charges	(4,619)	TOTAL INCOME	(4,688)	(44)	(122)	(4,854)	4
2,640 Capital Charges							
Intangible Charges	27,398	NET CONTROLLABLE COST	25,672	(16)	3,922	29,578	15
Intangible Charges	0.040		0.040		770	0.440	
NEFCUS	2,640		2,640		773	3,413	
1,750 Corporate support services bought in 1,750 - (1,750)	-		[-] [[
4,390 TOTAL UNCONTROLLABLE COST	1,750		1,750	-	(1,750)	-	
- Contributions to / (from) Earmarked Reserves			4,390	-		3,413	(22)
- Contributions to / (from) Earmarked Reserves							
- Contributions to \(\) (from \) Capital Expenditure \(- \)	31,788	NET COST OF SERVICE	30,062	(16)	2,945	32,991	10
- Contributions to \(\) (from \) Capital Expenditure \(- \)					1	,	
Financing of Capital Expenditure Provision for Repayment of External Loans Contribution to / (from) General Balances TOTAL APPROPRIATIONS TOTAL APPROPRIATIO	-	, ,	-	-	-	-	
- Provision for Repayment of External Loans	_			-	_		
TOTAL APPROPRIATIONS	_		-	-	_	-	
**OTHER VARIATIONS IN LEVEL OF EXPENDITURE **Strategic budget - agreed pressures / service demands Waste population growth. Veolia contract commitments Other 2019/20 cost pressures 1,000 1,500 1,000 1,500 1,000 1,500 1,000 3,500 Strategic budget - agreed additional income / savings Close Neighbourhood Recycling Centres (171) Other resource changes Revised Capital Charges. Transfer of SERCOP charges to Public Realm Management centralisation of SERCOP C1112Q (PL2.14). revised Directorate Recharges HRRC contract variation including payment of LLW to all staff. Additional Employee Costs for TUPE true up within the Velica Contract Transfer of Leisure Contract to Active Lifestyles C1128Q (PL 4.3) Transfer for Mactive Lifestyles C1128Q (PL 4.3) Transfer from Bereavement and Registrars (HW 3.4) Grounds maintenance budget. (384) (384)	-	Contribution to / (from) General Balances	-	-	-	-	n/a
*OTHER VARIATIONS IN LEVEL OF EXPENDITURE Strategic budget - agreed pressures / service demands. Waste population growth. Veolia contract commitments Other 2019/20 cost pressures 1,000 3,500 Strategic budget - agreed additional income / savings Close Neighbourhood Recycling Centres (171) Other resource changes Revised Capital Charges. Transfer of SERCOP charges to Public Realm Management centralisation of SERCOP C1112Q (PL2.14). 118 HRRC contract variation including payment of LLW to all staff. Additional Employee Costs for TUPE true up within the Velioa Contract Transfer of Leisure Contract supcot staff to Active Lifestyles C1128Q (PL 4.3) Transfer for Leisure Contract supcot staff to Active Lifestyles C1128Q (PL 4.3) Transfer from Active Lifestyles C1128Q (PL 4.3) Transfer from Bereavement and Registrars (HW 3.4) Grounds maintenance budget. (384)	-	TOTAL APPROPRIATIONS	-	-	-	-	n/a
*OTHER VARIATIONS IN LEVEL OF EXPENDITURE Strategic budget - agreed pressures / service demands. Waste population growth. Veolia contract commitments Other 2019/20 cost pressures 1,000 3,500 Strategic budget - agreed additional income / savings Close Neighbourhood Recycling Centres (171) Other resource changes Revised Capital Charges. Transfer of SERCOP charges to Public Realm Management centralisation of SERCOP C1112Q (PL2.14). 118 HRRC contract variation including payment of LLW to all staff. Additional Employee Costs for TUPE true up within the Velioa Contract Transfer of Leisure Contract supcot staff to Active Lifestyles C1128Q (PL 4.3) Transfer for Leisure Contract supcot staff to Active Lifestyles C1128Q (PL 4.3) Transfer from Active Lifestyles C1128Q (PL 4.3) Transfer from Bereavement and Registrars (HW 3.4) Grounds maintenance budget. (384)			1				
Strategic budget - agreed pressures / service demands 1,000 1,500 1,500 1,000 1,500 1,000 1,500 1,000 3,500 1,000 3,500 1,000 3,500 1,000 3,500 1,000 3,500 1,00	21 700	TOTAL NET EVDENDITUDE	20.062	(16)			10
Waste population growth. Veolia contract commitments Other 2019/20 cost pressures Strategic budget - agreed additional income / savings Close Neighbourhood Recycling Centres (171) Other resource changes Revised Capital Charges. Transfer of SERCOP charges to Public Realm Management centralisation of SERCOP C1112Q (PL2.14). revised Directorate Recharges HRRC contract variation including payment of LLW to all staff. Additional Employee Costs for TUPE true up within the Velioa Contract Transfer of Leisure Contract support staff to Active Lifestyles C1128Q (PL 4.3) Transfer from Active Lifestyles C1128Q (PL 4.3) Transfer from Bereavement and Registrars (HW 3.4) Grounds maintenance budget. (384)	31,788	TOTAL NET EXPENDITURE	30,062	(16)	2,945	32,991	10
Veolia contract commitments Other 2019/20 cost pressures Strategic budget - agreed additional income / savings Close Neighbourhood Recycling Centres (171) Other resource changes Revised Capital Charges. Transfer of SERCOP charges to Public Realm Management centralisation of SERCOP C1112Q (PL2.14). revised Directorate Recharges HRRC contract variation including payment of LLW to all staff. Additional Employee Costs for TUPE true up within the Velioa Contract Transfer of Leisure Contract to Active Lifestyles C1128Q (PL 4.3) Transfer for Mactive Lifestyles C1128Q (PL 4.3) Transfer from Active Lifestyles C1128Q (PL 4.3) Transfer from Bereavement and Registrars (HW 3.4) Grounds maintenance budget. (384)	* OTHER VA	RIATIONS IN LEVEL OF EXPENDITURE	30,062	(16)	2,945	32,991	
Other 2019/20 cost pressures Strategic budget - agreed additional income / savings Close Neighbourhood Recycling Centres (171) Other resource changes Revised Capital Charges. Transfer of SERCOP charges to Public Realm Management centralisation of SERCOP C1112Q (PL2.14). revised Directorate Recharges HRRC contract variation including payment of LLW to all staff. Additional Employee Costs for TUPE true up within the Velica Contract Transfer of Leisure Contract to Active Lifestyles C1128Q (PL 4.3) Transfer of Active Lifestyles C1128Q (PL 4.3) Transfer from Active Lifestyles C1128Q (PL 4.3) Transfer from Active Lifestyles C1128Q (PL 4.3) Transfer from Active Lifestyles C1128Q (PL 4.3) Transfer from Bereavement and Registrars (HW 3.4) Grounds maintenance budget. (384)	* OTHER VA	RIATIONS IN LEVEL OF EXPENDITURE	30,062	(16)	2,945	32,991	£000's
Strategic budget - agreed additional income / savings Close Neighbourhood Recycling Centres (171) Other resource changes Revised Capital Charges. Transfer of SERCOP charges to Public Realm Management centralisation of SERCOP C1112Q (PL2.14). revised Directorate Recharges HRRC contract variation including payment of LLW to all staff. Additional Employee Costs for TUPE true up within the Velica Contract Transfer of Leisure Contract to Active Lifestyles C1128Q (PL 4.3) Transfer for Leisure Contract support staff to Active Lifestyles C1128Q (PL 4.3) Transfer from Active Lifestyles C1128Q (PL 4.3) Transfer from Bereavement and Registrars (HW 3.4) Grounds maintenance budget. Cumulative minor variations. (171) (171) (171) (172) (174) (175) (1750	* OTHER VA Strategic bud Waste popul	RIATIONS IN LEVEL OF EXPENDITURE dget - agreed pressures / service demands ation growth.	30,062	(16)	2,945	32,991	£000's
Strategic budget - agreed additional income / savings Close Neighbourhood Recycling Centres (171) Other resource changes Revised Capital Charges. Transfer of SERCOP charges to Public Realm Management centralisation of SERCOP C1112Q (PL2.14). revised Directorate Recharges HRRC contract variation including payment of LLW to all staff. Additional Employee Costs for TUPE true up within the Velica Contract Transfer of Leisure Contract to Active Lifestyles C1128Q (PL 4.3) Transfer for Leisure Contract support staff to Active Lifestyles C1128Q (PL 4.3) Transfer from Active Lifestyles C1128Q (PL 4.3) Transfer from Bereavement and Registrars (HW 3.4) Grounds maintenance budget. Cumulative minor variations. (171) (171) (171) (172) (174) (175) (1750	* OTHER VA Strategic bud Waste popul Veolia contra	ARIATIONS IN LEVEL OF EXPENDITURE dget - agreed pressures / service demands ation growth. act commitments	30,062	(16)	2,945	32,991	£000's 1,000 1,500
Close Neighbourhood Recycling Centres (171) Other resource changes Revised Capital Charges. Transfer of SERCOP charges to Public Realm Management centralisation of SERCOP C1112Q (PL2.14). revised Directorate Recharges HRRC contract variation including payment of LLW to all staff. Additional Employee Costs for TUPE true up within the Velioa Contract Transfer of Leisure Contract to Active Lifestyles C1128Q (PL 4.3) Transfer of Leisure Contract support staff to Active Lifestyles C1128Q (PL 4.3) Transfer from Active Lifestyles C1128Q (PL 4.3) Transfer from Bereavement and Registrars (HW 3.4) Grounds maintenance budget. Cumulative minor variations.	* OTHER VA Strategic bud Waste popul Veolia contra	ARIATIONS IN LEVEL OF EXPENDITURE dget - agreed pressures / service demands ation growth. act commitments	30,062	(16)	2,945	32,991	£000's 1,000 1,500 1,000
Other resource changes Revised Capital Charges. Transfer of SERCOP charges to Public Realm Management centralisation of SERCOP C1112Q (PL2.14). revised Directorate Recharges HRRC contract variation including payment of LLW to all staff. Additional Employee Costs for TUPE true up within the Velioa Contract Transfer of Leisure Contract to Active Lifestyles C1128Q (PL 4.3) Transfer of Leisure Contract support staff to Active Lifestyles C1128Q (PL 4.3) Transfer from Active Lifestyles C1128Q (PL 4.3) Transfer from Bereavement and Registrars (HW 3.4) Grounds maintenance budget. Cumulative minor variations. (177) (1,750) (1,750) (1,750) (1,750) (1,85) (1,85) (1,85) (1,81) (1,104) (1,10	* OTHER VA Strategic bud Waste popul Veolia contra Other 2019/2	RIATIONS IN LEVEL OF EXPENDITURE dget - agreed pressures / service demands ation growth. act commitments 0 cost pressures	30,062	(16)	2,945	32,991	£000's 1,000 1,500 1,000
Other resource changes Revised Capital Charges. Transfer of SERCOP charges to Public Realm Management centralisation of SERCOP C1112Q (PL2.14). Transfer of SERCOP charges to Public Realm Management centralisation of SERCOP C1112Q (PL2.14). Transfer Of Leisure Contract variation including payment of LLW to all staff. Additional Employee Costs for TUPE true up within the Velioa Contract Transfer of Leisure Contract to Active Lifestyles C1128Q (PL 4.3) Transfer of Leisure Contract support staff to Active Lifestyles C1128Q (PL 4.3) Transfer from Active Lifestyles C1128Q (PL 4.3) Transfer from Bereavement and Registrars (HW 3.4) Grounds maintenance budget. Cumulative minor variations. 773 (1,750) (1,750) 118 485 485 485 485 485 485 485 485 485 48	* OTHER VA Strategic buc Waste popul. Veolia contra Other 2019/2	RIATIONS IN LEVEL OF EXPENDITURE dget - agreed pressures / service demands ation growth. act commitments co cost pressures	30,062	(16)	2,945	32,991	£000's 1,000 1,500 1,000 3,500
Other resource changes Revised Capital Charges. Transfer of SERCOP charges to Public Realm Management centralisation of SERCOP C1112Q (PL2.14). Transfer of SERCOP charges to Public Realm Management centralisation of SERCOP C1112Q (PL2.14). Transfer Of Leisure Contract variation including payment of LLW to all staff. Additional Employee Costs for TUPE true up within the Velioa Contract Transfer of Leisure Contract to Active Lifestyles C1128Q (PL 4.3) Transfer of Leisure Contract support staff to Active Lifestyles C1128Q (PL 4.3) Transfer from Active Lifestyles C1128Q (PL 4.3) Transfer from Bereavement and Registrars (HW 3.4) Grounds maintenance budget. Cumulative minor variations. 773 (1,750) (1,750) 118 485 485 485 485 485 485 485 485 485 48	* OTHER VA Strategic buc Waste popul. Veolia contra Other 2019/2	RIATIONS IN LEVEL OF EXPENDITURE dget - agreed pressures / service demands ation growth. act commitments co cost pressures	30,062	(16)	2,945	32,991	£000's 1,000 1,500 1,000 3,500
Other resource changes Revised Capital Charges. Transfer of SERCOP charges to Public Realm Management centralisation of SERCOP C1112Q (PL2.14). Transfer of SERCOP charges to Public Realm Management centralisation of SERCOP C1112Q (PL2.14). Transfer Of Leisure Contract variation including payment of LLW to all staff. Additional Employee Costs for TUPE true up within the Velioa Contract Transfer of Leisure Contract to Active Lifestyles C1128Q (PL 4.3) Transfer of Leisure Contract support staff to Active Lifestyles C1128Q (PL 4.3) Transfer from Active Lifestyles C1128Q (PL 4.3) Transfer from Bereavement and Registrars (HW 3.4) Grounds maintenance budget. Cumulative minor variations. 773 (1,750) (1,750) 118 485 485 485 485 485 485 485 485 485 48	* OTHER VA Strategic buc Waste popul. Veolia contra Other 2019/2	RIATIONS IN LEVEL OF EXPENDITURE dget - agreed pressures / service demands ation growth. act commitments co cost pressures	30,062	(16)	2,945	32,991	£000's 1,000 1,500 1,000 3,500
Other resource changes Revised Capital Charges. Transfer of SERCOP charges to Public Realm Management centralisation of SERCOP C1112Q (PL2.14). Transfer of SERCOP charges to Public Realm Management centralisation of SERCOP C1112Q (PL2.14). Transfer Of Leisure Contract variation including payment of LLW to all staff. Additional Employee Costs for TUPE true up within the Velioa Contract Transfer of Leisure Contract to Active Lifestyles C1128Q (PL 4.3) Transfer of Leisure Contract support staff to Active Lifestyles C1128Q (PL 4.3) Transfer from Active Lifestyles C1128Q (PL 4.3) Transfer from Bereavement and Registrars (HW 3.4) Grounds maintenance budget. Cumulative minor variations. 773 (1,750) (1,750) 118 485 485 485 485 485 485 485 485 485 48	* OTHER VA Strategic buc Waste popul. Veolia contra Other 2019/2	RIATIONS IN LEVEL OF EXPENDITURE dget - agreed pressures / service demands ation growth. act commitments co cost pressures	30,062	(16)	2,945	32,991	£000's 1,000 1,500 1,000 3,500
Other resource changes Revised Capital Charges. Transfer of SERCOP charges to Public Realm Management centralisation of SERCOP C1112Q (PL2.14). Transfer of SERCOP charges to Public Realm Management centralisation of SERCOP C1112Q (PL2.14). Transfer Of Leisure Contract variation including payment of LLW to all staff. Additional Employee Costs for TUPE true up within the Velioa Contract Transfer of Leisure Contract to Active Lifestyles C1128Q (PL 4.3) Transfer of Leisure Contract support staff to Active Lifestyles C1128Q (PL 4.3) Transfer from Active Lifestyles C1128Q (PL 4.3) Transfer from Bereavement and Registrars (HW 3.4) Grounds maintenance budget. Cumulative minor variations. 773 (1,750) (1,750) 118 485 485 485 485 485 485 485 485 485 48	* OTHER VA Strategic buc Waste popul. Veolia contra Other 2019/2	RIATIONS IN LEVEL OF EXPENDITURE dget - agreed pressures / service demands ation growth. act commitments co cost pressures	30,062	(16)	2,945	32,991	£000's 1,000 1,500 1,000 3,500
Revised Capital Charges. Transfer of SERCOP charges to Public Realm Management centralisation of SERCOP C1112Q (PL2.14). revised Directorate Recharges HRRC contract variation including payment of LLW to all staff. Additional Employee Costs for TUPE true up within the Velioa Contract Transfer of Leisure Contract to Active Lifestyles C1128Q (PL 4.3) Transfer of Leisure Contract support staff to Active Lifestyles C1128Q (PL 4.3) Transfer from Active Lifestyles C1128Q (PL 4.3) Transfer from Bereavement and Registrars (HW 3.4) Grounds maintenance budget. Cumulative minor variations. 773 (1,750) (1,750) (1,750) (1,750) (1,850) (1,850) (1,850) (1,861) (1,961)	* OTHER VA Strategic buc Waste popul. Veolia contra Other 2019/2	RIATIONS IN LEVEL OF EXPENDITURE dget - agreed pressures / service demands ation growth. act commitments co cost pressures	30,062	(16)	2,945	32,991	£000's 1,000 1,500 1,000 3,500 (171)
Transfer of SERCOP charges to Public Realm Management centralisation of SERCOP C1112Q (PL2.14). (1,750) revised Directorate Recharges HRRC contract variation including payment of LLW to all staff. Additional Employee Costs for TUPE true up within the Velioa Contract Transfer of Leisure Contract to Active Lifestyles C1128Q (PL 4.3) Transfer of Leisure Contract support staff to Active Lifestyles C1128Q (PL 4.3) Transfer from Active Lifestyles C1128Q (PL 4.3) Transfer from Bereavement and Registrars (HW 3.4) Grounds maintenance budget. Cumulative minor variations. (1,750) (1,750) (1,81) (1,104) (1,104) (1,104) (1,04)	* OTHER VA Strategic buc Waste popul Veolia contra Other 2019/2 Strategic buc Close Neight	RIATIONS IN LEVEL OF EXPENDITURE dget - agreed pressures / service demands ation growth. act commitments 0 cost pressures dget - agreed additional income / savings courhood Recycling Centres	30,062	(16)	2,945	32,991	£000's 1,000 1,500 1,000 3,500 (171)
Transfer of SERCOP charges to Public Realm Management centralisation of SERCOP C1112Q (PL2.14). (1,750) revised Directorate Recharges HRRC contract variation including payment of LLW to all staff. Additional Employee Costs for TUPE true up within the Velioa Contract Transfer of Leisure Contract to Active Lifestyles C1128Q (PL 4.3) Transfer of Leisure Contract support staff to Active Lifestyles C1128Q (PL 4.3) Transfer from Active Lifestyles C1128Q (PL 4.3) Transfer from Bereavement and Registrars (HW 3.4) Grounds maintenance budget. Cumulative minor variations. (1,750) (1,750) (18) (18) (181) (1,104) (1,104) (1,04)	* OTHER VA Strategic buc Waste popul Veolia contra Other 2019/2 Strategic buc Close Neight	RIATIONS IN LEVEL OF EXPENDITURE dget - agreed pressures / service demands ation growth. act commitments 0 cost pressures dget - agreed additional income / savings courhood Recycling Centres	30,062	(16)	2,945	32,991	£000's 1,000 1,500 1,000 3,500 (171)
HRRC contract variation including payment of LLW to all staff. Additional Employee Costs for TUPE true up within the Velioa Contract Transfer of Leisure Contract to Active Lifestyles C1128Q (PL 4.3) Transfer of Leisure Contract support staff to Active Lifestyles C1128Q (PL 4.3) Transfer from Active Lifestyles C1128Q (PL 4.3) Transfer from Bereavement and Registrars (HW 3.4) Grounds maintenance budget. 298 Cumulative minor variations. (384)	* OTHER VA Strategic buc Waste popul. Veolia contra Other 2019/2 Strategic buc Close Neight	RIATIONS IN LEVEL OF EXPENDITURE dget - agreed pressures / service demands ation growth. act commitments 00 cost pressures dget - agreed additional income / savings courhood Recycling Centres	30,062	(16)	2,945	32,991	£000's 1,000 1,500 1,000 3,500 (171)
Additional Employee Costs for TUPE true up within the Velioa Contract Transfer of Leisure Contract to Active Lifestyles C1128Q (PL 4.3) Transfer of Leisure Contract support staff to Active Lifestyles C1128Q (PL 4.3) Transfer from Active Lifestyles C1128Q (PL 4.3) Transfer from Bereavement and Registrars (HW 3.4) Grounds maintenance budget. Cumulative minor variations. 56 (384)	* OTHER VA Strategic buc Waste popul. Veolia contra Other 2019/2 Strategic buc Close Neight Other resour Revised Cap Transfer of S	RIATIONS IN LEVEL OF EXPENDITURE diget - agreed pressures / service demands ation growth. act commitments 00 cost pressures diget - agreed additional income / savings bourhood Recycling Centres ce changes ital Charges. ERCOP charges to Public Realm Management cer		• •	·		£000's 1,000 1,500 1,000 3,500 (171) (171)
Transfer of Leisure Contract to Active Lifestyles C1128Q (PL 4.3) Transfer of Leisure Contract support staff to Active Lifestyles C1128Q (PL 4.3) Transfer from Active Lifestyles C1128Q (PL 4.3) Transfer from Bereavement and Registrars (HW 3.4) Grounds maintenance budget. Cumulative minor variations. (181) (1,104) 103 298 (384)	* OTHER VA Strategic buc Waste popul. Veolia contra Other 2019/2 Strategic buc Close Neight Other resour. Revised Cap Transfer of S revised Direct	RIATIONS IN LEVEL OF EXPENDITURE dget - agreed pressures / service demands ation growth. act commitments 20 cost pressures dget - agreed additional income / savings courhood Recycling Centres ce changes ital Charges. ERCOP charges to Public Realm Management ceretorate Recharges		• •	·		1,000 1,500 1,500 1,000 3,500 (171) (171)
Transfer from Active Lifestyles C1128Q (PL 4.3) Transfer from Bereavement and Registrars (HW 3.4) Grounds maintenance budget. Cumulative minor variations. 103 298 56	* OTHER VA Strategic buc Waste popul. Veolia contra Other 2019/2 Strategic buc Close Neight Other resour Revised Cap Transfer of S revised Direc HRRC contra	RIATIONS IN LEVEL OF EXPENDITURE dget - agreed pressures / service demands ation growth. act commitments 20 cost pressures dget - agreed additional income / savings courhood Recycling Centres ce changes aital Charges. ERCOP charges to Public Realm Management cer ctorate Recharges act variation including payment of LLW to all staff.	tralisation of S	• •	·		1,000 1,500 1,500 1,000 3,500 (171) (171) 773 (1,750) 118 485
Transfer from Bereavement and Registrars (HW 3.4) Grounds maintenance budget. 298 Cumulative minor variations. 56 (384)	* OTHER VA Strategic buc Waste popul. Veolia contra Other 2019/2 Strategic buc Close Neight Other resour. Revised Cap Transfer of S revised Direc HRRC contra Additional Er	RIATIONS IN LEVEL OF EXPENDITURE dget - agreed pressures / service demands ation growth. act commitments do cost pressures dget - agreed additional income / savings courhood Recycling Centres dee changes dital Charges. ERCOP charges to Public Realm Management ceretorate Recharges act variation including payment of LLW to all staff. imployee Costs for TUPE true up within the Velioa C	tralisation of S	• •	·		£000's 1,000 1,500 1,000 3,500 (171) (171) 773 (1,750) 118 485 818
Cumulative minor variations. 56 (384)	* OTHER VA Strategic buc Waste popul. Veolia contra Other 2019/2 Strategic buc Close Neight Other resour. Revised Cap Transfer of S revised Direc HRRC contra Additional Er Transfer of L Transfer of L Transfer of L	RIATIONS IN LEVEL OF EXPENDITURE dget - agreed pressures / service demands ation growth. act commitments 00 cost pressures dget - agreed additional income / savings bourhood Recycling Centres ce changes ital Charges. ERCOP charges to Public Realm Management cer ctorate Recharges act variation including payment of LLW to all staff. inployee Costs for TUPE true up within the Velioa C eisure Contract to Active Lifestyles C1128Q (PL 4.3 eisure Contract support staff to Active Lifestyles C1	tralisation of S	SERCOP C11	·		1,000 1,500 1,000 3,500 (171) (171) 773 (1,750) 118 485 818 (181) (1,104)
(384)	* OTHER VA Strategic buc Waste popul. Veolia contra Other 2019/2 Strategic buc Close Neight Other resour Revised Cap Transfer of S revised Direc HRRC contra Additional Er Transfer of L Transfer of L Transfer fon	RIATIONS IN LEVEL OF EXPENDITURE dget - agreed pressures / service demands ation growth. act commitments 20 cost pressures dget - agreed additional income / savings courhood Recycling Centres ce changes atial Charges. ERCOP charges to Public Realm Management cere ctorate Recharges act variation including payment of LLW to all staff. mployee Costs for TUPE true up within the Velioa Ce eisure Contract to Active Lifestyles C1128Q (PL 4.3) eisure Contract support staff to Active Lifestyles C1 n Active Lifestyles C1128Q (PL 4.3)	ontract	SERCOP C11	·		1,000 1,500 1,500 1,000 3,500 (171) (171) 773 (1,750) 118 485 818 (181) (1,104)
	* OTHER VA Strategic buc Waste popul Veolia contra Other 2019/2 Strategic buc Close Neight Other resour Revised Cap Transfer of S revised Direc HRRC contra Additional Er Transfer of L Transfer fon Transfer fron Transfer fron	RIATIONS IN LEVEL OF EXPENDITURE dget - agreed pressures / service demands ation growth. act commitments 20 cost pressures dget - agreed additional income / savings courhood Recycling Centres description of the country of the co	ontract	SERCOP C11	·		1,000 1,500 1,500 1,000 3,500 (171) (171) 773 (1,750) 118 485 818 (181) (1,104) (1,104) 103 298
	* OTHER VA Strategic buc Waste popul Veolia contra Other 2019/2 Strategic buc Close Neight Other resour Revised Cap Transfer of S revised Direc HRRC contra Additional Er Transfer of L Transfer fon Transfer fron Transfer fron	RIATIONS IN LEVEL OF EXPENDITURE dget - agreed pressures / service demands ation growth. act commitments 20 cost pressures dget - agreed additional income / savings courhood Recycling Centres description of the country of the co	ontract	SERCOP C11	·		1,000 1,500 1,500 1,000 3,500 (171) (171) 773 (1,750) 118 485 818 (181) (1,104) (1,104) 103 298
	* OTHER VA Strategic buc Waste popul Veolia contra Other 2019/2 Strategic buc Close Neight Other resour Revised Cap Transfer of S revised Direc HRRC contra Additional Er Transfer of L Transfer fon Transfer fron Transfer fron	RIATIONS IN LEVEL OF EXPENDITURE dget - agreed pressures / service demands ation growth. act commitments 20 cost pressures dget - agreed additional income / savings courhood Recycling Centres description of the country of the co	ontract	SERCOP C11	·		1,000 1,500 1,500 1,000 3,500 (171) (171) 773 (1,750) 118 485 818 (181) (1,104) (1,104) 103 298
TOTAL OTHER VARIATIONS IN RESOURCE 2,945	* OTHER VA Strategic buc Waste popul Veolia contra Other 2019/2 Strategic buc Close Neight Other resour Revised Cap Transfer of S revised Direc HRRC contra Additional Er Transfer of L Transfer fon Transfer fron Transfer fron	RIATIONS IN LEVEL OF EXPENDITURE dget - agreed pressures / service demands ation growth. act commitments 20 cost pressures dget - agreed additional income / savings courhood Recycling Centres description of the country of the co	ontract	SERCOP C11	·		1,000 1,500 1,500 1,000 3,500 (171) (171) 773 (1,750) 118 485 818 (181) (1,104) 103 298
TOTAL OTHER VARIATIONS IN RESOURCE 2,945	* OTHER VA Strategic buc Waste popul Veolia contra Other 2019/2 Strategic buc Close Neight Other resour Revised Cap Transfer of S revised Direc HRRC contra Additional Er Transfer of L Transfer fon Transfer fron Transfer fron	RIATIONS IN LEVEL OF EXPENDITURE dget - agreed pressures / service demands ation growth. act commitments 20 cost pressures dget - agreed additional income / savings courhood Recycling Centres description of the country of the co	ontract	SERCOP C11	·		1,000 1,500 1,500 1,000 3,500 (171) (171) 773 (1,750) 118 485 818 (181) (1,104) 103 298 56
	* OTHER VA Strategic buc Waste popul Veolia contra Other 2019/2 Strategic buc Close Neight Other resour Revised Cap Transfer of S revised Direc HRRC contra Additional Er Transfer of L Transfer fon Transfer fron Transfer fron	RIATIONS IN LEVEL OF EXPENDITURE dget - agreed pressures / service demands ation growth. act commitments 20 cost pressures dget - agreed additional income / savings courhood Recycling Centres description of the country of the co	ontract	SERCOP C11	·		1,000 1,500 1,500 1,000 3,500 (171) (171) 773 (1,750) 118 485 818 (181) (1,104) 103 298 56

PLACE PUBLIC REALM PARKING

COST CENTRE: C1120Q

	T	ODICINAL	\/ori-+:	in Laurel -f	OBIONAL			
FORECAST		ORIGINAL BUDGET		in Level of ure on (A)	ORIGINAL BUDGET	%		
2019/20	DESCRIPTION	2019/20	Inflation	* Other	2020/21	CHANGE		
2010/20	BESSIAN TIGHT	(A)	(B)	(C)	(D)	(E)		
£000's		£000's	£000's	£000's	£000's	%		
	Employees	4,375	83	791	5,249	20		
1	Premises related expenditure	189	-	-	189	-		
	Supplies and Services	1,234	-	(13)	1,221	(1		
	Third Party Payments	187	-	-	187	-,		
	Transfer Payments Transport related expenditure	-	-	(42)	- 67	n/a		
	Recharges from other services	80 93	-	(13) (87)	6	(16 (94		
			-	` ′				
6,158	TOTAL EXPENDITURE	6,158	83	678	6,919	12		
-	Government Grants	-	-	-	-	n/a		
(04.405)	Other Grants, reimbursements and contributions	(40,000)	- (40)	(4.000)	(00 700)	n/a		
(21,435)	Customer and Client Receipts Interest Receivable	(18,832)	(16)	(4,880)	(23,728)	26 n/a		
_	Recharges to other services	1 [1	-	_	_ []	n/a		
		(40,000)		(4.000)	(00.700)			
(21,435)	TOTAL INCOME	(18,832)	(16)	(4,880)	(23,728)	26		
(15,277)	NET CONTROLLABLE COST	(12,674)	67	(4,202)	(16,809)	33		
040	Comited Observes	040		(40=)	46.1	10.0		
616	Capital Charges	616	-	(185)	431	(30		
_	Intangible Charges REFCUS	-	-	-	-	n/a		
1	Corporate support services bought in	818	-	(818)	-	n/a (100		
	TOTAL UNCONTROLLABLE COST				404			
1,434	TOTAL UNCONTROLLABLE COST	1,434		(1,003)	431	(70		
(13,843)	NET COST OF SERVICE	(11,240)	67	(5,205)	(16,378)	46		
						,		
-	Contributions to / (from) Earmarked Reserves	- 1	-	-	-	n/a		
]	Contributions to / (from) Capital Reserves: Financing of Capital Expenditure	- 1	-	-	-	n/a n/a		
]	Provision for Repayment of External Loans	1 [1	_	_	_ []	n/a		
_	Contribution to / (from) General Balances	_ [_	_	_	n/a		
_	TOTAL APPROPRIATIONS	- 1	_	-	-	n/a		
		I I						
(13,843)	TOTAL NET EXPENDITURE	(11,240)	67	(5,205)	(16,378)	46		
	RIATIONS IN LEVEL OF EXPENDITURE					£000's		
Strategic bud	dget - agreed pressures / service demands							
						-		
Strategic bud	dget - agreed additional income / savings							
	Pay and Display Charges by 10p per linear tariff					(800		
	EO's to increase parking enforcement					(1,360		
	ra upgrades and additional enforcement using came					(1,200		
0 0	s and Lines replacement programme to increase en	rorcement				(315		
	enforcement measures					(100 (115		
minoduction	of emissions based parking income charges					(115		
						(3,890		
]						(3,000		
Other resource changes								
Other resource	ce changes							
						(185		
Revised Cap	ital Charges.	tralisation of SE	ERCOP C111	2Q (PL2.14).				
Revised Cap Transfer of S		tralisation of SE	ERCOP C111	2Q (PL2.14).		(818		
Revised Cap Transfer of S Revised Dire Income realig	ital Charges. ERCOP charges to Public Realm Management cen ctorate Recharges gnments to reflect current operational demand	tralisation of SE	ERCOP C111	2Q (PL2.14).		(818 (85		
Revised Cap Transfer of S Revised Dire Income realig	ital Charges. ERCOP charges to Public Realm Management cen ctorate Recharges	tralisation of SE	ERCOP C111	2Q (PL2.14).		(818 (85 (206		
Revised Cap Transfer of S Revised Dire Income realig	ital Charges. ERCOP charges to Public Realm Management cen ctorate Recharges gnments to reflect current operational demand	tralisation of SE	ERCOP C111	2Q (PL2.14).		(818 (85 (206		
Revised Cap Transfer of S Revised Dire Income realig	ital Charges. ERCOP charges to Public Realm Management cen ctorate Recharges gnments to reflect current operational demand	tralisation of SE	ERCOP C111	2Q (PL2.14).		(818 (85 (206		
Revised Cap Transfer of S Revised Dire Income realig	ital Charges. ERCOP charges to Public Realm Management cen ctorate Recharges gnments to reflect current operational demand	tralisation of SE	ERCOP C111	2Q (PL2.14).		(818 (85 (206		
Revised Cap Transfer of S Revised Dire Income realig	ital Charges. ERCOP charges to Public Realm Management cen ctorate Recharges gnments to reflect current operational demand	tralisation of SE	ERCOP C111	2Q (PL2.14).		(818 (85 (206		
Revised Cap Transfer of S Revised Dire Income realig	ital Charges. ERCOP charges to Public Realm Management cen ctorate Recharges gnments to reflect current operational demand	tralisation of SE	ERCOP C111	2Q (PL2.14).		(818 (85 (206		
Revised Cap Transfer of S Revised Dire Income realig	ital Charges. ERCOP charges to Public Realm Management cen ctorate Recharges gnments to reflect current operational demand	tralisation of SE	ERCOP C111	2Q (PL2.14).		(818 (85 (206 (21		
Revised Cap Transfer of S Revised Dire Income realiç Cumulative n	ital Charges. ERCOP charges to Public Realm Management cen ctorate Recharges gnments to reflect current operational demand	tralisation of SE	ERCOP C111	2Q (PL2.14).		(185 (818 (85 (206 (21 (1,315 (5,205		

PLACE PUBLIC REALM PUBLIC PROTECTION

COST CENTRE: C1121Q

		ORIGINAL	Variations	in Level of	ORIGINAL	
FORECAST	DECORIDATION	BUDGET		ure on (A)	BUDGET	%
2019/20	DESCRIPTION	2019/20 (A)	Inflation (B)	* Other (C)	2020/21 (D)	CHANGE (E)
£000's		£000's	£000's	£000's	£000's	(L) %
3,324	Employees	3,284	56	(142)	3,198	(3)
	Premises related expenditure	108	=	-	108	-
	Supplies and Services Third Party Payments	191	-	(37)	154 10	(19)
	Transfer Payments	10	-	-	- 10	- n/a
	Transport related expenditure	-	=	-	-	n/a
	Recharges from other services	118	-	(71)	47	(60)
3,751	TOTAL EXPENDITURE	3,711	56	(250)	3,517	(5)
1	Government Grants	-	-	-	-	n/a
` '	Other Grants, reimbursements and contributions	(138)	- (4)	(0.704)	(138)	-
\ /	Customer and Client Receipts Interest Receivable	(310)	(1) -	(3,704)	(4,015)	1,195 n/a
1	Recharges to other services	(3,881)	-	3,453	(428)	(89)
\	TOTAL INCOME	(4,329)	(1)	(251)	(4,581)	6
(1,200)		(1,020)	(.)	(20.7)	(1,221)	
(538)	NET CONTROLLABLE COST	(618)	55	(501)	(1,064)	72
23	Capital Charges	23	_	(23)	_	(100)
	Intangible Charges		-	26	26	(100) n/a
	REFCUS	-	=	-	-	n/a
	Corporate support services bought in	589	-	(589)	-	(100)
612	TOTAL UNCONTROLLABLE COST	612	-	(586)	26	(96)
		(0)		(4.00=)	(4.000)	4= 000
74	NET COST OF SERVICE	(6)	55	(1,087)	(1,038)	17,200
_	Contributions to / (from) Earmarked Reserves	_	_	_	-	n/a
	Contributions to / (from) Capital Reserves:	-	=	-	-	n/a
-	Financing of Capital Expenditure	-	-	-	-	n/a
-	Provision for Repayment of External Loans	-	=	-	-	n/a
	Contribution to / (from) General Balances TOTAL APPROPRIATIONS	-		-	-	n/a n/a
-	TOTAL AFFROPRIATIONS	-	-	-		II/a
74	TOTAL NET EXPENDITURE	(6)	55	(1,087)	(1,038)	17,200
* OTHER VAI	RIATIONS IN LEVEL OF EXPENDITURE				ſ	£000's
	get - agreed pressures / service demands					2000
						-
	get - agreed additional income / savings					/==:
Suuplies and	Services Savings					(53)
					-	(53)
Other resource	e changes				ļ	()
\	One ital Observe					_
	Capital Charges. ERCOP charges to Public Realm Management cent	tralisation of QE	RCOP C111	20 (Pl 2 14)		3 (589)
	Directorate Recharges	a anoution of OL		- ≪ (1 L∠.17).		(58)
Transfer of Ar	nti Social Behaviour Team to Violence Reduction No	etwork Division	al Reorganisa	ation C1122Q	(PL8.4)	(229)
	ome opportunities across services.					(199)
Cumulative m	ninor variations.					38
 					(1,034)	
					,	
TOTAL OTHER VARIATIONS IN RESOURCE					(1,087)	

PLACE PUBLIC REALM PARTNERSHIP & INTELLIGENCE SUPPORT

COST CENTRE: C1122Q

BUDGET			ORIGINAL	Variations	in Level of	ORIGINAL	
COURT COUR			1		. ,		
2,002	2019/20	DESCRIPTION	1				
2,102 Employees 2,102 - (2,102) - (100	£000's						, ,
611 Supplies and Services		Employees				-	(100)
134 Third Party Payments				-	` '	-	(100)
Transfer Payments				-	` '	-	(100)
45 Transport related expenditure 45			134	-	(134)	-	(100) n/a
3,070 TOTAL EXPENDITURE 3,070 - (3,070) - (100	45	Transport related expenditure	45	-	(45)	-	(100)
Contributions to / (from) Earmarked Reserves Contributions to / (from) Capital Expenditure Contributions Contributions to / (from) Capital Expenditure Contributions Contributions to / (from) Capital Expenditure Contributions 176	Recharges from other services	176	-	(176)	-	(100)	
(20) Other Grants, reimbursements and contributions (20) - 20 - (100	3,070	TOTAL EXPENDITURE	3,070	-	(3,070)	-	(100)
(139) Customer and Client Receipts (139) - 139 - (100			- (00)	-		-	n/a
Interest Receivable				-		-	
			(100)	-		-	(100) n/a
2,099 NET CONTROLLABLE COST 2,099 - (2,099) - (100	(812)	Recharges to other services	(812)	-	812	•	(100)
- Capital Charges - Intangible Charges - REFCUS - REFCUS	(971)	TOTAL INCOME	(971)	-	971	-	(100)
- Capital Charges - Intangible Charges - REFCUS - REFCUS							
Intangible Charges	2,099	NET CONTROLLABLE COST	2,099	-	(2,099)	-	(100)
REFCUS			-	-	-	-	n/a
397 Corporate support services bought in 397 - (397) - (100 397) TOTAL UNCONTROLLABLE COST 397 - (397) - (100 2,496) TOTAL UNCONTROLLABLE COST 397 - (2,496) - (2,496) - (100 2,496) - (100 2,496) - (2,496) - (100 2,496) - (100			-	-	-	-	n/a
397 - (397) - (100			- 207	-	(207)	-	n/a
2,496 NET COST OF SERVICE 2,496 - (2,496) - (100 - Contributions to / (from) Earmarked Reserves					, ,		` '
- Contributions to / (from) Earmarked Reserves	397	TOTAL UNCONTROLLABLE COST	391	-	(397)	-	(100)
Contributions to / (from) Capital Reserves: Financing of Capital Expenditure Provision for Repayment of External Loans Contribution to / (from) General Balances TOTAL APPROPRIATIONS TOTAL NET EXPENDITURE 2,496 TOTAL NET EXPENDITURE \$\frac{\text{2}}{\text{2}}\$ OTHER VARIATIONS IN LEVEL OF EXPENDITURE Strategic budget - agreed pressures / service demands Strategic budget - agreed additional income / savings Other resource changes Transfer of Partnership & Intelligence Support to Violence Reduction Network, Divisional Reorganisation C1122Q (PL8. (2,496))	2,496	NET COST OF SERVICE	2,496	-	(2,496)	-	(100)
Contributions to / (from) Capital Reserves: Financing of Capital Expenditure Provision for Repayment of External Loans Contribution to / (from) General Balances TOTAL APPROPRIATIONS TOTAL NET EXPENDITURE 2,496 TOTAL NET EXPENDITURE \$\frac{\text{2}}{\text{2}}\$ OTHER VARIATIONS IN LEVEL OF EXPENDITURE Strategic budget - agreed pressures / service demands Strategic budget - agreed additional income / savings Other resource changes Transfer of Partnership & Intelligence Support to Violence Reduction Network, Divisional Reorganisation C1122Q (PL8. (2,496))							
Financing of Capital Expenditure Provision for Repayment of External Loans Contribution to / (from) General Balances	-		-	-	-	-	n/a
Provision for Repayment of External Loans Contribution to / (from) General Balances n/ / TOTAL APPROPRIATIONS - TOTAL APPROPRIATIONS n/ 2,496 TOTAL NET EXPENDITURE 2,496 - (2,496) - (100 **OTHER VARIATIONS IN LEVEL OF EXPENDITURE Strategic budget - agreed pressures / service demands Strategic budget - agreed additional income / savings Other resource changes Transfer of Partnership & Intelligence Support to Violence Reduction Network, Divisional Reorganisation C1122Q (PL8. (2,496)) (2,496)			-	-	-	-	n/a n/a
TOTAL APPROPRIATIONS			-	-	-	-	n/a
2,496 TOTAL NET EXPENDITURE **OTHER VARIATIONS IN LEVEL OF EXPENDITURE Strategic budget - agreed pressures / service demands		Contribution to / (from) General Balances	-	-	-	-	n/a
*OTHER VARIATIONS IN LEVEL OF EXPENDITURE Strategic budget - agreed pressures / service demands	-	TOTAL APPROPRIATIONS	-	-	-	-	n/a
*OTHER VARIATIONS IN LEVEL OF EXPENDITURE Strategic budget - agreed pressures / service demands	2.496	TOTAL NET EXPENDITURE	2.496	_	(2.496)	_	(100)
Strategic budget - agreed pressures / service demands Strategic budget - agreed additional income / savings Other resource changes Transfer of Partnership & Intelligence Support to Violence Reduction Network, Divisional Reorganisation C1122Q (PL8. (2,496))			,		(,,		
Strategic budget - agreed additional income / savings Other resource changes Transfer of Partnership & Intelligence Support to Violence Reduction Network, Divisional Reorganisation C1122Q (PL8. (2,496))							£000's
Other resource changes Transfer of Partnership & Intelligence Support to Violence Reduction Network, Divisional Reorganisation C1122Q (PL8. (2,496))	Strategic bud	get - agreed pressures / service demands					
Other resource changes Transfer of Partnership & Intelligence Support to Violence Reduction Network, Divisional Reorganisation C1122Q (PL8. (2,496))							
Other resource changes Transfer of Partnership & Intelligence Support to Violence Reduction Network, Divisional Reorganisation C1122Q (PL8. (2,496))							
Other resource changes Transfer of Partnership & Intelligence Support to Violence Reduction Network, Divisional Reorganisation C1122Q (PL8. (2,496))							
Other resource changes Transfer of Partnership & Intelligence Support to Violence Reduction Network, Divisional Reorganisation C1122Q (PL8. (2,496))	Strategic bud	get - agreed additional income / savings					<u>-</u>
Transfer of Partnership & Intelligence Support to Violence Reduction Network, Divisional Reorganisation C1122Q (PL8. (2,496)							
Transfer of Partnership & Intelligence Support to Violence Reduction Network, Divisional Reorganisation C1122Q (PL8. (2,496)							
Transfer of Partnership & Intelligence Support to Violence Reduction Network, Divisional Reorganisation C1122Q (PL8. (2,496)							
Transfer of Partnership & Intelligence Support to Violence Reduction Network, Divisional Reorganisation C1122Q (PL8. (2,496)							
Transfer of Partnership & Intelligence Support to Violence Reduction Network, Divisional Reorganisation C1122Q (PL8. (2,496)							
Transfer of Partnership & Intelligence Support to Violence Reduction Network, Divisional Reorganisation C1122Q (PL8. (2,496)							
Transfer of Partnership & Intelligence Support to Violence Reduction Network, Divisional Reorganisation C1122Q (PL8. (2,496)	Other resource	ce changes					-
(2,496	Transfer of P	artnership & Intelligence Support to Violence Reduc	ction Network,	Divisional Re	organisation C	C1122Q (PL8.	(2,496)
(2,496							
(2,496							
(2,496							
(2,490							(0.406)
l l							(∠,496)
TOTAL OTHER VARIATIONS IN RESOURCE (2,496	TOTAL OTH	ER VARIATIONS IN RESOURCE					(2,496)

PLACE PUBLIC REALM LICENSING SUMMARY

COST CENTRE: C1123Q

ORIGINAL Variation	ns in Level of	ORIGINAL				
	liture on (A)	BUDGET	%			
2019/20 DESCRIPTION 2019/20 Inflation	* Other	2020/21	CHANGE			
(A) (B) £000's £000's	(C) £000's	(D) £000's	(E) %			
	7 (14)		(2)			
38 Premises related expenditure 38	12		32			
40 Supplies and Services 40 165 Third Party Payments 126	-	40 126	-			
- Transfer Payments	.	-	n/a			
1 Transport related expenditure 1	-	1	-			
3 Recharges from other services 3	 		100			
11	7 1	566	1			
- Government Grants		-	n/a			
- Other Grants, reimbursements and contributions - (857) Customer and Client Receipts (957)	9) 58	(908)	n/a (5)			
- Interest Receivable		(000)	n/a			
(6) Recharges to other services (6)	. 6	-	(100)			
(863) TOTAL INCOME (963)	9) 64	(908)	(6)			
(266) NET CONTROLLABLE COST (405)	2) 65	(342)	(16)			
- Capital Charges	. _		n/a			
- Intangible Charges			n/a			
- REFCUS	-	-	n/a			
17 Corporate support services bought in 17	(17)	-	(100)			
17 TOTAL UNCONTROLLABLE COST 17	(17)	-	(100)			
(249) NET COST OF SERVICE (388)	2) 48	(342)	(12)			
- Contributions to / (from) Earmarked Reserves -	. -	_	n/a			
- Contributions to / (from) Capital Reserves:		_	n/a			
- Financing of Capital Expenditure -	. -	-	n/a			
- Provision for Repayment of External Loans -		-	n/a			
- Contribution to / (from) General Balances -		-	n/a			
- TOTAL APPROPRIATIONS -	-	-	n/a			
(249) TOTAL NET EXPENDITURE (388)	2) 48	(342)	(12)			
* OTHER VARIATIONS IN LEVEL OF EXPENDITURE			£000's			
Strategic budget - agreed pressures / service demands			20003			
			-			
Strategic budget - agreed additional income / savings						
			-			
Other resource changes						
Payieed Capital Charges						
Revised Capital Charges. Transfer of SERCOP charges to Public Realm Management centralisation of SERCOP C1112Q (PL2.14).						
Revised Directorate Recharges	~ ().	•	(17) 3			
Transfer of 0.5 fte to Licensing from C1618Q (HW 3.7)			17			
Cumulative minor variations.			45			
			48			
			40			
TOTAL OTHER VARIATIONS IN RESOURCE			40			

PLACE PUBLIC REALM NEIGHBOURHOOD OPERATIONS

COST CENTRE: C1124Q

		ORIGINAL		in Level of	ORIGINAL	
FORECAST	DESCRIPTION	BUDGET 2019/20	Expenditu Inflation	ure on (A) * Other	2020/21	% CHANGE
2019/20	DESCRIPTION	(A)	(B)	(C)	(D)	(E)
£000's		£000's	£000's	£000's	£000's	%
	Employees	1,644	33	(34)	1,643	(0)
113	Premises related expenditure	113	-	- '	113	- '
	Supplies and Services	93	-	-	93	-
	Third Party Payments	45	-	(7)	38	(16)
	Transfer Payments	-	-	-	-	n/a
	Transport related expenditure	3	-	- (0.4)	3	-
	Recharges from other services	157	-	(34)	123	(22)
	TOTAL EXPENDITURE	2,055	33	(75)	2,013	(2)
-	Government Grants	-	-	-	-	n/a
- (407)	Other Grants, reimbursements and contributions	- (470)	-	- (00)	(400)	n/a
(167)	Customer and Client Receipts Interest Receivable	(178)	-	(20)	(198)	11
(97)	Recharges to other services	(97)	_	_	(97)	n/a -
	-	` ′		(00)	`	
(264)	TOTAL INCOME	(275)	-	(20)	(295)	7
1,745	NET CONTROLLABLE COST	1,780	33	(95)	1,718	(3)
1,745	NET CONTROLLABLE COST	1,700	33	(93)	1,710	(3)
	Capital Charges	6	-	(1)	5	(17)
-	Intangible Charges	-	-	'-	-	n/a
	REFCUS	-	-	-	-	n/a
276	Corporate support services bought in	276	-	(276)	-	(100)
282	TOTAL UNCONTROLLABLE COST	282	-	(277)	5	(98)
2,027	NET COST OF SERVICE	2,062	33	(372)	1,723	(16)
		1 1				, 1
-	Contributions to / (from) Earmarked Reserves	-	-	-	-	n/a
-	Contributions to / (from) Capital Reserves: Financing of Capital Expenditure	-	-	-	-	n/a
-	Provision for Repayment of External Loans	-	-	-	_ [n/a n/a
	Contribution to / (from) General Balances		-	_]	n/a
_	TOTAL APPROPRIATIONS	_	_	_	_	n/a
_	TOTAL AFFROFRIATIONS	-		_	-	11/4
2,027	TOTAL NET EXPENDITURE	2,062	33	(372)	1,723	(16)
* OTHER VA	RIATIONS IN LEVEL OF EXPENDITURE				[£000's
	get - agreed pressures / service demands					2000
Strategic bud	get - agreed additional income / savings					-
Strategie buu	go. agrood additional moonto / advinga					
1						
1						
1						
Other resource	ce changes					-
5						
Revised Capital Charges.						(1)
Transfer of S	ERCOP charges to Public Realm Management cent	ralisation of SI	ERCOP C111	2Q (PL2.14).		(276)
Revised Dire	ctorate Recharges					(95)
1						
						(372)
						(0.2)
TOTAL OTH	ER VARIATIONS IN RESOURCE					(372)
						. ,

PLACE PUBLIC REALM COMMUNITY SAFETY MANAGEMENT

COST CENTRE: C1129Q

E0055:5=		ORIGINAL		in Level of	ORIGINAL	0.
FORECAST 2019/20	DESCRIPTION	BUDGET 2019/20	Expendite Inflation	ure on (A) * Other	BUDGET 2020/21	% CHANGE
2018/20	DECOME HON	(A)	(B)	(C)	(D)	(E)
£000's		£000's	£000's	£000's	£000's	%
	Employees	277	-	(277)	-	(100)
	Premises related expenditure Supplies and Services	- 4	- -	(4)	-	n/a (100)
	Third Party Payments	-	-	(4)	-	(100) n/a
-	Transfer Payments	-	-	-	-	n/a
	Transport related expenditure	-	-	-	-	n/a
	Recharges from other services TOTAL EXPENDITURE	285	-	(4) (285)	-	(100) (100)
-	Government Grants	-	-	-	-	n/a
-	Other Grants, reimbursements and contributions	-	-	-	-	n/a
	Customer and Client Receipts	-	-	-	-	n/a
	Interest Receivable Recharges to other services	(548)	-	- 548	-	n/a (100)
	TOTAL INCOME	(548)	-	548	_	(100)
(0+0)		(040)		U		(100)
(263)	NET CONTROLLABLE COST	(263)	-	263	-	(100)
_	Capital Charges		-	-	-	n/a
	Intangible Charges	-	-	-	-	n/a
	REFCUS	-	-	(0.4)	-	n/a
	Corporate support services bought in TOTAL UNCONTROLLABLE COST	34	-	(34)	-	(100)
34	IOTAL UNCONTROLLABLE COST	34	=	(34)	-	(100)
(229)	NET COST OF SERVICE	(229)	_	229	-	(100)
		· · · /				(2)
-	Contributions to / (from) Earmarked Reserves	-	-	-	-	n/a
-	Contributions to / (from) Capital Reserves: Financing of Capital Expenditure	<u>-</u>	- -	<u>-</u>	<u> </u>	n/a n/a
-	Provision for Repayment of External Loans	-	-	-	_	n/a
-	Contribution to / (from) General Balances	-		-	-	n/a
-	TOTAL APPROPRIATIONS	-	-	-	-	n/a
(220)	TOTAL NET EVDENDITURE	(220)		220		(400)
(229)	TOTAL NET EXPENDITURE	(229)	-	229	-	(100)
	RIATIONS IN LEVEL OF EXPENDITURE					£000's
Strategic bud	get - agreed pressures / service demands					_
Strategic budget - agreed additional income / savings						
Other resource changes						-
Transfer of Community Safety Management to Violence Reduction Network, Divisional Reorganisation C1122Q (PL8.4)						229
						220
						229
TOTAL OTH	ER VARIATIONS IN RESOURCE					229

PLACE PUBLIC REALM INDEPENDENT TRAVEL SERVICE

COST CENTRE: C1245Q

	I	ORIGINAL	Variations	in Level of	ORIGINAL	
FORECAST		BUDGET		re on (A)	BUDGET	%
2019/20	DESCRIPTION	2019/20	Inflation	* Other	2020/21	CHANGE
00001-		(A)	(B)	(C)	(D)	(E)
£000's	Employees	£000's 1,044	£000's	£000's 639	£000's 1.702	% 63
	Premises related expenditure	67	-	34	101	51
21	Supplies and Services	21	-	19	40	90
	Third Party Payments	65	-	35	100	54
	Transfer Payments Transport related expenditure	271 10,018	-	- 1,126	271 11,144	- 11
-	Recharges from other services	- 10,010	-	-	- 11,144	n/a
12,923	TOTAL EXPENDITURE	11,486	19	1,853	13,358	16
-	Government Grants	-	-	-	-	n/a
(216)	Other Grants, reimbursements and contributions	(393)	-	(3)	(396)	1
-	Customer and Client Receipts	-	-	-	-	n/a
(250)	Interest Receivable Recharges to other services	(308)	-	134	(174)	n/a (44)
	TOTAL INCOME	(701)		131	(570)	(19)
(400)	TOTAL INCOME	(101)		101	(370)	(13)
12,457	NET CONTROLLABLE COST	10,785	19	1,984	12,788	19
_	Capital Charges	_	_	_		n/a
1	Intangible Charges	6	-	1	7	17
-	REFCUS	-	-	-	-	n/a
	Corporate support services bought in	7,239	-	(7,239)	-	(100)
7,245	TOTAL UNCONTROLLABLE COST	7,245	-	(7,238)	7	(100)
19,702	NET COST OF SERVICE	18,030	19	(5,254)	12,795	(29)
	Contributions to / (from) Earmarked Reserves	_			_ [n/a
	Contributions to / (from) Capital Reserves:	_			-	n/a
	Financing of Capital Expenditure	-			-	n/a
	Provision for Repayment of External Loans	-			-	n/a
	Contribution to / (from) General Balances TOTAL APPROPRIATIONS	-			-	n/a n/a
	TOTAL AFFRONKIATIONS	-		_	-	11/a
19,702	TOTAL NET EXPENDITURE	18,030	19	(5,254)	12,795	(29)
* OTHER VA	ARIATIONS IN LEVEL OF EXPENDITURE				ſ	£000's
Strategic bud	dget - agreed pressures / service demands					
SEN transpo	rt Growth.					2,000
Otroto : I	dock consolidable on the Control of					2,000
	<u>lget - agreed additional income / savings</u> rent Dementia Service and Older Peoples Transpor	t services				(118)
COMBINE OU	Tent Benneritia Gervice and Glaci i copies Transpor	t services.				(110)
041						(118)
Other resour	ce changes					
	oital Charges.					1
	SERCOP charges from previous Directorate codes.					(7,239)
	charges to other services and other Local Authoritic ninor variations.	es				134
Cumulative f	illioi valialiulis.					(32)
						(7,136)
TOTAL OTH	IED VADIATIONS IN DESCURE					(F.0F.1)
IUIAL OTH	IER VARIATIONS IN RESOURCE					(5,254)

PLACE PUBLIC REALM CROYDON TRANSPORT SERVICE (CTS)

COST CENTRE: C1678Q

		ORIGINAL	Variations	in Level of	ORIGINAL	
FORECAST		BUDGET		ure on (A)	BUDGET	%
2019/20	DESCRIPTION	2019/20	Inflation	* Other	2020/21	CHANGE
C000!-		(A)	(B)	(C)	(D)	(E)
£000's	Employees	£000's 496	£000's	£000's	£000's 530	% 7
	Premises related expenditure	-	-	-	-	n/a
3	Supplies and Services	3	-	-	3	-
4	Third Party Payments	4	-	-	4	-
	Transfer Payments	-	-	-	-	n/a
	Transport related expenditure Recharges from other services	72	-	(72)	_	n/a (100)
	TOTAL EXPENDITURE	575	10	(48)	537	(7)
	Government Grants	373	10	(40)	337	
1	Other Grants, reimbursements and contributions	_			-	n/a n/a
1	Customer and Client Receipts	-			-	n/a
	Interest Receivable	-			-	n/a
-	Recharges to other services	-			-	n/a
-	TOTAL INCOME	-	-	-	-	n/a
603	NET CONTROLLABLE COST	575	10	(48)	537	(7)
	Capital Charges	· · · · · · · · · · · · · · · · · · ·				n/a
	Intangible Charges	-			-	n/a n/a
	REFCUS	-			-	n/a
-	Corporate support services bought in	-	-	-	-	n/a
-	TOTAL UNCONTROLLABLE COST	-	-	-	-	n/a
603	NET COST OF SERVICE	575	10	(48)	537	(7)
000	HET GOOT OF GERVICE	070	10	(40)		(1)
-	Contributions to / (from) Earmarked Reserves	-			-	n/a
-	Contributions to / (from) Capital Reserves:	-			-	n/a
-	Financing of Capital Expenditure	-			-	n/a
-	Provision for Repayment of External Loans Contribution to / (from) General Balances	-	-			n/a n/a
	TOTAL APPROPRIATIONS	-	-	-	-	n/a
603	TOTAL NET EXPENDITURE	575	10	(48)	537	(7)
* OTHER VA	RIATIONS IN LEVEL OF EXPENDITURE					£000's
Strategic bud	get - agreed pressures / service demands					
						-
Strategic bud	get - agreed additional income / savings					
Other resource	ce changes					=
Transfer to O	8 D Diago and Possurosa (DED 2.0) C46760					(70)
	& P Place and Resources (RED 2.9) C1676Q ninor variations.					(72) 24
Jamaiative II						
						(48)
						(40)
TOTAL OTHE	ER VARIATIONS IN RESOURCE					(48)

PLACE PUBLIC REALM PUBLIC REALM MANAGEMENT

COST CENTRE: C1112Q

		ORIGINAL		in Level of	ORIGINAL	
FORECAST	DECODIDATION	BUDGET		ure on (A)	BUDGET	% OUANOE
2019/20	DESCRIPTION	2019/20 (A)	Inflation (B)	* Other (C)	2020/21 (D)	CHANGE (E)
£000's		£000's	£000's	£000's	£000's	(∟) %
-	Employees	-	3	138	141	n/a
-	Premises related expenditure	-	-	-	-	n/a
-	Supplies and Services	-	-	-	-	n/a
-	Third Party Payments Transfer Payments	-	-	-	-	n/a n/a
]	Transport related expenditure		_	_		n/a
_	Recharges from other services	-	-	398	398	n/a
-	TOTAL EXPENDITURE	-	3	536	539	n/a
-	Government Grants	-			-	n/a
-	Other Grants, reimbursements and contributions Customer and Client Receipts	-			-	n/a
_	Interest Receivable					n/a n/a
-	Recharges to other services	-		(280)	(280)	n/a
-	TOTAL INCOME	-	_	(280)	(280)	n/a
				` '	` '	
-	NET CONTROLLABLE COST	-	3	256	259	n/a
-	Capital Charges	-			-	n/a
-	Intangible Charges	-			-	n/a
-	REFCUS	-		4 270	4 270	n/a
	Corporate support services bought in TOTAL UNCONTROLLABLE COST	-	-	4,379 4,379	4,379 4,379	n/a n/a
	TOTAL UNCONTROLLABLE COST	-	-	4,379	4,379	11/a
-	NET COST OF SERVICE	-	3	4,635	4,638	n/a
_	Contributions to / (from) Earmarked Reserves				_	n/a
-	Contributions to / (from) Capital Reserves:	-			-	n/a
-	Financing of Capital Expenditure	-			-	n/a
-	Provision for Repayment of External Loans	-	-		-	n/a
-	Contribution to / (from) General Balances TOTAL APPROPRIATIONS	-	_		-	n/a n/a
	TOTAL AFFRONMATIONS	_	_	_	-	II/a
-	TOTAL NET EXPENDITURE	-	3	4,635	4,638	n/a
* OTHER VA	RIATIONS IN LEVEL OF EXPENDITURE					£000's
	lget - agreed pressures / service demands					2000
Strategic buc	lget - agreed additional income / savings					-
	porate Restructure					(280)
						(280)
Other resour	<u>ce changes</u>					
Transfer of S	ERCOP charges to Public Realm Directorate (centr	alisation of SE	RCOP) from	departments.		4,379
Revised Dire	ctorate Recharges (centralised to Management Coo	de)	,	·		398
1	ublic Realm budget moved from Highways C1130Q	(PL2.4)				143
Cumulative r	ninor variations.					(5)
						4,915
TOTAL OT:	ED VADIATIONS IN PESCUROE					4.005
TOTAL OTH	ER VARIATIONS IN RESOURCE					4,635

PLACE GROWTH EMPLOYMENT AND REGNERATION

SERVICE DESCRIPTION

The Growth, Employment and Regnereation division creates the conditions for sustainable economic growth in the borough, developing an environment that encourages business to invest in our district centres and to employ local people.

The services in the division encompass the following functions:

Employment and Investment - positioning the borough for growth by creating policy and practice that generates investment and collaboration, creating new jobs in the borough through inward investment and by supporting and working with our existing businesses base:

Employment and Skills - linking our unemployed residents into jobs created by regeneration and growth through Croydon Works and other pathways to work initiatives;

Adult Learning - helping our residents move into better paid jobs and out of poverty through bespoke training and support packages, ensuring that our residents have the right skills for employment and life through CALAT (Croydon Adult Learning and Training), ensuring that our schools and colleges are equipping their students with the skills and attitudes that employers want;

Regeneration and Partnerships - local programming of activities in order to generate interest and kick-start socio-economic development and regeneration programmes in district centres and high streets;

Capital Delivery for Homes & School - delivering schools, leisure and regeneration capital programmes; supporting our colleagues in the Children, Families & Education department to deliver the necessary additional school places through our schools delivery programme.

MOVEMENT IN NET EXPENDITURE

		ORIGINAL	Variations	in Level of	ORIGINAL	
COST		BUDGET	Expenditure on (A)		BUDGET	%
CENTRE	SERVICE	2019/20	Inflation	Other	2020/21	CHANGE
		(A)	(B)	(C)	(D)	(E)
		£000's	£000's	£000's	£000's	%
C1105Q	Employment & Investment	1,000	16	332	1,348	35
C1234Q	Adult Learning	273	68	(586)	(245)	(190)
C1130Q	Employment & Skills Delivery	200	12	30	242	21
C1114Q	Homes & School Improvement	119	13	(93)	39	(67)
C1115Q	Regeneration & Partnership	1,030	16	(202)	844	(18)
C1127Q	District Centres and Regeneration Directorate	177	-	485	662	274
	TOTAL NET SPEND	2,799	125	(34)	2,890	3

STAFF ESTABLISHMENT NUMBERS

	ORIGINAL	ORIGINAL	CHANGE
			_
SERVICE	BUDGET	BUDGET	IN
	2019/20	2020/21	FTE
	FTE STAFF	FTE STAFF	FTE STAFF
Employment & Investment	13.5	12.4	(1.1)
Adult Learning	66.8	66.8	-
Employment & Skills Delivery	14.4	14.4	-
Homes & School Improvement	10.0	10.0	-
Regeneration & Partnership	12.0	13.6	1.6
District Centres and Regeneration Directorate	1.0	1.0	-
-			
TOTAL FTE STAFF	117.7	118.2	0.5

PLACE GROWTH EMPLOYMENT AND REGNERATION

COST CENTRE: C1160P

FORECAST		ORIGINAL BUDGET	Variations Expenditu	re on (A)	ORIGINAL BUDGET	%
2019/20	DESCRIPTION	2019/20 (A)	Inflation (B)	* Other (C)	2020/21 (D)	CHANGE (E)
£000's		£000's	£000's	£000's	£000's	(L) %
6,071	Employees	6,393	129	(111)	6,411	0
	Premises related expenditure Supplies and Services	34 2,505	-	(26)	34 2,479	- (4)
	Third Party Payments	2,505	-	(20)	2,479	(1)
-	Transfer Payments	-	-	-	-	n/a
	Transport related expenditure	4	-	(1)	3	(25)
	Recharges from other services	974	100	48	1,022	5
	TOTAL EXPENDITURE	9,924	129	(90)	9,963	0
	Government Grants Other Grants, reimbursements and contributions	(6,107) (29)	-	-	(6,107) (29)	-
	Customer and Client Receipts	(999)	(4)	-	(1,003)	0
	Interest Receivable	-	-	-	<u>-</u>]	n/a
	Recharges to other services	(1,788)	-	(101)	(1,889)	6
(8,792)	TOTAL INCOME	(8,923)	(4)	(101)	(9,028)	1
840	NET CONTROLLABLE COST	1,001	125	(191)	935	(7)
125	Capital Charges	485	_	8	493	2
	Intangible Charges		-	-		n/a
330	REFCUS	330	-	-	330	-
	Corporate support services bought in	983	-	149	1,132	15
1,798	TOTAL UNCONTROLLABLE COST	1,798	-	157	1,955	9
2,638	NET COST OF SERVICE	2,799	125	(34)	2,890	3
_	Contributions to / (from) Earmarked Reserves	-	_	_	-	n/a
-	Contributions to / (from) Capital Reserves:	-	-	-	-	n/a
-	Financing of Capital Expenditure	-	-	-	-	n/a
_	Provision for Repayment of External Loans Contribution to / (from) General Balances	-	-	-	-	n/a n/a
_	TOTAL APPROPRIATIONS	-		_	_	n/a
2,638	TOTAL NET EXPENDITURE	2,799	125	(34)	2,890	3
* OTHER VA	RIATIONS IN LEVEL OF EXPENDITURE				[£000's
Strategic bud	get - agreed pressures / service demands					150
Strategic bud	get - agreed additional income / savings					(285)
Other resource	<u>ce changes</u>					101
TOTAL OTH	ER VARIATIONS IN RESOURCE					(34)

PLACE GROWTH EMPLOYMENT AND REGNERATION EMPLOYMENT & INVESTMENT

COST CENTRE: C1105Q

		ORIGINAL	Variations	in Level of	ORIGINAL	
FORECAST		BUDGET		are on (A)	BUDGET	%
2019/20	DESCRIPTION	2019/20	Inflation	* Other	2020/21	CHANGE
£000's		(A) £000's	(B) £000's	(C) £000's	(D) £000's	(E)
	Employees	826	16	(204)	638	(23)
-	Premises related expenditure	-	-	(== .)	-	n/a
	Supplies and Services	119	-	(12)	107	(10)
	Third Party Payments Transfer Payments	4	-	-	4	- n/a
	Transport related expenditure	1	-	-	1	11/a -
	Recharges from other services	(4)		-	(4)	-
877	TOTAL EXPENDITURE	946	16	(216)	746	(21)
-	Government Grants	-	-	-	-	n/a
	Other Grants, reimbursements and contributions	-	-	-	-	n/a
	Customer and Client Receipts Interest Receivable	-	-	-	-	n/a
	Recharges to other services	(61)	-	-	(61)	n/a -
	TOTAL INCOME	(61)	_	_	(61)	_
(0.)	· · · · · · · · · · · · · · · · · · ·	(0.)			(0.7)	
816	NET CONTROLLABLE COST	885	16	(216)	685	(23)
_	Capital Charges	_			_	n/a
	Intangible Charges	-	-	-	-	n/a
	REFCUS	-	-	-	-	n/a
	Corporate support services bought in	115		548	663	477
115	TOTAL UNCONTROLLABLE COST	115	-	548	663	477
931	NET COST OF SERVICE	1,000	16	332	1,348	35
	Contributions to / (from) Earmarked Reserves	I I	_		·	2/2
_	Contributions to / (from) Capital Reserves:	-	-	-	-	n/a n/a
	Financing of Capital Expenditure				-	n/a
	Provision for Repayment of External Loans				-	n/a
	Contribution to / (from) General Balances TOTAL APPROPRIATIONS				-	n/a n/a
_	TOTAL AFFROMINIONS	_			-	11/4
931	TOTAL NET EXPENDITURE	1,000	16	332	1,348	35
* OTHER VA	DIATIONS IN LEVEL OF EVDENDITUDE					£000's
	get - agreed pressures / service demands					£000'S
otratogio baa	got agreed pressures / service asmande					
					-	-
Strategic bud	get - agreed additional income / savings					
	- deletion of Economic Growth Director's post					(138)
Saving on su Service delive						(25) (49)
Service delivi	ery savings					(49)
					-	(212)
Other resource	ce changes					(212)
Cumulative m	ninor variations.					(4)
Revised SER	COP charge					548
					-	544
						J-1-1
TOTAL OTH	ER VARIATIONS IN RESOURCE					332

PLACE GROWTH EMPLOYMENT AND REGNERATION ADULT LEARNING

COST CENTRE: C1234Q

FORFOAGT		ORIGINAL		in Level of	ORIGINAL	0/
FORECAST	DESCRIPTION	BUDGET	•	ure on (A) * Other	BUDGET	% CHANGE
2019/20	DESCRIPTION	2019/20 (A)	Inflation (B)	(C)	2020/21 (D)	
£000's		£000's	£000's	£000's	£000's	(E) %
	Employees	3,356	72	(72)	3,356	70
	Premises related expenditure	34	-	(12)	34	_
	Supplies and Services	436	_	_	436	_
_	Third Party Payments		_	_	400	n/a
_	Transfer Payments	_ [_	_	_	n/a
	Transport related expenditure	2	_	_	2	-
	Recharges from other services	949	_	38	987	4
	-	1 1				
4,904	TOTAL EXPENDITURE	4,777	72	(34)	4,815	1
	Government Grants	(4,053)	-	-	(4,053)	-
(19)	Other Grants, reimbursements and contributions	(29)	-	-	(29)	-
	Customer and Client Receipts	(999)	(4)		(1,003)	0
-	Interest Receivable	-	=.	-	-	n/a
(620)	Recharges to other services	(468)	-	-	(468)	-
(5.647)	TOTAL INCOME	(5,549)	(4)	_	(5,553)	0
(0,047)	TOTAL INCOME	(0,040)	(4)		(0,000)	
	NET CONTROLLABLE COST	(772)	68	(34)	(738)	(4)
405	Comital Charges	405			400	
485	Capital Charges	485	-	8	493	2
-	Intangible Charges	-	-	-	-	n/a
	REFCUS		-	-	-	n/a
560	Corporate support services bought in	560		(560)	-	(100)
1,045	TOTAL UNCONTROLLABLE COST	1,045	-	(552)	493	(53)
302	NET COST OF SERVICE	273	68	(596)	(245)	(190)
302	NET COST OF SERVICE	213	00	(586)	(245)	(190)
	Contributions to / (from) Earmarked Reserves	1	_			n/a
_	Contributions to / (from) Capital Reserves:	-	-	_	-	n/a
-	Financing of Capital Expenditure			-	-	
_	Provision for Repayment of External Loans			_	-	n/a
_	Contribution to / (from) General Balances			_	_	n/a n/a
-	TOTAL APPROPRIATIONS			-	-	n/a
_	TOTAL AFFROFRIATIONS	-			-	II/a
302	TOTAL NET EXPENDITURE	273	68	(586)	(245)	(190)
* OTUED \/A	DIATIONS IN LEVEL OF EXPENDITURE					00001
	RIATIONS IN LEVEL OF EXPENDITURE lget - agreed pressures / service demands					£000's
Strategic bud	iget - agreed pressures / service demands					
					ŀ	_
Ctuata aia bud	lant named additional income / covings				ŀ	
Strategic bud	lget - agreed additional income / savings					
					ļ	
011					ļ	-
Other resource						(=0)
	ents and scale point variations					(72)
	i-directorate recharges					38
Revised capi		alaymaant ! !	t t O	14070 (DL 0.0)	、	(FCO)
Centralisation	n of SERCOP charges to Directorate in Growth Emp	pioyment and li	nvestment C1	1127Q (PL3.8))	(560)
						/500
						(586)
TOTAL OTH	ER VARIATIONS IN RESOURCE					(586)

PLACE GROWTH EMPLOYMENT AND REGNERATION EMPLOYMENT & SKILLS DELIVERY

COST CENTRE: C1130Q

F0PF0::2=		ORIGINAL		in Level of	ORIGINAL	0/
FORECAST 2019/20	DESCRIPTION	BUDGET 2019/20	Expenditu Inflation	ure on (A) * Other	BUDGET 2020/21	% CHANGE
2019/20	DESCRIPTION	(A)	(B)	(C)	(D)	(E)
£000's		£000's	£000's	£000's	£000's	%
	Employees	598	12	136	746	25
	Premises related expenditure Supplies and Services	1,904	-	- 2	- 1,906	n/a 0
	Third Party Payments	1,904	-		1,906	-
	Transfer Payments	-	-	-	-	n/a
	Transport related expenditure	-	-	-	-	n/a
	Recharges from other services		-	-	-	n/a
	TOTAL EXPENDITURE	2,506	12	138	2,656	6
(2,054)	Government Grants Other Grants, reimbursements and contributions	(2,054)	-	-	(2,054)	- n/a
-	Customer and Client Receipts	-	-	_	_	n/a
	Interest Receivable	-	-	-	-	n/a
	Recharges to other services	(360)	-	-	(360)	-
(2,414)	TOTAL INCOME	(2,414)	-	-	(2,414)	-
75	NET CONTROLLABLE COST	92	12	138	242	163
-	Capital Charges Intangible Charges	-	-	-	-	n/a
	REFCUS	-	-	-	_	n/a n/a
108	Corporate support services bought in	108	-	(108)	-	(100)
108	TOTAL UNCONTROLLABLE COST	108	-	(108)	-	(100)
		1				
183	NET COST OF SERVICE	200	12	30	242	21
-	Contributions to / (from) Earmarked Reserves	-	-	-	-	n/a
-	Contributions to / (from) Capital Reserves:				-	n/a
-	Financing of Capital Expenditure				-	n/a
-	Provision for Repayment of External Loans Contribution to / (from) General Balances				-	n/a n/a
-	TOTAL APPROPRIATIONS	-	-	-	-	n/a
183	TOTAL NET EXPENDITURE	200	12	30	242	21
100	TOTAL NET EXILENSITORE	200	12	00	272	21
* OTHER VA	RIATIONS IN LEVEL OF EXPENDITURE get - agreed pressures / service demands					£000's
Strategic bud	get - agreed pressures / service demands					
Growth into 0	Croydon Works to deliver council wide employment	services				150
						150
Strategic bud	lget - agreed additional income / savings					100
						_
Other resource changes						
Centralisation of SERCOP charges to Directorate Directorate in Growth Employment and Investment C1127Q (PL3.8) Cumulative minor variations.						
Cumulative minor variations.						
						(120)
TOTAL OTH	ER VARIATIONS IN RESOURCE					30

PLACE GROWTH EMPLOYMENT AND REGNERATION CAPITAL DELIVERY FOR HOMES AND SCHOOLS

COST CENTRE: C1114Q

Premises related expenditure			L opion::: '				
2019/20 DESCRIPTION	EODECAST						0/_
E000's E		DESCRIPTION	I +				
\$2000's \$2000's \$2000's \$2000's \$300's 2010/20	DECORM FIOR			_			
Premises related expenditure -			£000's	£000's	£000's	£000's	%
8 Supplies and Services			671	13	(65)	619	(8)
- Third Party Payments - Transfer Payments - Transfer Payments			-	-	-	-	n/a
- Transfer Payments			-	-	-	-	
1 Transport related expenditure 9 9			[]	-	_		
9			_	_	_	_	
384 TOTAL EXPENDITURE			9	-	-	9	
Covernment Grants			680	13	(65)	628	(8)
- Other Grants, reimbursements and contributions	_	Government Grants	_	_	-	_	
- Customer and Client Receipts			_	_	_	_	
(345) Recharges to other services (641) - 52 (589) (8) (345) TOTAL INCOME (641) - 52 (589) (8) 39 NET CONTROLLABLE COST 39 13 (13) 39 - - Capital Charges			-	-	-	-	n/a
(345) TOTAL INCOME			-	-	-	-	n/a
39 NET CONTROLLABLE COST 39 13 (13) 39	(345)	Recharges to other services	(641)	-	52	(589)	(8)
- Capital Charges	(345)	TOTAL INCOME	(641)	-	52	(589)	(8)
- Capital Charges			· · · · · · · · · · · · · · · · · · ·	-			
Intangible Charges	39	NET CONTROLLABLE COST	39	13	(13)	39	-
Intangible Charges	_	Capital Charges	<u> </u>	- 1	-	_	n/a
REFCUS			-	-	-	_	n/a
80 TOTAL UNCONTROLLABLE COST 80 - (80) - (100) 119 NET COST OF SERVICE 119 13 (93) 39 (67) - Contributions to / (from) Earmarked Reserves - 12			-	-	-	-	n/a
119 NET COST OF SERVICE 119 13 (93) 39 (67) - Contributions to / (from) Earmarked Reserves - Contributions to / (from) Capital Reserves: - India of Capital Expenditure - Financing of Capital Expenditure - Provision for Repayment of External Loans - Contribution to / (from) General Balances - ITOTAL APPROPRIATIONS - TOTAL APPROPRIATIONS - TO	80	Corporate support services bought in	80	-	(80)	-	(100)
- Contributions to / (from) Earmarked Reserves - - n/a - Contributions to / (from) Capital Reserves: - - n/a - Financing of Capital Expenditure - n/a - Provision for Repayment of External Loans - n/a - Contribution to / (from) General Balances - - n/a - TOTAL APPROPRIATIONS - - - - n/a - TOTAL APPROPRIATIONS - - - - n/a - TOTAL NET EXPENDITURE 119 13 (93) 39 (67) - OTHER VARIATIONS IN LEVEL OF EXPENDITURE	80	TOTAL UNCONTROLLABLE COST	80	-	(80)	-	(100)
- Contributions to / (from) Earmarked Reserves - - n/a - Contributions to / (from) Capital Reserves: - - n/a - Financing of Capital Expenditure - n/a - Provision for Repayment of External Loans - n/a - Contribution to / (from) General Balances - - n/a - TOTAL APPROPRIATIONS - - - - n/a - TOTAL APPROPRIATIONS - - - - n/a - TOTAL NET EXPENDITURE 119 13 (93) 39 (67) - OTHER VARIATIONS IN LEVEL OF EXPENDITURE							
- Contributions to / (from) Capital Reserves: - Financing of Capital Expenditure - Provision for Repayment of External Loans - Contribution to / (from) General Balances - TOTAL APPROPRIATIONS - TOTAL APPROPRIATIONS - TOTAL NET EXPENDITURE - TOTAL APPROPRIATIONS - TOTAL NET EXPENDITURE - TOTAL NET EXPENDITURE - TOTAL APPROPRIATIONS - TOTAL NET EXPENDITURE - TOTAL APPROPRIATIONS - TOTA	119	NET COST OF SERVICE	119	13	(93)	39	(67)
- Contributions to / (from) Capital Reserves: - Financing of Capital Expenditure - Provision for Repayment of External Loans - Contribution to / (from) General Balances - TOTAL APPROPRIATIONS - TOTAL APPROPRIATIONS - TOTAL NET EXPENDITURE - TOTAL APPROPRIATIONS - TOTAL NET EXPENDITURE - TOTAL NET EXPENDITURE - TOTAL APPROPRIATIONS - TOTAL NET EXPENDITURE - TOTAL APPROPRIATIONS - TOTA						1	
- Financing of Capital Expenditure - Provision for Repayment of External Loans - Contribution to / (from) General Balances			-			-	
- Provision for Repayment of External Loans - Contribution to / (from) General Balances - In/a - Contribution to / (from) General Balances - In/a - In/a - ITOTAL APPROPRIATIONS - In/a - ITOTAL APPROPRIATIONS - In/a - ITOTAL NET EXPENDITURE - ITOTAL NET EXPENDITURE - ITOTAL NET EXPENDITURE - ITOTAL NET EXPENDITURE - ITOTAL SIN LEVEL OF EXPENDITU			-			-	
- Contribution to / (from) General Balances - n/a - TOTAL APPROPRIATIONS n/a 119 TOTAL NET EXPENDITURE 119 13 (93) 39 (67) * OTHER VARIATIONS IN LEVEL OF EXPENDITURE Strategic budget - agreed pressures / service demands Strategic budget - agreed additional income / savings Other resource changes Removal of SERCOP charges moved to Growth Employment and Regeneration Directorate C1127Q (PL3.8) (80) Decrease in employee charges to capital program (93)			_ [
TOTAL APPROPRIATIONS			_			_	
* OTHER VARIATIONS IN LEVEL OF EXPENDITURE Strategic budget - agreed pressures / service demands Strategic budget - agreed additional income / savings Other resource changes Removal of SERCOP charges moved to Growth Employment and Regeneration Directorate C1127Q (PL3.8) Decrease in employee charges to capital program (80) (93)		• • •	-	-	-	-	n/a
* OTHER VARIATIONS IN LEVEL OF EXPENDITURE Strategic budget - agreed pressures / service demands Strategic budget - agreed additional income / savings Other resource changes Removal of SERCOP charges moved to Growth Employment and Regeneration Directorate C1127Q (PL3.8) Decrease in employee charges to capital program (80) (93)							
Strategic budget - agreed pressures / service demands Strategic budget - agreed additional income / savings Other resource changes Removal of SERCOP charges moved to Growth Employment and Regeneration Directorate C1127Q (PL3.8) Decrease in employee charges to capital program (80) (93)	119	TOTAL NET EXPENDITURE	119	13	(93)	39	(67)
Strategic budget - agreed pressures / service demands Strategic budget - agreed additional income / savings Other resource changes Removal of SERCOP charges moved to Growth Employment and Regeneration Directorate C1127Q (PL3.8) Decrease in employee charges to capital program (80) (93)	* OTUED \/A	DIATIONS IN LEVEL OF EVENDITURE					00001-
Strategic budget - agreed additional income / savings Other resource changes Removal of SERCOP charges moved to Growth Employment and Regeneration Directorate C1127Q (PL3.8) Decrease in employee charges to capital program (80) (93)							£000'S
Strategic budget - agreed additional income / savings Other resource changes Removal of SERCOP charges moved to Growth Employment and Regeneration Directorate C1127Q (PL3.8) Decrease in employee charges to capital program (80) (13)	Otrategie bud	get - agreed pressures / service demands					
Strategic budget - agreed additional income / savings Other resource changes Removal of SERCOP charges moved to Growth Employment and Regeneration Directorate C1127Q (PL3.8) Decrease in employee charges to capital program (80) (13)							
Strategic budget - agreed additional income / savings Other resource changes Removal of SERCOP charges moved to Growth Employment and Regeneration Directorate C1127Q (PL3.8) Decrease in employee charges to capital program (80) (13)							
Strategic budget - agreed additional income / savings Other resource changes Removal of SERCOP charges moved to Growth Employment and Regeneration Directorate C1127Q (PL3.8) Decrease in employee charges to capital program (80) (13)							
Other resource changes Removal of SERCOP charges moved to Growth Employment and Regeneration Directorate C1127Q (PL3.8) Decrease in employee charges to capital program (13)	Stratogia h	get parcod additional income / sovings					-
Other resource changes Removal of SERCOP charges moved to Growth Employment and Regeneration Directorate C1127Q (PL3.8) Decrease in employee charges to capital program (13)	Strategic bud	get - agreed additional income / savings					
Other resource changes Removal of SERCOP charges moved to Growth Employment and Regeneration Directorate C1127Q (PL3.8) Decrease in employee charges to capital program (13)							
Other resource changes Removal of SERCOP charges moved to Growth Employment and Regeneration Directorate C1127Q (PL3.8) Decrease in employee charges to capital program (13)							
Other resource changes Removal of SERCOP charges moved to Growth Employment and Regeneration Directorate C1127Q (PL3.8) Decrease in employee charges to capital program (13)							i
Other resource changes Removal of SERCOP charges moved to Growth Employment and Regeneration Directorate C1127Q (PL3.8) Decrease in employee charges to capital program (13)							
Other resource changes Removal of SERCOP charges moved to Growth Employment and Regeneration Directorate C1127Q (PL3.8) Decrease in employee charges to capital program (13)							
Other resource changes Removal of SERCOP charges moved to Growth Employment and Regeneration Directorate C1127Q (PL3.8) Decrease in employee charges to capital program (13)							
Removal of SERCOP charges moved to Growth Employment and Regeneration Directorate C1127Q (PL3.8) Decrease in employee charges to capital program (13)	Other resource changes						
Decrease in employee charges to capital program (13)							
							(93)
TOTAL OTHER VARIATIONS IN RESOURCE (93)							\
	TOTAL OTH	TOTAL OTHER VARIATIONS IN RESOURCE					

PLACE GROWTH EMPLOYMENT AND REGNERATION REGENERATION & PARTNERSHIP

COST CENTRE: C1115Q

		LODIOINIAL				
E0DE040T		ORIGINAL	Variations		ORIGINAL	0/
FORECAST		BUDGET		re on (A)	BUDGET	%
2019/20	DESCRIPTION	2019/20	Inflation	* Other	2020/21	CHANGE
		(A)	(B)	(C)	(D)	(E)
£000's		£000's	£000's	£000's	£000's	%
831	Employees	784	16	94	894	14
	Premises related expenditure	- 1	_	_	-	n/a
	Supplies and Services	43	_	(16)	27	(38
-	Third Party Payments	"		(10)		n/a
		I - I	-	-	-	
	Transfer Payments	- 1	-	-	-	n/a
1	Transport related expenditure	1	-	(1)	-	(100
20	Recharges from other services	20	-	(16)	4	(80
894	TOTAL EXPENDITURE	848	16	61	925	9
		040	10	01	323	
-	Government Grants	-	-	-	-	n/a
(67)	Other Grants, reimbursements and contributions	-	-	-	-	n/a
` <u>-</u> ′	Customer and Client Receipts	- 1	_	_	_	n/a
_	Interest Receivable	_	_	_	_	n/a
	Recharges to other services	(258)	_	(153)	(411)	59
		` '	-	` ,	` ′	
(325)	TOTAL INCOME	(258)	-	(153)	(411)	59
569	NET CONTROLLABLE COST	590	16	(92)	514	(13
	Comital Charges					
-	Capital Charges	-	-	-	-	n/a
-	Intangible Charges	-	-	-	-	n/a
330	REFCUS	330	-	_	330	-
110	Corporate support services bought in	110	_	(110)	-	(100
	TOTAL UNCONTROLLABLE COST	440	-	(110)	330	(25
	TO THE SHOOM NOTE ASEL SOOT	1		(110)		(20
1,009	NET COST OF SERVICE	1,030	16	(202)	844	(18
-	Contributions to / (from) Earmarked Reserves	-			-	n/a
-	Contributions to / (from) Capital Reserves:	-			_	n/a
_	Financing of Capital Expenditure	_			_	n/a
_	Provision for Repayment of External Loans				_	n/a
_	Contribution to / (from) General Balances	_ [_ [
-		-			_	n/a
-	TOTAL APPROPRIATIONS	-	-	-	-	n/a
1,009	TOTAL NET EXPENDITURE	1,030	16	(202)	844	(18
	RIATIONS IN LEVEL OF EXPENDITURE Iget - agreed pressures / service demands					£000's
<u>en aregio bud</u>	nger agreed presented / service definance					
Strategic bud	lget - agreed additional income / savings					
	services savings					(6
	owth Service					(6 7
						V 2
Other resource changes						
Removal of SERCOP charges moved to Growth Employment and Regeneration Directorate C1127Q (PL3.8)						
ncrease in c	harges to capital program					(99
Staff Increments and scale point variations						
						(129
					ı	

PLACE GROWTH EMPLOYMENT AND REGNERATION DISTRICT CENTRES & REGENERATION DIRECTORATE

COST CENTRE: C1127Q

EXPENDITURE SUPPRISON SU			L ODION::: '				
2019/20 DESCRIPTION	EODECAST		ORIGINAL			ORIGINAL	0/
COOVS		DESCRIPTION	1 .				
83 Employees	2019/20	DESCRIPTION					-
Premises related expenditure	£000's						, ,
Supplies and Services			158	-	-	158	1
Third Party Payments			1	-	-	-	n/a
Transfer Payments				-	-	-	-
- Transport related expenditure	_	Transfer Payments		-	_		- n/a
O Recharges from other services - - 26 26 nh.			_	-	_		n/a
84 TOTAL EXPENDITURE			-	-	26	26	n/a
Government Grants			167	_	26	193	16
Customer and Client Receipts		Government Grants	_			_	n/a
- Customer and Client Receipts			_	_	_	_	n/a
Recharges to other services	_		-	-	-	-	n/a
TOTAL INCOME			-	-	-	-	n/a
167 - 26 193 168 169 - 26 193 169 - 26 193 169 - 26 193 169 - 26 193 169 - 26 193 169	_	Recharges to other services	-	-	-	-	n/a
- Capital Charges	-	TOTAL INCOME	-	-	-	-	n/a
- Capital Charges							
Intangible Charges	84	NET CONTROLLABLE COST	167	-	26	193	16
Intangible Charges	-	Capital Charges	-	_	-		n/a
REFCUS		Intangible Charges	-	-	_	-	n/a
10 TOTAL UNCONTROLLABLE COST 10 - 459 469 4,590 94 NET COST OF SERVICE 177 - 485 662 274 - Contributions to / (from) Earmarked Reserves - Contributions to / (from) Capital Reserves: - Financing of Capital Expenditure - Provision for Repayment of External Loans - Contribution to / (from) General Balances - Inthe Contribution to / (from) General Balances - Inthe Contribution to / (from) General Balances - Inthe Contribution to / (from) General Balances - Inthe Contribution to / (from) General Balances - Inthe Contribution to / (from) General Balances - Inthe Contribution to / (from) General Balances - Inthe Contribution to / (from) General Balances - Inthe Contribution to / (from) General Balances - Inthe Contribution of / (from) Genera	-	REFCUS	-	-	-	-	n/a
94 NET COST OF SERVICE 177 - 485 662 274 - Contributions to / (from) Earmarked Reserves - 7.	10	Corporate support services bought in	10	-	459	469	4,590
- Contributions to / (from) Earmarked Reserves	10	TOTAL UNCONTROLLABLE COST	10	-	459	469	4,590
- Contributions to / (from) Earmarked Reserves							
- Contributions to / (from) Capital Reserves: - Financing of Capital Expenditure - Provision for Repayment of External Loans - Contribution to / (from) General Balances - TOTAL APPROPRIATIONS - TOTAL APPROPRIATIONS - TOTAL NET EXPENDITURE 94 TOTAL NET EXPENDITURE 177 - 485 662 274 *OTHER VARIATIONS IN LEVEL OF EXPENDITURE Strategic budget - agreed pressures / service demands Strategic budget - agreed additional income / savings Other resource changes Revised Intra-departmental charges Centralisation of Growth Employment and Investment Directorate SERCOP charges from other departments 459 445	94	NET COST OF SERVICE	177	-	485	662	274
- Contributions to / (from) Capital Reserves: - Financing of Capital Expenditure - Provision for Repayment of External Loans - Contribution to / (from) General Balances - TOTAL APPROPRIATIONS - TOTAL APPROPRIATIONS - TOTAL NET EXPENDITURE 94 TOTAL NET EXPENDITURE 177 - 485 662 274 *OTHER VARIATIONS IN LEVEL OF EXPENDITURE Strategic budget - agreed pressures / service demands Strategic budget - agreed additional income / savings Other resource changes Revised Intra-departmental charges Centralisation of Growth Employment and Investment Directorate SERCOP charges from other departments 459 445		O-atributions to 1 (frame) Frameworks I December					,
- Financing of Capital Expenditure - Provision for Repayment of External Loans - Ontribution to / (from) General Balances - I TOTAL APPROPRIATIONS - I TOTAL APPROPRIATIONS - I TOTAL APPROPRIATIONS - I TOTAL NET EXPENDITURE I 177 - I 485 G62 274 **OTHER VARIATIONS IN LEVEL OF EXPENDITURE Strategic budget - agreed pressures / service demands Strategic budget - agreed additional income / savings Other resource changes Revised Intra-departmental charges Centralisation of Growth Employment and Investment Directorate SERCOP charges from other departments 485	-		-			-	n/a
- Provision for Repayment of External Loans - Contribution to / (from) General Balances - Individual Provision for Repayment of External Loans - Individual Provision for Individual Provision for Individual Provision for Individual Provision for Individual Provision for Individual Provision Indiv			_				n/a
- Contribution to / (from) General Balances -	_		_			_	n/a
94 TOTAL NET EXPENDITURE **OTHER VARIATIONS IN LEVEL OF EXPENDITURE Strategic budget - agreed pressures / service demands. Strategic budget - agreed additional income / savings	_		-			-	n/a
* OTHER VARIATIONS IN LEVEL OF EXPENDITURE Strategic budget - agreed pressures / service demands	-	TOTAL APPROPRIATIONS	-	-	-	-	n/a
* OTHER VARIATIONS IN LEVEL OF EXPENDITURE Strategic budget - agreed pressures / service demands							
Strategic budget - agreed pressures / service demands Strategic budget - agreed additional income / savings Other resource changes Revised Intra-departmental charges Centralisation of Growth Employment and Investment Directorate SERCOP charges from other departments 459	94	TOTAL NET EXPENDITURE	177	-	485	662	274
Strategic budget - agreed pressures / service demands Strategic budget - agreed additional income / savings Other resource changes Revised Intra-departmental charges Centralisation of Growth Employment and Investment Directorate SERCOP charges from other departments 459	* OTHER VA	RIATIONS IN LEVEL OF EXPENDITURE					£000's
Strategic budget - agreed additional income / savings Other resource changes Revised Intra-departmental charges Centralisation of Growth Employment and Investment Directorate SERCOP charges from other departments 459							20000
Strategic budget - agreed additional income / savings Other resource changes Revised Intra-departmental charges Centralisation of Growth Employment and Investment Directorate SERCOP charges from other departments 459		· · · · · · · · · · · · · · · · · · ·					
Strategic budget - agreed additional income / savings Other resource changes Revised Intra-departmental charges Centralisation of Growth Employment and Investment Directorate SERCOP charges from other departments 459							
Strategic budget - agreed additional income / savings Other resource changes Revised Intra-departmental charges Centralisation of Growth Employment and Investment Directorate SERCOP charges from other departments 459							
Strategic budget - agreed additional income / savings Other resource changes Revised Intra-departmental charges Centralisation of Growth Employment and Investment Directorate SERCOP charges from other departments 459							_
Cother resource changes Revised Intra-departmental charges Centralisation of Growth Employment and Investment Directorate SERCOP charges from other departments 459	Strategic bud	get - agreed additional income / savings					-
Other resource changes Revised Intra-departmental charges Centralisation of Growth Employment and Investment Directorate SERCOP charges from other departments 459	113,0 230						
Other resource changes Revised Intra-departmental charges Centralisation of Growth Employment and Investment Directorate SERCOP charges from other departments 459							
Other resource changes Revised Intra-departmental charges Centralisation of Growth Employment and Investment Directorate SERCOP charges from other departments 459							
Other resource changes Revised Intra-departmental charges Centralisation of Growth Employment and Investment Directorate SERCOP charges from other departments 459							
Other resource changes Revised Intra-departmental charges Centralisation of Growth Employment and Investment Directorate SERCOP charges from other departments 459							
Other resource changes Revised Intra-departmental charges Centralisation of Growth Employment and Investment Directorate SERCOP charges from other departments 459							
Revised Intra-departmental charges Centralisation of Growth Employment and Investment Directorate SERCOP charges from other departments 459							
Centralisation of Growth Employment and Investment Directorate SERCOP charges from other departments 459 485							
485	Revised Intra-departmental charges						
	Centralisation of Growth Employment and Investment Directorate SERCOP charges from other departments						
TOTAL OTHER VARIATIONS IN RESOURCE 485							485
IOTAL OTHER VARIATIONS IN RESOURCE 485							
	TOTAL OTHER VARIATIONS IN RESOURCE						485

PLACE CULTURE

SERVICE DESCRIPTION

The Culture Division covers:

- libraries, museum and archives
- culture and the arts
- leisure centres, sports and physical activities
- parks, green spaces and allotments

Croydon's cultural offer is an important part of the borough's regeneration, we have placed culture at the heart of regeneration with the refurbishment of the Fairfield Halls, Croydon's largest cultural venue - we will continue to work with BH Live, promoters, artists and producers to ensure that Fairfield Halls delivers an exciting, varied and inclusive cultural programme.

We have an established and growing cultural calendar of events with Pride and Mela just two of the major events that take place in Croydon; our cultural calendar will continue to build over the coming years peaking in 2023 when we will be London's Borough of Culture. We are committed to building the capacity of our cultural sector partners to deliver a great offer for Croydon and to bring in national programming and producing partners to work with us in the run up to 2023.

We are firmly establishing libraries as key community venues connecting communities and providing information, cultural activities and other services and work with a wide range of partners to support Croydon's heritage.

We are in the process of re-accreditation and refresh for our Museum and Archives services set against the developing and changing role of the Croydon Clocktower as a more integrated cultural, learning and community hub. 9 exciting community led exhibitions across the themes of Place People and Identity will form part of the museum programme for 2020, the museum will also host four artists in residence and deliver late night openings.

We are committed to ensuring our parks and open spaces are sustainable and can be enjoyed by current and future generations, this includes investing in our allotments. We are working with partners to get our communities more active to improve their health and wellbeing - we are investing in sport and leisure facilities and working closely with our sporting partners on initiatives and facilities.

MOVEMENT IN NET EXPENDITURE

		ORIGINAL	Variations	in Level of	ORIGINAL	
COST		BUDGET	Expenditu	ure on (A)	BUDGET	%
CENTRE	SERVICE	2019/20	Inflation	Other	2020/21	CHANGE
		(A)	(B)	(C)	(D)	(E)
		£000's	£000's	£000's	£000's	%
C1128Q	Active Lifestyle	808	13	2,830	3,651	352
C1238Q	Libraries	4,591	42	(569)	4,064	(11)
C1239Q	Museums and Culture	1,473	5	46	1,524	3
C1667Q	Culture Growth	229	6	767	1,002	338
	TOTAL NET SPEND	7,101	66	3,074	10,241	681

STAFF ESTABLISHMENT NUMBERS

	ORIGINAL	ORIGINAL	CHANGE
SERVICE	BUDGET	BUDGET	IN
	2019/20	2020/21	FTE
	FTE STAFF	FTE STAFF	FTE STAFF
Active Lifestyle	4.0	4.0	-
Libraries	69.4	69.4	-
Museums and Culture	7.1	7.1	-
Culture Growth	4.0	4.0	-
TOTAL FTE STAFF	84.5	84.5	-

PLACE CULTURE

COST CENTRE: C1114P

		ORIGINAL	Variations	in Level of	ORIGINAL			
FORECAST		BUDGET	Expenditu		BUDGET	%		
2019/20	DESCRIPTION	2019/20	Inflation	* Other	2020/21	CHANGE		
		(A)	(B)	(C)	(D)	(E)		
£000's		£000's	£000's	£000's	£000's	%		
	Employees	3,104	66	128	3,298	6		
	Premises related expenditure	494	-	(90)	404	(18)		
	Supplies and Services Third Party Payments	2,084 693	-	(34) 1,002	2,050 1,695	(<mark>2)</mark> 145		
- 095	Transfer Payments	- 093	_	1,002	1,095	n/a		
2	Transport related expenditure	4	-	_	4	-		
69	Recharges from other services	29	-	52	81	179		
6,700	TOTAL EXPENDITURE	6,408	66	1,058	7,532	18		
_	Government Grants	-	-	-	-	n/a		
(1,189)	Other Grants, reimbursements and contributions	(1,318)	-	-	(1,318)	-		
(221)	Customer and Client Receipts	(87)	(1)	-	(88)	1		
	Interest Receivable	- 1	-	-	-	n/a		
	Recharges to other services	(1,092)	-	-	(1,092)	-		
(2,487)	TOTAL INCOME	(2,497)	(1)	-	(2,498)	0		
	I							
4,213	NET CONTROLLABLE COST	3,911	65	1,058	5,034	29		
2,490	Capital Charges	2,490	- 1	1,968	4,458	79		
2,100	Intangible Charges	2,100	_	-	- 1,100	n/a		
_	REFCUS	_	-	-	-	n/a		
700	Corporate support services bought in	700	-	49	749	7		
3,190	TOTAL UNCONTROLLABLE COST	3,190	-	2,017	5,207	63		
		1						
7,403	NET COST OF SERVICE	7,101	65	3,075	10,241	44		
	Contributions to / (from) Earmarked Reserves		_			n/a		
	Contributions to / (from) Capital Reserves:	_ [-	-	_ []	n/a		
	Financing of Capital Expenditure	_	_	_	_	n/a		
	Provision for Repayment of External Loans	_	-	-	-	n/a		
	Contribution to / (from) General Balances	-	-	-	-	n/a		
-	TOTAL APPROPRIATIONS	-	-	-	-	n/a		
7,403	TOTAL NET EXPENDITURE	7,101	65	3,075	10,241	44		
* OTHER VA	RIATIONS IN LEVEL OF EXPENDITURE				[£000's		
OTHER VA	RIATIONS IN LEVEL OF EXPENDITURE					2000 5		
Strategic bud	get - agreed pressures / service demands					-		
Strategic bug	Strategic budget - agreed additional income / savings							
Stratogio buc	ge. ag. ood dadiional moomo / odvingo					(36)		
Other was a base of the same o								
Other resour	ce changes					3,111		
TOTAL OTH	ER VARIATIONS IN RESOURCE					3,075		
i—————————————————————————————————————								

PLACE CULTURE ACTIVE LIFESTYLE

COST CENTRE: C1128Q

		ORIGINAL	Variations	in Level of	ORIGINAL	1	
FORECAST		BUDGET		re on (A)	BUDGET	%	
2019/20	DESCRIPTION	2019/20	Inflation	* Other	2020/21	CHANGE	
£000's		(A) £000's	(B) £000's	(C) £000's	(D) £000's	(E)	
	Employees	439	13	181	633	% 44	
	Premises related expenditure	141		(90)	51	(64)	
	Supplies and Services	38		(8)	30	(21)	
	Third Party Payments	63		1,004	1,067	1,594	
	Transfer Payments Transport related expenditure	1			1	n/a	
4	Recharges from other services	1		(1)	'-	(100)	
	TOTAL EXPENDITURE	683	13	1,086	1,782	161	
-	Government Grants	-			-	n/a	
	Other Grants, reimbursements and contributions	(403)			(403)	-	
	Customer and Client Receipts	(30)			(30)	-,	
	Interest Receivable Recharges to other services	(165)			(165)	n/a -	
	TOTAL INCOME	(598)		_	(598)		
(340)	TOTAL INCOME	(390)	-	-	(390)		
496	NET CONTROLLABLE COST	85	13	1,086	1,184	1,293	
665	Capital Charges	665		1,802	2,467	271	
	Intangible Charges	-			-	n/a	
	REFCUS	-		(50)	-	n/a	
	Corporate support services bought in	58		(58)		(100)	
723	TOTAL UNCONTROLLABLE COST	723	=	1,744	2,467	241	
1,219	NET COST OF SERVICE	808	13	2,830	3,651	352	
	Contributions to //frame) Forms onlyed December						
	Contributions to / (from) Earmarked Reserves Contributions to / (from) Capital Reserves:	_			_	n/a n/a	
_	Financing of Capital Expenditure	-			-	n/a	
-	Provision for Repayment of External Loans	-			-	n/a	
-	Contribution to / (from) General Balances	-			-	n/a	
-	TOTAL APPROPRIATIONS	-	-	-	-	n/a	
1,219	TOTAL NET EXPENDITURE	808	13	2,830	3,651	352	
* OTHER VA	RIATIONS IN LEVEL OF EXPENDITURE				-	£000's	
	get - agreed pressures / service demands					20003	
					ľ	-	
	get - agreed additional income / savings						
Supplies and	services savings					(8)	
					ŀ	(8)	
Other resource changes							
Transfer of Leisure Contract from Waste C1104Q (PL 2.5)							
	Transfer of Leisure Contract support staff from Waste C1104Q (PL 2.5) Transfer to Waste C1104Q (PL 2.5) of Park Inspections budget						
Revised capital charges							
	SERCOP recharges centralised to Culture Growth C	1667Q (PL4.6))			1,802 (58)	
Cumulative m	ninor variations	, ,				12	
					-	2,838	
						•	
TOTAL OTH	ER VARIATIONS IN RESOURCE					2,830	

PLACE CULTURE LIBRARIES

COST CENTRE: C1238Q

FORECAST		1 05:0:::: '	.,			
		ORIGINAL BUDGET		in Level of ure on (A)	ORIGINAL BUDGET	%
2019/20 DESCRIPTION		2019/20	Inflation	* Other	2020/21	CHANGE
		(A)	(B)	(C)	(D)	(E)
£000's		£000's	£000's	£000's	£000's	%
2,108 Employees 279 Premises related ex	nondituro	2,117 353	42	(42)	2,117 353	-
838 Supplies and Service		841		(24)	817	(3)
40 Third Party Paymen		40		(24)	40	(0)
- Transfer Payments		-			-	n/a
1 Transport related ex		3			3	-
60 Recharges from oth		28			28	-
3,326 TOTAL EXPENDIT		3,382	42	(66)	3,358	(1)
- Government Grants		-			-	n/a
	ursements and contributions	(50)	(1)		(54)	n/a
(93) Customer and Clien - Interest Receivable	t Receipts	(50)	(1)		(51)	2 n/a
- Recharges to other	services				-	n/a
(93) TOTAL INCOME		(50)	(1)	_	(51)	2
(66) 161712 111661112		(00)	(1)		(0.7)	
3,233 NET CONTROLLAR	BLE COST	3,332	41	(66)	3,307	(1)
716 Capital Charges		716		41	757	6
- Intangible Charges		-			-	n/a
- REFCUS		-			-	n/a
543 Corporate support s		543		(543)	-	(100)
1,259 TOTAL UNCONTRO	DLLABLE COST	1,259	-	(502)	757	(40)
4,492 NET COST OF SER	RVICE	4,591	41	(568)	4,064	(11)
	om) Earmarked Reserves	-			-	n/a
	om) Capital Reserves: pital Expenditure	-			-	n/a n/a
	phare Experional Experions				-	n/a
	m) General Balances	-			-	n/a
- TOTAL APPROPRI	ATIONS	-	-	-	-	n/a
		1		(500)		(4.4)
4,492 TOTAL NET EXPEN	IDITURE	4,591	41	(568)	4,064	(11)
* OTHER VARIATIONS IN LEVE	L OF EXPENDITURE					£000's
Strategic budget - agreed pressur	es / service demands					
						-
Strategic budget - agreed addition	nal income / savings					
Supplies and services savings						(24)
					I	
						در
Other recourse changes						(24)
Other resource changes Staff increments and scale point v	variations.					,
Staff increments and scale point vine Revised capital recharges						,
Staff increments and scale point v		C1667Q (PL4.6)			(<mark>42</mark>) 41
Staff increments and scale point vine Revised capital recharges		C1667Q (PL4.6)			(<mark>42</mark>) 41
Staff increments and scale point vine Revised capital recharges		C1667Q (PL4.6)			(<mark>42</mark>) 41
Staff increments and scale point vine Revised capital recharges		C1667Q (PL4.6)			(<mark>42</mark>) 41
Staff increments and scale point vine Revised capital recharges		C1667Q (PL4.6)			(42) 41 (543)
Staff increments and scale point vine Revised capital recharges		C1667Q (PL4.6)			(24) (42) 41 (543)

PLACE CULTURE MUSEUMS AND CULTURE

COST CENTRE: C1239Q

		ORIGINAL	Variations	in Level of	ORIGINAL	
FORECAST		BUDGET		are on (A)	BUDGET	%
2019/20	DESCRIPTION	2019/20	Inflation	* Other	2020/21	CHANGE
00001-		(A)	(B)	(C) £000's	(D) £000's	(E)
£000's	Employees	£000's	£000's	£000 S (5)	263	% _
-	Premises related expenditure	-	· ·	(0)		n/a
29	Supplies and Services	41		(2)	39	(5)
-	Third Party Payments	-			-	n/a
-	Transfer Payments Transport related expenditure	-				n/a n/a
	Recharges from other services	_			_	n/a
	TOTAL EXPENDITURE	304	5	(7)	302	(1)
_	Government Grants	-		, ,	-	n/a
-	Other Grants, reimbursements and contributions	(5)			(5)	-
	Customer and Client Receipts	(7)			(7)	-
	Interest Receivable Recharges to other services	-			-	n/a
	TOTAL INCOME	(12)			(12)	n/a -
(11)	TOTAL INCOME	(12)	-	-	(12)	-
286	NET CONTROLLABLE COST	292	5	(7)	290	(1)
1 100	Capital Charges	1,109		125	1,234	11
1,109	Intangible Charges	1,105		125	1,234	n/a
-	REFČUS	-			-	n/a
	Corporate support services bought in	72		(72)	-	(100)
1,181	TOTAL UNCONTROLLABLE COST	1,181	-	53	1,234	4
1,467	NET COST OF SERVICE	1,473	5	46	1,524	3
	Contributions to / (from) Earmarked Reserves	1 1				7/2
-	Contributions to / (from) Earmarked Reserves Contributions to / (from) Capital Reserves:] [-	n/a n/a
_	Financing of Capital Expenditure	-			-	n/a
-	Provision for Repayment of External Loans	-			-	n/a
-	Contribution to / (from) General Balances	-			-	n/a
-	TOTAL APPROPRIATIONS	-	-	-	-	n/a
1,467	TOTAL NET EXPENDITURE	1,473	5	46	1,524	3
* OTUED VA	DIATIONS IN LEVEL OF EXPENDITURE					C000!=
	RIATIONS IN LEVEL OF EXPENDITURE Iget - agreed pressures / service demands					£000's
ottatogio sao	go. ug.oou p.oouu.oo, oooo uouu					
						_
Strategic bud	lget - agreed additional income / savings					
Supplies and	services savings					(2)
						(0)
Other resour	ce changes				}	(2)
	ents and scale point variations.					(5)
Revised capi	tal recharges		_			125
Removal of S	SERCOP recharges centralised to Culture Growth C	1667Q (PL4.6))			(72)
I						
						48
TOTAL OT	ER VARIATIONS IN RESOURCE					46
TOTAL OTH	LIV VARIATIONS IN RESOURCE					40

PLACE CULTURE CULTURE GROWTH

COST CENTRE: C1667Q

		ORIGINAL	Variations	in Level of	ORIGINAL	1
FORECAST		BUDGET		are on (A)	BUDGET	%
2019/20	DESCRIPTION	2019/20	Inflation	* Other	2020/21	CHANGE
00001-		(A)	(B)	(C)	(D)	(E)
£000's	Employees	£000's 285	£000's	£000's	£000's 285	% -
-	Premises related expenditure	-	-	-	-	n/a
	Supplies and Services	1,164	-	-	1,164	-
	Third Party Payments Transfer Payments	590	-	(2)	588	(0)
	Transport related expenditure	-	-	_		n/a n/a
1	Recharges from other services	-	-	53	53	n/a
2,035	TOTAL EXPENDITURE	2,039	6	45	2,090	3
-	Government Grants	-	-	-	-	n/a
(910)	Other Grants, reimbursements and contributions	(910)	-	-	(910)	-,
-	Customer and Client Receipts Interest Receivable	-	-	-	-	n/a n/a
(927)	Recharges to other services	(927)	-	-	(927)	11/a -
	TOTAL INCOME	(1,837)	_	-	(1,837)	-
, , ,		, , ,			, , ,	
198	NET CONTROLLABLE COST	202	6	45	253	25
_	Capital Charges	_		_		n/a
_	Intangible Charges	-	-	-	-	n/a
_	REFCUS	-	-			n/a
	Corporate support services bought in	27	-	722	749	2,674
27	TOTAL UNCONTROLLABLE COST	27	-	722	749	2,674
225	NET COST OF SERVICE	229	6	767	1,002	338
	Contributions to / (from) Earmarked Reserves					n/o
_	Contributions to / (from) Capital Reserves:	-	-	_		n/a n/a
_	Financing of Capital Expenditure				-	n/a
-	Provision for Repayment of External Loans				-	n/a
-	Contribution to / (from) General Balances TOTAL APPROPRIATIONS	_		_	-	n/a n/a
	TOTAL ALTROPRIATIONS					11/4
225	TOTAL NET EXPENDITURE	229	6	767	1,002	338
* OTHER VA	RIATIONS IN LEVEL OF EXPENDITURE				-	£000's
	lget - agreed pressures / service demands					20003
						-
	lget - agreed additional income / savings services savings					(2)
Supplies and	services savings					(2)
						(2)
Other resource	<u>ce changes</u> ents and scale point variations.					(6)
	charges centralised to Culture growth from other de	partments.				722
	ninor variations	-				53
						769
TOTAL OTIL	ED VADIATIONS IN DESCUEDE					7.7
TOTAL OTH	ER VARIATIONS IN RESOURCE					767

PLACE CROYDON GROWTH ZONE

SERVICE DESCRIPTION

The Growth Zone programme management team are responsible for the design, development and delivery of the Growth Zone programme.

In 2020/21 the programme will focus on feasibility and design of transport and public realm schemes, managing construction related traffic, developing smart city projects, implementing meanwhile and culture projects as part of the agreed programme approved by Cabinet in October 2018.

MOVEMENT IN NET EXPENDITURE

		ORIGINAL	Variations in Level of		ORIGINAL	
COST		BUDGET	Expenditu	ure on (A)	BUDGET	%
CENTRE	SERVICE	2019/20	Inflation	Other	2020/21	CHANGE
		(A)	(B)	(C)	(D)	(E)
		£000's	£000's	£000's	£000's	%
C1668Q	Croydon Growth Zone	27,060	8	(27,058)	10	(100)
	TOTAL NET SPEND	27,060	8	(27,058)	10	(100)

STAFF ESTABLISHMENT NUMBERS

	ORIGINAL	ORIGINAL	CHANGE
	BUDGET	BUDGET	IN
SERVICE	2019/20	2020/21	FTE
	FTE STAFF	FTE STAFF	FTE STAFF
Croydon Growth Zone	6.0	9.2	3.2
TOTAL FTE STAFF	6.0	9.2	3.2

PLACE CROYDON GROWTH ZONE

COST CENTRE: C1116P

F0550:05		ORIGINAL		in Level of	ORIGINAL	0/
FORECAST	DECORIDATION.	BUDGET		ure on (A)	BUDGET	%
2019/20	DESCRIPTION	2019/20	Inflation	* Other	2020/21	CHANGE
£000's		(A) £000's	(B) £000's	(C) £000's	(D) £000's	(E)
511	Employees	401	£000 S	248	£000 S 657	% 64
311	Premises related expenditure	401	-	240	-	n/a
7	Supplies and Services		_	_		n/a
	Third Party Payments		_	_		n/a
	Transfer Payments		_	_		n/a
_	Transport related expenditure	_	_	_		n/a
1	Recharges from other services	_	_	_	_	n/a
		404		040	657	
519	TOTAL EXPENDITURE	401	8	248	657	64
-	Government Grants	-	-	-	-	n/a
-	Other Grants, reimbursements and contributions	-	-	-	-	n/a
-	Customer and Client Receipts	-	-	-	-	n/a
·	Interest Receivable		-		-	n/a
(509)	Recharges to other services	(391)	-	(256)	(647)	65
(509)	TOTAL INCOME	(391)	-	(256)	(647)	65
. ,	<u>L</u>	` '		, ,	` '	
10	NET CONTROLLABLE COST	10	8	(8)	10	
10	NET CONTROLLABLE COST	10	0	(0)	10	-
	Comital Charges				-	
-	Capital Charges	-	-	-	-	n/a
07.000	Intangible Charges	-	-	(07.000)	-	n/a
	REFCUS	27,000	-	(27,000)	-	(100)
	Corporate support services bought in	50	-	(50)	-	(100)
27,050	TOTAL UNCONTROLLABLE COST	27,050	-	(27,050)	-	(100)
27,060	NET COST OF SERVICE	27,060	8	(27,058)	10	(100)
2.,000		2.,000		(=:,000)	.,	(.55)
_	Contributions to / (from) Earmarked Reserves			_	_	n/a
1	Contributions to / (from) Capital Reserves:			_		n/a
_	Financing of Capital Expenditure	_ [_		n/a
_	Provision for Repayment of External Loans	_		_	_	n/a
_	Contribution to / (from) General Balances	_		_	_	n/a
-	TOTAL APPROPRIATIONS	-	-	-	-	n/a
				T		
27,060	TOTAL NET EXPENDITURE	27,060	8	(27,058)	10	(100)
		'				
* OTHER VA	RIATIONS IN LEVEL OF EXPENDITURE					£000's
Strategic bud	get - agreed pressures / service demands					
						-
Strategic bud	get - agreed additional income / savings					
						-
Other resour	ce changes					(27,058)
						-
TOTAL OTH	ER VARIATIONS IN RESOURCE					-

PLACE PLANNING

SERVICE DESCRIPTION

The Planning & Strategic Transport Division comprises Building Control, Development Management, Spatial Planning and Transport.

Building Control is a statutory service to regulate the built environment for the protection of the public through the implementation and enforcement of Building Regulations and other legislation. The service aims to promote an accessible, healthy, safe and sustainable built environment within Croydon through provision of a customer focused service that offers value for money, and that is efficient, effective, and equitable.

Development management processes applications for planning permission relating to all development types from householder extensions to large commercial or housing developments. A range of pre-application enquiry processes are also available to assist applicants. The service responds to appeals to the Planning Inspectorate against decisions to refuse planning permission or in relation to a condition on a planning permission and also investigates, and remedies where necessary, allegations about breaches of planning control.

The Spatial Planning Service provides the functions of place making and plan making, which combined provide the council's spatial planning strategy over twenty years. Plan Making primarily carry out the analysis and interpretation of evidence to support the preparation of Croydon's Local Plan principally through the Strategic Policies, site allocations, designations and detailed development management policies. Plan Making are also responsible for the Council's Infrastructure Delivery Plan (IDP) Community Infrastructure Levy (Charging Schedule and collection and assignment), Section 106 collection and assignment, providing observations on developments to Development Management and the Council's planning research and monitoring function. Place making provides qualitative inputs into the plan making processes regarding design and local distinctiveness. Undertake site appraisals, briefs, feasibility studies and area based master plans. Provide design observations on developments to Development Management. Place making are responsible for the Council's statutory obligations regarding conservation and heritage, as well as providing advice and supporting projects in this field. Place making also undertake a number of income generation commission, particularly related to the design of public realm.

The Strategic Transport Service is responsible for developing transport policy and translating local priorities and regional policies into delivery plans and programmes. The Service is also delivering much of the Growth Zone Transport Infrastructure e.g. leading on the renewal/redevelopment of West Croydon Station; working with Network Rail to upgrade the Brighton Mainline and provide a new and bigger East Croydon Station; working with TfL to improve the Fiveways intersection of the A23/A232; and delivering a network of cycling and walking routes. The Service also: develops the Plan to implement the Mayor's Transport Strategy within Croydon (The Local Implementation Plan (LIP)); provides transport advice to the planning authority on development plan and master plan making and advises the Development Management Service and Planning Committee(s) on the transport implications of development proposals; bids for funds through the LIP drawing funding from TfL, CIL, S106 and the Capital Programme to improve transport and infrastructure in Croydon; and runs a programme to deliver electric vehicle charging points and encourage the take-up of electric vehicles.

MOVEMENT IN NET EXPENDITURE

IN NET EXPENDITORE					
	ORIGINAL	Variations	in Level of	ORIGINAL	
	BUDGET	Expenditu	re on (A)	BUDGET	%
SERVICE	2019/20	Inflation	Other	2020/21	CHANGE
	(A)	(B)	(C)	(D)	(E)
	£000's	£000's	£000's	£000's	%
Building Control	228	23	(278)	(27)	(112)
Development Management	458	30	390	878	92
Spatial Planning	838	19	(198)	659	(21)
Transport	346	13	(101)	258	(25)
TOTAL NET SPEND	1,870	85	(187)	1,768	(5)
	SERVICE Building Control Development Management Spatial Planning Transport	ORIGINAL BUDGET 2019/20 (A) £000's	ORIGINAL BUDGET Expenditu SERVICE 2019/20 Inflation (A) (B) £000's £000's	ORIGINAL BUDGET Expenditure on (A)	ORIGINAL BUDGET Expenditure on (A) BUDGET 2019/20 Inflation Other (A) (B) (C) (D) E000's
STAFF ESTABLISHMENT NUMBERS

ON II LON IDEIGNIMENT NOMBENO			
	ORIGINAL	ORIGINAL	CHANGE
	BUDGET	BUDGET	IN
SERVICE	2019/20	2020/21	FTE
	FTE STAFF	FTE STAFF	FTE STAFF
Building Control	22.0	22.0	-
Development Management	53.0	59.0	6.0
Spatial Planning	20.8	26.0	5.2
Transport	10.5	10.1	(0.4)
TOTAL FTE STAFF	106.3	117.1	10.8

PLACE PLANNING

COST CENTRE: C1120P

		ORIGINAL	Variations	in Level of	ORIGINAL	
FORECAST		BUDGET	Expenditu		BUDGET	%
2019/20	DESCRIPTION	2019/20	Inflation	* Other	2020/21	CHANGE
00001		(A)	(B)	(C)	(D)	(E)
£000's		£000's	£000's 109	£000's	£000's	%
	Employees Premises related expenditure	5,461	109	627	6,197	13 n/a
	Supplies and Services	443	_	(95)	348	(21)
	Third Party Payments	-	-	-	-	n/a
- T	Transfer Payments	-	-	-	-	n/a
	Transport related expenditure	10	-	(1)	9	(10)
	Recharges from other services	1,771	-	(52)	1,719	(3)
9,087 T	TOTAL EXPENDITURE	7,685	109	480	8,274	8
1	Government Grants	-	-	-	-	n/a
\ \ \ \ \ \ \ \ \ \ \ \ \ \ \ \ \ \ \	Other Grants, reimbursements and contributions			(50)	(50)	n/a
	Customer and Client Receipts	(4,783)	(24)	(475)	(5,282)	10
	Interest Receivable Recharges to other services	(1,930)	-	(136)	(2,066)	n/a 7
	-	, ,	(04)	` '	` ' '	
(8,691)	TOTAL INCOME	(6,713)	(24)	(661)	(7,398)	10
000	NET CONTROL LABOR DOCT	070	0.5	(404)		(40)
396 N	NET CONTROLLABLE COST	972	85	(181)	876	(10)
9 0	Capital Charges	9	_	(3)	6	(22)
	Capital Charges Intangible Charges	9		(3)	-	(<mark>33)</mark> n/a
	REFCUS	_	-	_	_	n/a
	Corporate support services bought in	889	-	(3)	887	(0)
	TOTAL UNCONTROLLABLE COST	898	_	(6)	893	(1)
000	TOTAL GROOM MOLLABLE GOOT	000		(0)	000	(1)
1,294 N	NET COST OF SERVICE	1,870	85	(187)	1,769	(5)
1,254	NET GOOT OF GERVICE	1,070	00	(101)	1,703	(3)
- 10	Contributions to / (from) Earmarked Reserves	_	- 1	-	-	n/a
	Contributions to / (from) Capital Reserves:	-	-	-	-	n/a
-	Financing of Capital Expenditure	-	-	-	-	n/a
-	Provision for Repayment of External Loans	-	-	-	-	n/a
- C	Contribution to / (from) General Balances	-	-	-	-	n/a
- Т	TOTAL APPROPRIATIONS	-	-	-	-	n/a
1,294 T	TOTAL NET EXPENDITURE	1,870	85	(187)	1,769	(5)
-	RIATIONS IN LEVEL OF EXPENDITURE					£000's
Strategic budg	get - agreed pressures / service demands					-
Strategic budg	get - agreed additional income / savings					(108)
						` , , ,
Other resource	o shangas					(70)
Other resource	e changes					(79)
	R VARIATIONS IN RESOURCE					(187)

PLACE PLANNING BUILDING CONTROL

COST CENTRE: C1108Q

		LODIOINIAL				
FORFOACT		ORIGINAL		in Level of	ORIGINAL	0/
FORECAST	DECORIDEION	BUDGET	•	ure on (A)	BUDGET	% OUANOE
2019/20	DESCRIPTION	2019/20	Inflation	* Other	2020/21	CHANGE
00001		(A)	(B)	(C)	(D)	(E)
£000's	Franksis -	£000's	£000's	£000's	£000's	%
764	Employees	1,131	23	87	1,241	10
-	Premises related expenditure	-	-	-	-	n/a
86	Supplies and Services	82	-	-	82	-
-	Third Party Payments	-	-	-	-	n/a
-	Transfer Payments	-	-	-	-	n/a
	Transport related expenditure	2	-	-	2	-
1,224	Recharges from other services	1,139	-	-	1,139	-
	TOTAL EXPENDITURE	2,354	23	87	2,464	5
2,074		2,334	25	07	2,404	
-	Government Grants	-	=	-	-	n/a
(0)	Other Grants, reimbursements and contributions	-	-	-	-	n/a
(907)	Customer and Client Receipts	(1,166)	-	(192)	(1,358)	17
-	Interest Receivable	- 1	-		-	n/a
(1.133)	Recharges to other services	(1,133)	-	_	(1,133)	_
				(400)		8
(2,040)	TOTAL INCOME	(2,299)	-	(192)	(2,491)	0
34	NET CONTROLLABLE COST	55	23	(105)	(27)	(149)
	0					
-	Capital Charges	-	-	-	-	n/a
-	Intangible Charges	-	-	-	-	n/a
-	REFCUS	-	-	-	-	n/a
173	Corporate support services bought in	173	-	(173)	-	(100)
173	TOTAL UNCONTROLLABLE COST	173	-	(173)	-	(100)
207	NET COST OF SERVICE	228	23	(278)	(27)	(112)
_	Contributions to / (from) Earmarked Reserves	- 1			-	n/a
_	Contributions to / (from) Capital Reserves:	_			_	n/a
_	Financing of Capital Expenditure	_			_	n/a
_	Provision for Repayment of External Loans					n/a
_	Contribution to / (from) General Balances	_ [_ [
-	TOTAL APPROPRIATIONS	-			-	n/a n/a
-	TOTAL AFFROFRIATIONS	-	-	_	-	11/a
207	TOTAL NET EXPENDITURE	228	23	(278)	(27)	(112)
* OTHER VA	RIATIONS IN LEVEL OF EXPENDITURE				Г	£000's
	Iget - agreed pressures / service demands					20005
-	-					
1044 · · · ·	land annual addition to					-
	dget - agreed additional income / savings income by 20% on selected building control fees					(100)
oroase ice						(100)
					-	(100)
Other resour						(173)
Removal of SERCOP charges moved to directorate in Development Management C1109Q (PL6.4)						
Cumulative n	ninor variations.					(5)
					ŀ	(178)
					}	(170)
TOTAL OTH	ER VARIATIONS IN RESOURCE					(278)

PLACE PLANNING DEVELOPMENT MANAGEMENT

COST CENTRE: C1109Q

		LODICINIAL			ODIONIAL	
FORECAST		ORIGINAL BUDGET		in Level of	ORIGINAL BUDGET	%
2019/20	DESCRIPTION	2019/20	Inflation	ure on (A) * Other	2020/21	CHANGE
2019/20	DESCRIPTION	(A)	(B)	(C)	(D)	(E)
£000's		£000's	£000's	£000's	£000's	(L) %
	Employees	2,674	53	416	3,143	18
-	Premises related expenditure		-	-	- 1	n/a
189	Supplies and Services	275	_	(86)	189	(31
-	Third Party Payments		_	-	-	n/a
_	Transfer Payments	-	- .	_	-	n/a
	Transport related expenditure	7	-	-	7	-
	Recharges from other services	607	_	(33)	574	(5)
3 903	TOTAL EXPENDITURE	3,563	53	297	3,913	10
	Government Grants				·	
<u>-</u> 55	Other Grants, reimbursements and contributions	-	-		(50)	n/a
	Customer and Client Receipts	(3,566)	(23)	(50) (283)	(50)	n/a 9
	Interest Receivable	(3,300)	(23)	(203)	(3,872)	n/a
	Recharges to other services		-	_	_ [n/a
	<u> </u>				(0.000)	
(4,456)	TOTAL INCOME	(3,566)	(23)	(333)	(3,922)	10
(554)	NET CONTROLLABLE COST	(3)	30	(36)	(9)	200
` ` '				, ,		
-	Capital Charges	-	-	-	-	n/a
-	Intangible Charges	-	-	-	-	n/a
	REFCUS	-	-	-	-	n/a
461	Corporate support services bought in	461	-	426	887	92
461	TOTAL UNCONTROLLABLE COST	461	=	426	887	92
(93)	NET COST OF SERVICE	458	30	390	878	92
_	Contributions to / (from) Earmarked Reserves	1			1	n/a
_	Contributions to / (from) Capital Reserves:	_			_	n/a
_	Financing of Capital Expenditure	_			_	n/a
_	Provision for Repayment of External Loans	_			_	n/a
_	Contribution to / (from) General Balances	_			_	n/a
-	TOTAL APPROPRIATIONS	-	-	-	-	n/a
(03)	TOTAL NET EXPENDITURE	458	30	390	878	92
(00)	TOTAL NET EXI ENDITORE	400		000	010	
* OTHER VA	RIATIONS IN LEVEL OF EXPENDITURE					£000's
Strategic bud	lget - agreed pressures / service demands					
Otunta! - I-	last annual additional income to wine					-
otrategic bud	lget - agreed additional income / savings					
						-
Other resour					ĺ	
	RCOP charges increased as a result of centralisation	n to directorate	e from other of	lepartments.		426
	, reimbursements and contributions					(50
	lanning fees income					(283)
	n-departmental charges.					42
otan increme	ents and scale point variations.					255
					}	390
					ŀ	030
TOTAL OTH	ER VARIATIONS IN RESOURCE					390
. JIAL OIR	EN TAMATIONO IN NEODONOL					390

PLACE PLANNING SPATIAL PLANNING

COST CENTRE: C1110Q

		ORIGINAL	Variations	in Level of	ORIGINAL	
FORECAST		BUDGET		ure on (A)	BUDGET	%
2019/20	DESCRIPTION	2019/20	Inflation	* Other	2020/21	CHANGE
£000's		(A) £000's	(B) £000's	(C) £000's	(D) £000's	(E) %
	Employees	1,003	20	177	1,200	20
-	Premises related expenditure	-	-	-		n/a
	Supplies and Services Third Party Payments	60	=	(48)	12	(80)
	Transfer Payments	-	-	-	-	n/a n/a
0	Transport related expenditure	-	-	-	-	n/a
	Recharges from other services	19	-	(19)	-	(100)
2,351	TOTAL EXPENDITURE	1,082	20	110	1,212	12
- (4.440)	Government Grants	-	=	-	-	n/a
	Other Grants, reimbursements and contributions Customer and Client Receipts	(51)	(1)	-	(52)	n/a 2
	Interest Receivable	(51)	(·) -	-	-	n/a
(332)	Recharges to other services	(371)	-	(136)	(507)	37
(1,691)	TOTAL INCOME	(422)	(1)	(136)	(559)	32
660	NET CONTROLLABLE COST	660	19	(26)	653	(1)
6	Capital Charges	6	-	_	6	-
	Intangible Charges	-	=	-	-	n/a
-	REFCUS	-	=	(470)	-	n/a
	Corporate support services bought in TOTAL UNCONTROLLABLE COST	172	-	(172)	-	(100)
178	TOTAL UNCONTROLLABLE COST	178	-	(172)	6	(97)
838	NET COST OF SERVICE	838	19	(198)	659	(21)
_	Contributions to / (from) Earmarked Reserves				_	n/a
-	Contributions to / (from) Capital Reserves:	-			-	n/a
-	Financing of Capital Expenditure	-			-	n/a
-	Provision for Repayment of External Loans Contribution to / (from) General Balances	-			-	n/a n/a
_	TOTAL APPROPRIATIONS	-	-	_	-	n/a
					I	
838	TOTAL NET EXPENDITURE	838	19	(198)	659	(21)
* OTHER VA	RIATIONS IN LEVEL OF EXPENDITURE				Γ	£000's
	lget - agreed pressures / service demands					
Otrocks in the						-
	lget - agreed additional income / savings services savings					(6)
22551100 0110						(0)
Other resource	ce changes				-	(6)
	<u>ce changes</u> SERCOP charges moved to directorate in Developm	nent Managem	ent C1109Q ((PL6.4)		(172)
Increase in c	harges to capital program	J	' (,		(136)
	n-departmental charges.					(19)
Stall Increme	ents and scale point variations.					135
						(400)
					}	(192)
TOTAL OTH	ER VARIATIONS IN RESOURCE					(198)
						(/

PLACE PLANNING TRANSPORT

COST CENTRE: C1111Q

FORFOAGE		ORIGINAL	Variations		ORIGINAL	0/
FORECAST 2019/20	DESCRIPTION	BUDGET 2019/20	Expenditi Inflation	re on (A) * Other	BUDGET 2020/21	% CHANGE
2019/20	DESCRIPTION	(A)	(B)	(C)	(D)	(E)
£000's		£000's	£000's	£000's	£000's	%
	Employees	653	13	(53)	613	(6)
	Premises related expenditure	-	-	-	-	n/a
	Supplies and Services Third Party Payments	26	-	39	65	151 n/a
	Transfer Payments		-	_		n/a
	Transport related expenditure	1	-	(1)	-	(100)
	Recharges from other services	6	-	-	6	-
759	TOTAL EXPENDITURE	686	13	(15)	684	(0)
-	Government Grants	-	-	-	-	n/a
-	Other Grants, reimbursements and contributions	-	-	-	-	n/a
	Customer and Client Receipts	-	-	-	-	n/a
	Interest Receivable Recharges to other services	(426)	-	-	(426)	n/a -
, ,		` ′			` ′	
(503)	TOTAL INCOME	(426)	-	-	(426)	-
255	NET CONTROLLABLE COST	260	13	(15)	258	(1)
3	Capital Charges	3	_	(3)	_	(100)
	Intangible Charges	-	_	(5)	_	(100) n/a
-	REFČUS	-	-	-	-	n/a
83	Corporate support services bought in	83	-	(83)	-	(100)
86	TOTAL UNCONTROLLABLE COST	86	-	(86)	-	(100)
341	NET COST OF SERVICE	346	13	(101)	258	(25)
						,
-	Contributions to / (from) Earmarked Reserves Contributions to / (from) Capital Reserves:	-			-	n/a n/a
	Financing of Capital Expenditure	_				n/a
-	Provision for Repayment of External Loans	_			_	n/a
-	Contribution to / (from) General Balances	-			-	n/a
-	TOTAL APPROPRIATIONS	-	=	-	-	n/a
341	TOTAL NET EXPENDITURE	346	13	(101)	258	(25)
		'			<u>'</u>	00001
	RIATIONS IN LEVEL OF EXPENDITURE Iget - agreed pressures / service demands					£000's
Otrategio bad	iget agreed pressures / service demands					
Strategic bud	lget - agreed additional income / savings					-
	services savings					(2)
	•					()
						(2)
Other resource	ce changes					
	SERCOP charges from previous Directorate.					(83)
Scale point v	ariauons.					(16)
						(00)
1						
l						(99)

PLACE HOMES AND SOCIAL INVESTMENT

SERVICE DESCRIPTION

This is a new division transferred from Resources Department.

Divisional Overview of Services

The division is made up the service areas as below;

Facilities Management

Managing an integrated Facilities Management service combining a professional in-house team and specialist partnering FM contractors for the corporate estate including corporate responsibility for Health & Safety consultant services and management of energy and utilities.

Asset Management and Estates

An in house professional Estates and Asset management service to provide commercial property advice to the wider Council and is responsible for the asset and accommodation strategy, ensuring that all corporate assets are utilised effectively, fit for purpose and to maximise income and investment opportunities.

MOVEMENT IN NET EXPENDITURE

		ORIGINAL	Variations	in Level of	ORIGINAL	
COST		BUDGET	Expenditu	ure on (A)	BUDGET	%
CENTRE	SERVICE	2019/20	Inflation	Other	2020/21	CHANGE
		(A)	(B)	(C)	(D)	(E)
		£000's	£000's	£000's	£000's	%
C1600Q	Facilities Management	11,391	60	(5,186)	6,265	(45)
C1610Q	Asset Management and Estates	(695)	9	(8,443)	(9,129)	1,214
	TOTAL NET SPEND	10,696	69	(13,629)	(2,864)	(127)

STAFF ESTABLISHMENT NUMBERS

	ORIGINAL	ORIGINAL	CHANGE
SERVICE	BUDGET	BUDGET	IN
	2019/20	2020/21	FTE
	FTE STAFF	FTE STAFF	FTE STAFF
Facilities Management	76.4	83.0	6.6
Asset Management and Estates	7.0	6.0	(1.0)
TOTAL FTE STAFF	83.4	89.0	5.6

PLACE HOMES AND SOCIAL INVESTMENT

Contributions Contribution	COST CEN	NTRE: C1150P					
11,522 Premises related expenditure	2019/20 £000's	DESCRIPTION	BUDGET 2019/20 (A)	Expenditu Inflation (B)	re on (A) * Other (C)	BUDGET 2020/21 (D)	CHANGE (E)
1,088 Supplies and Services 1,051 - 392 1,443 37 30 - 1 7 7 7 7 7 7 7 7 7	3,387	Employees	3,118	71	276	3,465	11
30 Third Party Payments			12,091	-	137	12,228	1
- Transfer Payments		1 ''	1,051	-	392	1,443	37
273 Transport related expenditure 273 - 273 - 2,576 0 18,606 TOTAL EXPENDITURE 19,138 71 805 20,014 5	30		30	-	-	30	-
2,296 Recharges from other services 2,675 - 1 2,576 0 18,606 TOTAL EXPENDITURE 19,138 71 805 20,014 5 Government Grants - - - - n/a (39) Other Grants, reimbursements and contributions - - - - n/a (8,672) Customer and Client Receipts (9,711) (2) (4,739) (14,452) 49 Interest Receivable (2,278) - (437) (2,715) 19 (11,380) TOTAL INCOME (11,989) (2) (5,176) (17,167) 43 (11,380) TOTAL INCOME (3,300) 5 Interest Receivable - 160 3,300 5 Interest Receivable - 160 3,300 5 (11,389) (2,847) (60) (60) (11,389) (2,847) (60) (60) (11,389) (2,847) (60	-		-	-	-	-	n/a
18,606 TOTAL EXPENDITURE			-	-	-	-	-
Government Grants				-			-
(39) Other Grants, reimbursements and contributions (8.672) Customer and Client Receipts (9.711) (2) (4.739) (14.452) 49 (1.2689) Interest Receivable (2.278) - (437) (2.715) 19 (1.380) TOTAL INCOME (11.989) (2) (5.176) (17.167) 43 (11.380) TOTAL INCOME (11.989) (2) (2.847) (20.000) (2.847) (20.000) (2.847) (20.000) (2.847) (20.000) (20.	18,606	TOTAL EXPENDITURE	19,138	71	805	20,014	5
(8,672) Customer and Client Receipts (9,711) (2) (4,739) (14,452) 49 n/a (2,699) Recharges to other services (2,278) - (437) (2,715) 19 (11,380) TOTAL INCOME (11,989) (2) (5,176) (17,167) 43 (11,989) (2,176) (2,176)	-		-	-	-	-	n/a
Interest Receivable	· ,	1	-	-	-	-	
(2,669) Recharges to other services (2,278) - (437) (2,715) 19 (11,380) TOTAL INCOME (11,989) (2) (5,176) (17,167) 43 7,226 NET CONTROLLABLE COST 7,149 69 (4,371) 2,847 (60) 3,140 Capital Charges 3,140 - 160 3,300 5 - 160 160 160 160 160 160 160 160 160 160	(8,672)		(9,711)	(2)	(4,739)	(14,452)	
(11,380) TOTAL INCOME (11,989) (2) (5,176) (17,167) 43	- (0.000)		(0.070)		(407)	(0.745)	
7,226 NET CONTROLLABLE COST 7,149 69 (4,371) 2,847 (60) 3,140 Capital Charges 3,140 - 160 3,300 5 - Intangible Charges	` '	-					
3,140	(11,380)	TOTAL INCOME	(11,989)	(2)	(5,176)	(17,167)	43
- Intangible Charges	7,226	NET CONTROLLABLE COST	7,149	69	(4,371)	2,847	(60)
- Intangible Charges	3 140	Capital Charges	3 140		160	3 300	5
August A			- 0,140	_		-	_
407 Corporate support services bought in 407 - (9,418) (9,011) (2,314) (3,547 TOTAL UNCONTROLLABLE COST 3,547 - (9,258) (5,711) (261) (10,773 NET COST OF SERVICE 10,696 69 (13,629) (2,864) (127) (2,314) (2,	_		_	_	_	_	
3,547 TOTAL UNCONTROLLABLE COST 3,547 - (9,258) (5,711) (261)	407		407	-	(9,418)	(9,011)	
- Contributions to / (from) Earmarked Reserves			3,547	-		` ' '	
- Contributions to / (from) Capital Reserves:	10,773	NET COST OF SERVICE	10,696	69	(13,629)	(2,864)	(127)
- Contributions to / (from) Capital Reserves:			'	'		1	
- Financing of Capital Expenditure	-		-	-	-	-	n/a
- Provision for Repayment of External Loans	-		-	-	-	-	
- Contribution to / (from) General Balances	-		-	-	-	-	
- TOTAL APPROPRIATIONS	-		-	-	-	-	
10,773 TOTAL NET EXPENDITURE 10,696 69 (13,629) (2,864) (127) * OTHER VARIATIONS IN LEVEL OF EXPENDITURE £000's Strategic budget - agreed pressures / service demands 250 Strategic budget - agreed additional income / savings (4,844) Other resource changes (9,035)	-	`	-	-	-	-	n/a
* OTHER VARIATIONS IN LEVEL OF EXPENDITURE Strategic budget - agreed pressures / service demands 250 Strategic budget - agreed additional income / savings (4,844) Other resource changes	-	TOTAL APPROPRIATIONS	-	-	-	-	n/a
Strategic budget - agreed pressures / service demands 250 Strategic budget - agreed additional income / savings (4,844) Other resource changes (9,035)	10,773	TOTAL NET EXPENDITURE	10,696	69	(13,629)	(2,864)	(127)
Strategic budget - agreed additional income / savings Other resource changes (4,844)	* OTHER VA	RIATIONS IN LEVEL OF EXPENDITURE					£000's
Strategic budget - agreed additional income / savings Other resource changes (4,844)							
Other resource changes (9,035)	Strategic bud	dget - agreed pressures / service demands					250
Other resource changes (9,035)							
	Strategic bud	dget - agreed additional income / savings					(4,844)
	Other receive	aa ahangaa				_	(0.025)
TOTAL OTHER VARIATIONS IN RESOURCE (13,629)	Other resour	<u>oe Granges</u>					(9,035)
	TOTAL OTH	ER VARIATIONS IN RESOURCE					(13,629)

PLACE HOMES AND SOCIAL INVESTMENT FACILITIES MANAGEMENT

COST CENTRE: C1600Q

		ORIGINAL	Variations	in Level of	ORIGINAL	1
FORECAST		BUDGET	Variations Expenditu		BUDGET	%
2019/20	DESCRIPTION	2019/20	Inflation	* Other	2020/21	CHANGE
		(A)	(B)	(C)	(D)	(E)
£000's 2,991	Employees	£000's 2,673	£000's	£000's	£000's 3,020	% 13
	Premises related expenditure	7,315	-	137	3,020 7,452	2
	Supplies and Services	790	_	250	1,040	32
0	Third Party Payments	-	-	-	· -	n/a
	Transfer Payments	-	-	-	-	n/a
	Transport related expenditure	273 131	-	-	273	=
	Recharges from other services TOTAL EXPENDITURE	t t	-	- 070	131	7
		11,182	62	672	11,916	
	Government Grants Other Grants, reimbursements and contributions	-	-	-	-	n/a n/a
	Customer and Client Receipts	(128)	(2)	33	(97)	(24)
` '	Interest Receivable	-	-	-	-	n/a
(2,624)	Recharges to other services	(2,233)	-	(437)	(2,670)	20
(2,636)	TOTAL INCOME	(2,361)	(2)	(404)	(2,767)	17
9,201	NET CONTROLLABLE COST	8,821	60	268	9,149	4
2 570	Capital Charges	2,570	_	(89)	2,481	(3)
	Intangible Charges	_,,,,,	-	-	_,	n/a
-	REFCUS	-	-	-	-	n/a
-	Corporate support services bought in	-	-	(5,365)	(5,365)	n/a
2,570	TOTAL UNCONTROLLABLE COST	2,570	-	(5,454)	(2,884)	(212)
11,771	NET COST OF SERVICE	11,391	60	(5,186)	6,265	(45)
11,771	NET GOOT OF CERVICE	11,001	00	(0,100)	0,200	(40)
	Contributions to / (from) Earmarked Reserves	-			-	n/a
-	Contributions to / (from) Capital Reserves:	-			-	n/a
-	Financing of Capital Expenditure	-			-	n/a
	Provision for Repayment of External Loans Contribution to / (from) General Balances	<u>-</u>			- <u>-</u>	n/a n/a
	TOTAL APPROPRIATIONS	-	_	_	_	n/a
11,771	TOTAL NET EXPENDITURE	11,391	60	(5,186)	6,265	(45)
* OTHER VA	RIATIONS IN LEVEL OF EXPENDITURE				[£000's
Strategic bud	get - agreed pressures / service demands					
Sustainability	,					250
					-	250
	lget - agreed additional income / savings				ŀ	
	s as a result of a review of the Property & Facility fu					(100)
	ductions to cleaning, reactive repairs, and staff trair porate Centre	iing across Fa	cilities & Supp	on Services		(95) (19)
Eliconive COI	polate Oolille					(19)
						(214)
Other resource	ce changes				-	(214)
	echarge Income to Business Support (see Resourc	es RED 1.3)				107
	udget from Customer Services Directorate (see Res	sources RED 1	1.4)			152
	ninor variations					(27)
Revised Capi	ital Charges COP Charges					(89) (5,365)
I KOVISCU DEN	CO. Charges					(0,000)
						(5,222)
TOTAL 07:::	ED VADIATIONS IN DESCRIPTION					/m / ne:
TOTAL OTH	ER VARIATIONS IN RESOURCE					(5,186)

PLACE HOMES AND SOCIAL INVESTMENT ASSET MANAGEMENT AND ESTATE

COST CENTRE: C1610Q

CRIGINAL Variations in Level of BUDGET Expenditure on (A) BUDGET Expenditure on (A) BUDGET Expenditure on (A) 2019/20 Inflation * Other (A) (B) (C) (D) * (C) (D)	IAIAI	
2019/20 DESCRIPTION 2019/20 Inflation * Other 2020	INAL	
C C C C C C C C C C	GET	%
£000's £000's<)/21	CHANGE
396 Employees 445 9 (9) 3,912 Premises related expenditure 4,776 - (0) 4))	(E)
3,912 Premises related expenditure 4,776 - (0)	0's	%
	445	-
278 Supplies and Services 261 - 142	4,776	(0)
	403	54
30 Third Party Payments 30 - -	30	-
- Transfer Payments	-	n/a
0 Transport related expenditure	-	n/a
2,153 Recharges from other services 2,444 - 1 2	2,445	0
6,768 TOTAL EXPENDITURE 7,956 9 133	8.098	2
	-,000	
- Government Grants	-	n/a
	4 255)	n/a
	4,355)	50
- Interest Receivable	(45)	n/a
(45) Recharges to other services (45)	(45)	-
(8,744) TOTAL INCOME (9,628) - (4,772) (14	4,400)	50
(1,976) NET CONTROLLABLE COST (1,672) 9 (4,639) (6,302)	277
(1,572) (1,572) (1,572)	3,001)	211
570 Capital Charges 570 - 249	819	44
	019	
- Intangible Charges	-	n/a
- REFCUS	-	n/a
407 Corporate support services bought in 407 - (4,053)		(100)
977 TOTAL UNCONTROLLABLE COST 977 - (3,804)	819	(16)
(999) NET COST OF SERVICE (695) 9 (8,443) (999)	5,483)	689
(666) (12. 656) 6. 62.(65)	,,,,,,,	
Contributions to / (from) Earmarked Reserves -		
	-	n/a
Contributions to / (from) Capital Reserves:	-	n/a
Financing of Capital Expenditure -	-	n/a
Provision for Repayment of External Loans -	-	n/a
Contribution to / (from) General Balances -		n/a
- TOTAL APPROPRIATIONS	-	n/a
(999) TOTAL NET EXPENDITURE (695) 9 (8,443) (999)	5,483)	689
	-,,	
* OTHER VARIATIONS IN LEVEL OF EXPENDITURE	Г	£000's
	-	20003
Strategic budget - agreed pressures / service demands		
	-	
Strategic budget - agreed pressures / service demands	-	
Strategic budget - agreed pressures / service demands Strategic budget - agreed additional income / savings	-	
Strategic budget - agreed pressures / service demands Strategic budget - agreed additional income / savings Additional Investment Property Income	-	(4,000)
Strategic budget - agreed pressures / service demands Strategic budget - agreed additional income / savings	-	(4,000)
Strategic budget - agreed pressures / service demands Strategic budget - agreed additional income / savings Additional Investment Property Income	-	
Strategic budget - agreed pressures / service demands Strategic budget - agreed additional income / savings Additional Investment Property Income	-	(4,000)
Strategic budget - agreed pressures / service demands Strategic budget - agreed additional income / savings Additional Investment Property Income	-	(4,000)
Strategic budget - agreed pressures / service demands Strategic budget - agreed additional income / savings Additional Investment Property Income	-	(4,000)
Strategic budget - agreed pressures / service demands Strategic budget - agreed additional income / savings Additional Investment Property Income		(4,000) (630)
Strategic budget - agreed pressures / service demands Strategic budget - agreed additional income / savings Additional Investment Property Income Effective Corporate Centre		(4,000)
Strategic budget - agreed pressures / service demands Strategic budget - agreed additional income / savings Additional Investment Property Income Effective Corporate Centre Other resource changes	-	(4,000) (630)
Strategic budget - agreed additional income / savings Additional Investment Property Income Effective Corporate Centre Other resource changes Cumulative minor variations		(4,000) (630) (4,630)
Strategic budget - agreed additional income / savings Additional Investment Property Income Effective Corporate Centre Other resource changes Cumulative minor variations Revised Capital Charges		(4,000) (630) (4,630) (9) 249
Strategic budget - agreed additional income / savings Additional Investment Property Income Effective Corporate Centre Other resource changes Cumulative minor variations	-	(4,000) (630) (4,630)
Strategic budget - agreed additional income / savings Additional Investment Property Income Effective Corporate Centre Other resource changes Cumulative minor variations Revised Capital Charges	-	(4,000) (630) (4,630) (9) 249
Strategic budget - agreed additional income / savings Additional Investment Property Income Effective Corporate Centre Other resource changes Cumulative minor variations Revised Capital Charges	-	(4,000) (630) (4,630) (9) 249
Strategic budget - agreed additional income / savings Additional Investment Property Income Effective Corporate Centre Other resource changes Cumulative minor variations Revised Capital Charges	-	(4,000) (630) (4,630) (9) 249
Strategic budget - agreed additional income / savings Additional Investment Property Income Effective Corporate Centre Other resource changes Cumulative minor variations Revised Capital Charges	-	(4,000) (630) (4,630) (9) 249
Strategic budget - agreed additional income / savings Additional Investment Property Income Effective Corporate Centre Other resource changes Cumulative minor variations Revised Capital Charges		(4,000) (630) (4,630) (9) 249 (4,053)
Strategic budget - agreed additional income / savings Additional Investment Property Income Effective Corporate Centre Other resource changes Cumulative minor variations Revised Capital Charges		(4,000) (630) (4,630) (9) 249 (4,053)
Strategic budget - agreed additional income / savings Additional Investment Property Income Effective Corporate Centre Other resource changes Cumulative minor variations Revised Capital Charges		(4,000) (630) (4,630) (9) 249

PLACE VIOLENCE REDUCTION NETWORK SUMMARY

SERVICE DESCRIPTION

This is a new division transferred from Public Realm

The Violence Reduction Network (VRN) was created at the beginning of October 2019 in encompasses a range of operational services as well as policy and analytics capacity to be able to look strategically at the causes of violence in the borough and develop interventions that prevent violence. The use of data on a population basis is what's commonly called a public health approach to reducing violence. The operational services are Anti-social Behaviour, Prevent, Domestic Abuse, and CCTV there is then a small VRN team, which provides strategic policy support to help respond to violence and reduce it in the borough. They also provide practical support on some operational issues and co-ordinate governance of the work. In addition there is a performance and intelligence team which will provide the analytic underpinnings of our approach to reducing violence.

The VRN approach recognises that reducing violence is a whole borough responsibility. The council can play a leading role, but core to the approach will be bringing a range of partner together to develop and test ideas to reduce violence. Partners including other statutory partners like health, the police and schools, as well as businesses, community organisations and individuals in the borough.

MOVEMENT IN NET EXPENDITURE

COST CENTRE	SERVICE	ORIGINAL BUDGET 2019/20 (A) £000's	Variations Expenditu Inflation (B) £000's	in Level of are on (A) Other (C) £000's	ORIGINAL BUDGET 2020/21 (D) £000's	% CHANGE (E) %
C1129Q C1122Q	Violence Reduction Management Partnership and Intelligence Support TOTAL NET SPEND		6 42 48	438 1,920 2,358	444 1,962 2,406	n/a n/a n/a

STAFF ESTABLISHMENT NUMBERS

	ORIGINAL	ORIGINAL	CHANGE
	BUDGET	BUDGET	IN
SERVICE	2019/20	2020/21	FTE
	FTE STAFF	FTE STAFF	FTE STAFF
Violence Reduction Network Management	-	4.0	4.0
Partnership and Intelligence Support	-	81.7	81.7
TOTAL FTE STAFF	-	85.7	85.7

PLACE VIOLENCE REDUCTION NETWORK SUMMARY

COST CENTRE: C1130P

		ORIGINAL	Variations	in Level of	ORIGINAL	
FORECAST		BUDGET		ure on (A)	BUDGET	%
2019/20	DESCRIPTION	2019/20	Inflation	* Other	2020/21	CHANGE
£000's		(A) £000's	(B) £000's	(C) £000's	(D) £000's	(E) %
	Employees	20003	50	2,491	2,541	n/a
	Premises related expenditure	-	-	8	8	n/a
-	Supplies and Services	-	-	450	450	n/a
-	Third Party Payments	-	-	240	240	n/a
-	Transfer Payments	-	-	-	-	n/a
-	Transport related expenditure Recharges from other services	-	-	- 215	- 215	n/a n/a
	TOTAL EXPENDITURE	-	50	3,404	3,454	n/a
	Government Grants	-			·	
_	Other Grants, reimbursements and contributions	-	-	(100) (20)	(100) (20)	n/a n/a
_	Customer and Client Receipts		(2)	(96)	(98)	n/a
_	Interest Receivable	_	-	-	-	n/a
_	Recharges to other services	-	-	(1,440)	(1,440)	n/a
-	TOTAL INCOME	-	(2)	(1,656)	(1,658)	n/a
-	NET CONTROLLABLE COST	-	48	1,748	1,796	n/a
	Capital Charges					1-
]	Capital Charges Intangible Charges		<u>-</u>	-	<u> </u>	n/a n/a
_	REFCUS		_	_		n/a
_	Corporate support services bought in	_	_	610	610	n/a
-	TOTAL UNCONTROLLABLE COST	-	_	610	610	n/a
-	NET COST OF SERVICE	-	48	2,358	2,406	n/a
_	Contributions to / (from) Earmarked Reserves	_			_	n/a
_	Contributions to / (from) Capital Reserves:				_	n/a
_	Financing of Capital Expenditure	_			-	n/a
-	Provision for Repayment of External Loans	-			-	n/a
_	Contribution to / (from) General Balances	-			-	n/a
-	TOTAL APPROPRIATIONS	-	-	-	-	n/a
_	TOTAL NET EXPENDITURE	_	48	2,358	2,406	n/a
-	TOTAL NET EXPENDITORE	-	40	2,336	2,406	II/a
* OTHER VARI	ATIONS IN LEVEL OF EXPENDITURE					£000's
Strategic budge	t - agreed pressures / service demands					-
Ctratagia budga	t agreed additional income / covings					
Strategic budge	t - agreed additional income / savings					-
Other resource	<u>changes</u>					2,358
TOTAL OTHER	VARIATIONS IN RESOURCE					2,358

PLACE VIOLENCE REDUCTION NETWORK VIOLENCE REDUCTION NETWORK MANAGEMENT

COST CENTRE: C1129Q

		ORIGINAL	Variations	in Level of	ORIGINAL	
FORECAST		BUDGET	Expendit	ure on (A)	BUDGET	%
2019/20	DESCRIPTION	2019/20	Inflation	* Other	2020/21	CHANGE
£000's		(A) £000's	(B) £000's	(C) £000's	(D) £000's	(E) %
£000 S	Employees	-	6	310	316	
-	Premises related expenditure	-			-	n/a
-	Supplies and Services	-		4	4	n/a
-	Third Party Payments	-			-	n/a
	Transfer Payments Transport related expenditure				_ [n/a n/a
_	Recharges from other services	-		62	62	n/a
-	TOTAL EXPENDITURE	-	6	376	382	n/a
_	Government Grants	-			-	n/a
-	Other Grants, reimbursements and contributions	-			-	n/a
-	Customer and Client Receipts	-			-	n/a
-	Interest Receivable Recharges to other services	-		(548)	(548)	n/a
	TOTAL INCOME	-		(548)	(548)	n/a n/a
-	TOTAL INCOME	-	-	(548)	(540)	n/a
	NET CONTROLLABLE COST		6	(172)	(166)	n/a
	Canital Charges					1
-	Capital Charges Intangible Charges	-			[n/a n/a
	REFCUS				_	n/a
-	Corporate support services bought in	-		610	610	n/a
-	TOTAL UNCONTROLLABLE COST	-	-	610	610	n/a
				! I	· · · · · · · · · · · · · · · · · · ·	
-	NET COST OF SERVICE	-	6	438	444	n/a
_	Contributions to / (from) Earmarked Reserves	_			-	n/a
	Contributions to / (from) Capital Reserves:	-			-	n/a
	Financing of Capital Expenditure	-			-	n/a
	Provision for Repayment of External Loans Contribution to / (from) General Balances	-			-	n/a n/a
_	TOTAL APPROPRIATIONS	_	_	_		n/a
	TOTAL AT INCTINATIONS					11/4
-	TOTAL NET EXPENDITURE	-	6	438	444	n/a
	ATIONS IN LEVEL OF EXPENDITURE					£000's
Strategic budge	t - agreed pressures / service demands					
Strategic budge	t - agreed additional income / savings					-
on aregic budge	t - agreed additional modifier savings					
Other	ah an maa					-
Other resource	<u>cnanges</u>					
Transfer of Con	nmunity Safety Management C1129Q (PL2.11) to Vi	olence Reduct	ion Network (I	Divisional Rec	organisation)	229
Transfer and va	riations of SERCOP charges to Violence Reduction					151
Cumulative min	or variations.					58
						438
TOTAL OTHER	VARIATIONS IN RESOURCE					438
						-100

PLACE VIOLENCE REDUCTION NETWORK PARTNERSHIP AND INTELLIGENCE SUPPORT

COST CENTRE: C1122Q

		ORIGINAL	Variations	in Level of	ORIGINAL	
FORECAST		BUDGET		ure on (A)	BUDGET	%
2019/20	DESCRIPTION	2019/20	Inflation	* Other	2020/21	CHANGE
£000's		(A) £000's	(B) £000's	(C) £000's	(D) £000's	(E) %
=	Employees	=	44	2,181	2,225	n/a
-	Premises related expenditure	-		8	8	n/a
-	Supplies and Services Third Party Payments	-		446 240	446 240	n/a n/a
-	Transfer Payments	-		210	-	n/a
-	Transport related expenditure	-				n/a
-	Recharges from other services TOTAL EXPENDITURE	-	4.4	153	153	n/a
-		-	44	3,028	3,072	n/a n/a
	Government Grants Other Grants, reimbursements and contributions	-		(100) (20)	(100) (20)	n/a n/a
-	Customer and Client Receipts	-	(2)	(96)	(98)	n/a
-	Interest Receivable	-		(000)	(000)	n/a
-	Recharges to other services	-	(2)	(892)	(892)	n/a
_	TOTAL INCOME	-	(2)	(1,108)	(1,110)	n/a
_	NET CONTROLLABLE COST	_	42	1,920	1,962	n/a
					<u>'</u>	
-	Capital Charges Intangible Charges	-			-	n/a
-	REFCUS				-	n/a n/a
	Corporate support services bought in	-			-	n/a
-	TOTAL UNCONTROLLABLE COST	-	-	-	-	n/a
-	NET COST OF SERVICE	-	42	1,920	1,962	n/a
_	Contributions to / (from) Earmarked Reserves	_			-	n/a
	Contributions to / (from) Capital Reserves:	-			-	n/a
	Financing of Capital Expenditure	-			-	n/a
	Provision for Repayment of External Loans Contribution to / (from) General Balances	-			-	n/a n/a
-	TOTAL APPROPRIATIONS	-	-	-	-	n/a
-	TOTAL NET EXPENDITURE	-	42	1,920	1,962	n/a
	ATIONS IN LEVEL OF EXPENDITURE					£000's
Strategic budge	et - agreed pressures / service demands					
Strategic budge	et - agreed additional income / savings					_
						-
Other resource	<u>changes</u>					
Transfer of Part	tnership and Intelligence Support C1122Q (PL2.8) to	Violence Red	uction Networ	k (Divisional E	Reorganisation	2,496
	Social Behaviour Team within C1121Q (PL2.7) to V					229
	ariations of SERCOP charges to Violence Reduction	Network Mana	agement(centr	alisation of SI	ERCOP).	(699)
Reduction in Pu	ublic Health Funding for variations					(100) (6)
						(0)
						1,920
TOTAL OTHER	R VARIATIONS IN RESOURCE					1,920

RESOURCES

CONTENTS

	Page
DEPARTMENT OVERVIEW	REDS1
DEPARTMENT SUMMARY	REDS2
DEPARTMENT SUBJECTIVE SUMMARY	REDS3
DIVISION AND SERVICE REVENUE BUDGETS	
SUPPORT SERVICES Support Services Summary Business Support Customer Services Directorate	RED 1.1 RED 1.2 RED 1.3 RED 1.4
COMMISSIONING AND PROCUREMENT Commissioning And Procurement Summary Children And Maternity Integrated Commissioning Older People Commissioning And Brokerage Staffing C & P Directorate C & P Performance And Insight C & P Corporate C & P Place And Resources C & P Children Families And Learning C & P Adults Health And Housing	RED 2.1 RED 2.2 RED 2.3 RED 2.4 RED 2.5 RED 2.6 RED 2.7 RED 2.8 RED 2.9 RED 2.10
HUMAN RESOURCES Human Resources Summary HR And Finance Service Centre HR Consultancy Summary Health And Wellbeing Director Of Human Resources Learning And Organisational Development Recruitment Resourcing	RED 3.1 RED 3.2 RED 3.3 RED 3.4 RED 3.5 RED 3.6 RED 3.7 RED 3.8
RESOURCES DIRECTORATE SUMMARY Resources Directorate Summary Resources Directorate Chief Executive	RED 4.1 RED 4.2 RED 4.3 RED 4.4
FINANCE INVESTMENT AND RISK Finance Investment And Risk Summary Governance Team Insurance Risk And CPO Treasury And Pensions Revenue And Benefits Coroners Services Housing Benefits Finance Corporate Anti-Fraud	RED 5.1 RED 5.2 RED 5.3 RED 5.4 RED 5.5 RED 5.6 RED 5.7 RED 5.8 RED 5.9 RED 5.10
CROYDON DIGITAL SERVICES Digital And IT Summary Communications And Engagement Transformation Information Communication Technology	RED 6.1 RED 6.2 RED 6.3 RED 6.4 RED 6.5
LAW AND GOVERNANCE Law And Governance Summary Democratic Electoral Mayors Office Civic Event Fund Summary Legal Business Management Litigation And Corporate Legal Commercial And Property Legal Social Care And Education Legal Information Management	RED 7.1 RED 7.2 RED 7.3 RED 7.4 RED 7.5 RED 7.6 RED 7.7 RED 7.8 RED 7.9 RED 7.10 RED 7.11
Strategy And Partnerships Communities And Policy	RED 8.2 RED 8.3

KEY SERVICE TARGETS / PRIORITIES FOR 2020/21

The Resources Department is an integral part of Croydon Council and supports the full spectrum of service activity across the council. In particular, the Resources department plays a key role in providing enabling services to the rest of the council and ensuring we deliver Value for Money services. The key priorities for 2020/21 are;

- Deliver and monitor the Medium Term Financial Strategy (MTFS)
- Lead on the implementation of the new Workforce Strategy
 Continue to enhance the digital performance for Croydon
- •Lead on the review of the Resources function, and how it can best support the Council
- •Ensure we have excellent performance management arrangements in place for the delivery of our corporate plan
- •Set up and embed a corporate programme office

FINANCIAL PERFORMANCE

COST CENTRE: C1600N

DESCRIPTION	ACTUAL	ORIGINAL	FORECAST	BUDGET	%
	2018/19	2019/20	2019/20	2020/21	CHANGE
	£000	£000	£000	£000	%
Employees	79,165	40,586	36,506	44,451	10
Premises related expenditure	46,525	213	477	183	(14)
Supplies and Services	39,548	9,948	22,829	13,876	39
Third Party Payments	9,771	23,015	18,414	21,746	(6)
Transfer Payments	176,691	180,162	177,977	180,040	(0)
Transport related expenditure	68	50	241	50	-
Capital Charges	3,053	4,683	1,103	2,963	(37)
Intangible Charges	-	-	3,580	-	n/a
REFCUS	-	576	576	576	-
Corporate support services bought in	3,130	(45,546)	(45,546)	(27,760)	(39)
Recharges from other services	2,534	73	1,787	59	(19)
TOTAL EXPENDITURE	360,485	213,760	217,944	236,184	8
Government Grants	(175,920)	(183,260)	(183,299)	(183,260)	-
Other Grants, reimbursements and contributions	(8,610)	(6,202)	(3,815)	(6,419)	3
Customer and Client Receipts	(23,207)	(6,594)	(5,751)	(4,881)	(26)
Interest Receivable	-	(28)	- '	(28)	` - '
Recharges to other services	(98,266)	(20,852)	(28,832)	(28,300)	36
TOTAL INCOME	(306,003)	(216,936)	(221,697)	(222,888)	1
NET EXPENDITURE	54,482	(3,176)	(3,753)	13,296	(454)
Contributions to / (from) Reserves	-	-	173	-	(100)
CURRENT BUDGET	53,313		(3,580)		
TOTAL VARIANCE FROM BUDGET- Over/(Under)	1,169		-		

TOP FINANCIAL RISKS 2020/21

- 1. Delivery of savings targets for 2020/21
- 2. Capacity to support change across the organisation

CABINET MEMBER

Councillor Simon Hall	Cabinet Member for Finance & Resources
Councillor Alisa Flemming	Cabinet Member for Children, Young People & Learning
Councillor Hamida Ali	Cabinet Member for Safer Croydon & Communities

DEPARTMENT MANAGEMENT TEAM

NAME	TITLE	TEL. EX.
Jaqueline Harris-Baker	Executive Director of Resources	61848
Neil Williams	Chief Digital Officer	64682
Sarah Warman	Director of Commissioning & Procurement	63138
Sue Moorman	Director of Human Resources	60881
Lisa Taylor	Director of Finance, Investment and Risk and Section 151 Officer	61438
Sean Murphy	Interim Director of Law and Monitoring Officer	62328
Gavin Handford	Director Policy & Partnership	47507

COST	
CENTRE	DIVISION
C1605P	Facilities Management And Support Services
C1610P	Commissioning And Procurement
C1620P	Human Resources
C1625P	Chief Executives Office
C1655P	Resources Directorate
C1665P	Finance Investment And Risk
C1670P	Digital And IT
C1675P	Law And Governance
C1675P	Strategy And Partnerships

MOVEMENT IN SERVICE NET EXPENDITURE

		ORIGINAL	Variations	in Level of	ORIGINAL	
FORECAST		BUDGET	Expenditu	re on (A)	BUDGET	%
2019/20	DIVISION	2019/20	Inflation	Other	2020/21	CHANGE
		(A)	(B)	(C)	(D)	(E)
£000's		£000's	£000's	£000's	£000's	%
(12,897)	Facilities Management And Support Services	(12,491)	114	12,472	95	(101)
3,993	Commissioning And Procurement	4,597	791	1,635	7,023	53
2,901	Human Resources	3,185	95	(704)	2,576	(19)
450	Resources Directorate	(870)	276	(1,122)	(1,716)	97
(2,081)	Finance Investment And Risk	(1,735)	242	3,801	2,308	(233)
444	Digital And IT	496	427	(467)	456	(8)
2,563	Law And Governance	2,554	74	(264)	2,364	(7)
1,047	Strategy And Partnerships	1,088	16	(914)	190	(83)
	-					· ·
- 3,580	TOTAL NET SPEND	(3,176)	2,035	14,437	13,296	(519)

STAFF ESTABLISHMENT NUMBERS

STAFF ESTABLISHMENT NOMBERS				
	OR	RIGINAL	ORIGINAL	CHANGE
DIVISION	BU	JDGET	BUDGET	IN
	20	019/20	2020/21	FTE
	FTE	STAFF	FTE STAFF	FTE STAFF
Facilities Management And Support Services		194.6	179.6	(15.0)
Commissioning And Procurement		152.7	152.8	0.1
Human Resources		83.7	98.6	14.9
Resources Directorate		2.0	8.0	6.0
Finance Investment And Risk		255.1	270.4	15.3
Digital And IT		75.6	130.6	55.0
Law & Governance		70.0	75.5	5.5
Strategy And Partnerships		10.5	15.0	4.5
TOTAL FTE STAFF		844.3	930.5	86.2

STAFF ESTABLISHMENT NUMBERS - REASONS FOR VARIATIONS

Digital and IT - insourcing of services Human Resources - insourcing of payroll

Cooperation	ORIGINAL Variations in Level of ORIGINAL							
DESCRIPTION	FORECAST		BUDGET	Expenditu	ıre on (A)	BUDGET	%	
\$2000's \$2000's \$2000's \$2000's \$2000's \$36,506 \$40,586 1,311 2,554 44,451 44,551 44,751 44,551 44,751 44,551 44,751 44,551 44,751 44,551 44,751 44,551 44,751 44,551 44,751 44,551 44,751 44,551 44,751 44,551 44,751 44,551 44,751 44,551 44,751 44,551 44,751 44,551 44,751 44,55	2019/20	DESCRIPTION	2019/20			2020/21	CHANGE	
36,506			(A)	(B)	(C)	(D)	(E)	
## Premises related expenditure ## 213	£000's			£000's	£000's	£000's	%	
22,829 Supplies and Services 9,948 749 3,179 13,876 18,414 Third Party Payments 23,015 7 (1,276) 21,746 177,977 Transfer Payments 180,162 - (122) 180,040 241 Transport related expenditure 50 - 50 50 1,787 Recharges from other services 73 - (14) 59 258,231 TOTAL EXPENDITURE 254,047 2,067 4,291 260,405 (183,299) Government Grants (183,260) - (183,260) - (183,260) (3,815) Other Grants, reimbursements and contributions (6,202) - (217) (6,419) (5,751) Customer and Client Receipts (6,594) (31) 1,744 (4,881) (11 terest Receivable (28) - (28) (28,832) Recharges to other services (20,852) (1) (7,447) (28,300) (221,697) TOTAL INCOME (216,936) (32) (5,920) (222,888) (221,697) TOTAL INCOME (216,936) (32) (1,720) 2,963 3,580 Intangible Charges 4,683 - (1,720) 2,963 3,580 Intangible Charges - - - - - - - - -				1,311	2,554	44,451	10	
18,414 Third Party Payments 23,015 7 (1,276) 21,746 177,977 Transfer Payments 180,162 - (122) 180,040 241 Transport related expenditure 50 - 50 50 1,787 Recharges from other services 73 - (14) 59 258,231 TOTAL EXPENDITURE 254,047 2,067 4,291 260,405 (183,299) Government Grants (183,260) - (217) (6,419) (5,751) Customer and Client Receipts (6,594) (31) 1,744 (4,881) (1,747) (28,300) (221,697) TOTAL INCOME (216,936) (32) (5,920) (222,888) (28,832) Recharges to other services (20,852) (1) (7,447) (28,300) (221,697) TOTAL INCOME (216,936) (32) (5,920) (222,888) (35,546) Capital Charges 4,683 - (1,720) 2,963 3,580 Intangible Charges 4,683 - (1,720) 2,963 3,580 Intangible Charges 4,683 - (1,720) 2,963 3,580 Intangible Charges - - - 576 (45,546) Caporate support services bought in (45,546) - 17,786 (27,760) (40,287) TOTAL UNCONTROLLABLE COST (40,287) - 16,066 (24,221) (3,753) NET COST OF SERVICE (3,176) 2,035 14,437 13,296 (40,287) TOTAL UNCONTROLLABLE COST - - - - - - - - -				-	, ,		(14)	
177,977 Transfer Payments 180,162 - (122) 180,040 241 Transport related expenditure 50 - 50 50 50 50 50 50				749			39	
241 Transport related expenditure 50 - 50 1,787 Recharges from other services 73 - (14) 59 258,231 TOTAL EXPENDITURE 254,047 2,067 4,291 260,405 (183,299) Government Grants (183,260) - (183,260) (3,815) Other Grants, reimbursements and contributions (6,202) - (217) (6,419) (5,751) Customer and Client Receipts (28) - (28) (28,832) Recharges to other services (20,852) (1) (7,447) (28,300) (221,697) TOTAL INCOME (216,936) (32) (5,920) (222,888) (28,332) RECHARGES 4,663 - (1,720) 2,963 (3,580) Intamistic Receipts 4,683 - - - - - - - - -				7	V 1		(6)	
1,787 Recharges from other services 73				-	(122)		(0)	
258,231 TOTAL EXPENDITURE 254,047 2,067 4,291 260,405				-	-		-	
(183,299) Government Grants (183,260) (183,260) (3,815) Other Grants, reimbursements and contributions (6,202) - (217) (6,419) (5,751) Customer and Client Receipts (6,594) (31) 1,744 (4,881) Interest Receivable (28) (28) (28,832) Recharges to other services (20,852) (1) (7,447) (28,300) (221,697) TOTAL INCOME (216,936) (32) (5,920) (222,888) (32,000) (3	1,787	Recharges from other services	73	-	(14)	59	(19)	
(3,815) Other Grants, reimbursements and contributions (6,202) - (217) (6,419) (5,751) Customer and Client Receipts (6,554) (31) 1,744 (4,881) - Interest Receivable (28) (28) (28,832) Recharges to other services (20,852) (1) (7,447) (28,300) (221,697) TOTAL INCOME (216,936) (32) (5,920) (222,888) (36,534) NET CONTROLLABLE COST (216,936) (32) (5,920) (222,888) (36,534) NET CONTROLLABLE COST (4,683) - (1,720) 2,963 (4,586) (20,685) (20,68	258,231	TOTAL EXPENDITURE	254,047	2,067	4,291	260,405	3	
(5,751) Customer and Client Receipts (6,594) (31) 1,744 (4,881) (28) - (28) - (28) (28,832) Recharges to other services (20,852) (1) (7,447) (28,300) (221,697) TOTAL INCOME (216,936) (32) (5,920) (222,888) (221,697) TOTAL INCOME (216,936) (32) (5,920) (222,888) (36,534) NET CONTROLLABLE COST (37,111) (2,035) (1,629)			(183,260)		-	(183,260)	-	
Interest Receivable (28,832) Recharges to other services (20,852) (1) (7,447) (28,300) (221,697) TOTAL INCOME (216,936) (32) (5,920) (222,888)			(6,202)	-	(217)	(6,419)	3	
(28,832) Recharges to other services (20,852) (1) (7,447) (28,300) (221,697) TOTAL INCOME (216,936) (32) (5,920) (222,888) 36,534 NET CONTROLLABLE COST 37,111 2,035 (1,629) 37,517 1,103 Capital Charges 4,683 - (1,720) 2,963 3,580 Intangible Charges - - - - 576 REFCUS 576 - - 576 (45,546) Corporate support services bought in (45,546) - 17,786 (27,760) (40,287) TOTAL UNCONTROLLABLE COST (40,287) - 16,066 (24,221) (3,753) NET COST OF SERVICE (3,176) 2,035 14,437 13,296 (173 Contributions to / (from) Earmarked Reserves - - - - - - Financing of Capital Expenditure - - - - - - Provision for Repayment of External Loans <td>(5,751)</td> <td>Customer and Client Receipts</td> <td>(6,594)</td> <td>(31)</td> <td>1,744</td> <td></td> <td>(26)</td>	(5,751)	Customer and Client Receipts	(6,594)	(31)	1,744		(26)	
(221,697) TOTAL INCOME (216,936) (32) (5,920) (222,888)	-			-	-	(28)	-	
36,534 NET CONTROLLABLE COST 37,111 2,035 (1,629) 37,517	(28,832)	Recharges to other services	(20,852)	(1)	(7,447)	(28,300)	36	
1,103 Capital Charges 4,683 - (1,720) 2,963 3,580 Intangible Charges - - - 576 KEFCUS 576 - - - 576 (45,546) Corporate support services bought in (45,546) - 17,786 (27,760) (40,287) TOTAL UNCONTROLLABLE COST (40,287) - 16,066 (24,221) (3,753) NET COST OF SERVICE (3,176) 2,035 14,437 13,296 ((221,697)	TOTAL INCOME	(216,936)	(32)	(5,920)	(222,888)	3	
1,103 Capital Charges 4,683 - (1,720) 2,963 3,580 Intangible Charges - - - 576 KEFCUS 576 - - - 576 (45,546) Corporate support services bought in (45,546) - 17,786 (27,760) (40,287) TOTAL UNCONTROLLABLE COST (40,287) - 16,066 (24,221) (3,753) NET COST OF SERVICE (3,176) 2,035 14,437 13,296 (
3,580 Intangible Charges - - - - 576 6 6 6 6 6 6 6 6 6	36,534	NET CONTROLLABLE COST	37,111	2,035	(1,629)	37,517	1	
3,580 Intangible Charges - - - - 576 6 6 6 6 6 6 6 6 6	1 100	Comital Charges	4 600		(4.700)	2.002	(27)	
576 REFCUS 576 - - 576 (45,546) Corporate support services bought in (45,546) - 17,786 (27,760) (40,287) TOTAL UNCONTROLLABLE COST (40,287) - 16,066 (24,221) (3,753) NET COST OF SERVICE (3,176) 2,035 14,437 13,296 (4,683	-	(1,720)	2,963	(37)	
(45,546) Corporate support services bought in (45,546) - 17,786 (27,760) (40,287) TOTAL UNCONTROLLABLE COST (40,287) - 16,066 (24,221) (3,753) NET COST OF SERVICE (3,176) 2,035 14,437 13,296 (173 Contributions to / (from) Earmarked Reserves - <td< td=""><td></td><td></td><td>- 576</td><td>-</td><td>-</td><td>- F76</td><td>n/a</td></td<>			- 576	-	-	- F76	n/a	
(40,287) TOTAL UNCONTROLLABLE COST (40,287) - 16,066 (24,221) (3,753) NET COST OF SERVICE (3,176) 2,035 14,437 13,296 (173 Contributions to / (from) Earmarked Reserves - </td <td></td> <td></td> <td></td> <td>-</td> <td>- 17 786</td> <td></td> <td>(39)</td>				-	- 17 786		(39)	
(3,753) NET COST OF SERVICE (3,176) 2,035 14,437 13,296 (173 Contributions to / (from) Earmarked Reserves						,		
173 Contributions to / (from) Earmarked Reserves - - - -	(40,287)	TOTAL UNCONTROLLABLE COST	(40,287)	-	10,000	(24,221)	(40)	
173 Contributions to / (from) Earmarked Reserves - - - -	(3.753)	NET COST OF SERVICE	(3.176)	2.035	14 437	13.296	(519)	
- Contributions to / (from) Capital Reserves:	(0,:00)		(0,0)	_,000	,	10,200	(0.0)	
- Contributions to / (from) Capital Reserves:	173	Contributions to / (from) Earmarked Reserves	-	-	-	-	n/a	
- Financing of Capital Expenditure	-		-	-	_	-	n/a	
- Provision for Repayment of External Loans	-		-	-	-	-	n/a	
173 TOTAL APPROPRIATIONS	-		-	-	-	-	n/a	
(3,580) TOTAL NET EXPENDITURE (3,176) 2,035 14,437 13,296 (* OTHER VARIATIONS IN LEVEL OF EXPENDITURE £000	-	Contribution to / (from) General Balances	-	-	-	-	n/a	
* OTHER VARIATIONS IN LEVEL OF EXPENDITURE £000	173	TOTAL APPROPRIATIONS	-	-		-	n/a	
* OTHER VARIATIONS IN LEVEL OF EXPENDITURE £000								
	(3,580)	TOTAL NET EXPENDITURE	(3,176)	2,035	14,437	13,296	(519)	
	* OTHER VARIATIONS IN LEVEL OF EXPENDITURE						£000's	
Strategic budget - agreed pressures / service demands 3,	OTHER VA	MATIONS IN LEVEL OF EXPENDITURE					2000 5	
	Strategic budget - agreed pressures / service demands						3,350	
Strategic budget - agreed additional income / savings (3,	(3,719)							
	0.11							
Other resource changes 2,	2,196							
TOTAL OTHER VARIATIONS IN RESOURCE 1,	TOTAL OTH	ER VARIATIONS IN RESOURCE					1,827	

RESOURCES SUPPORT SERVICES

SERVICE DESCRIPTION

Divisional Overview of Services
The division is made up the service areas as below;
To provide a cost effective administrative, business, and management support functions across the Council to support the efficient and effective delivery of Council services.

MOVEMENT IN NET EXPENDITURE

		ORIGINAL	Variations	in Level of	ORIGINAL	
COST		BUDGET	Expendit	ure on (A)	BUDGET	%
CENTRE	SERVICE	2019/20	Inflation	Other	2020/21	CHANGE
		(A)	(B)	(C)	(D)	(E)
		£000's	£000's	£000's	£000's	%
C1624Q	Business Support	5,322	111	(540)	4,893	(8)
C1670Q	Customer Services Directorate	(17,813)	3	17,552	(258)	(99)
	TOTAL NET SPEND	(12,491)	114	17,012	4,635	(137)

STAFF ESTABLISHMENT NUMBERS

	ORIGINAL	ORIGINAL	CHANGE
SERVICE	BUDGET	BUDGET	IN
	2019/20	2020/21	FTE
	FTE STAFF	FTE STAFF	FTE STAFF
Business Support	193.6	179.6	(14.0)
Customer Services Directorate	1.0	-	(1.0)
TOTAL FTE STAFF	194.6	179.6	(15.0)

RESOURCES SUPPORT SERVICES

COST CENTRE: C1605P

		ORIGINAL	Variations		ORIGINAL	
FORECAST		BUDGET	Expenditu	· · · /	BUDGET	%
2019/20	DESCRIPTION	2019/20	Inflation	* Other	2020/21	CHANGE
		(A)	(B)	(C)	(D)	(E)
£000's		£000's	£000's	£000's	£000's	%
	Employees	6,846	114	(894)	6,066	(11)
	Premises related expenditure	-	-	-	-	n/a
121	Supplies and Services	384	-	(11)	373	(3)
-	Third Party Payments	-	-	-	-	n/a
-	Transfer Payments	-	-	-	-	n/a
	Transport related expenditure	10	-	-	10	-
(16)	Recharges from other services	-	-	-	-	n/a
6,604	TOTAL EXPENDITURE	7,240	114	(905)	6,449	(11)
-	Government Grants	-	-	-	-	n/a
-	Other Grants, reimbursements and contributions	-	-	-	-	n/a
(190)	Customer and Client Receipts	(108)	-	-	(108)	_
	Interest Receivable	- '	-	_	` - '	n/a
	Recharges to other services	(1,916)	-	210	(1,706)	(11)
	TOTAL INCOME	(2,024)	-	210	(1,814)	(10)
` ,		` '			, , ,	
4,810	NET CONTROLLABLE COST	5,216	114	(695)	4,635	(11)
	In 11 10 1					
-	Capital Charges	-	-	-	-	n/a
-	Intangible Charges	-	-	-	-	n/a
	REFCUS		-			n/a
(17,707)	Corporate support services bought in	(17,707)	-	13,167	(4,540)	(74)
(17,707)	TOTAL UNCONTROLLABLE COST	(17,707)	-	13,167	(4,540)	(74)
(12,897)	NET COST OF SERVICE	(12,491)	114	12,472	95	(101)
		<u> </u>				
-	Contributions to / (from) Earmarked Reserves	-	-	-	-	n/a
-	Contributions to / (from) Capital Reserves:	-	-	-	-	n/a
-	Financing of Capital Expenditure	-	-	-	-	n/a
-	Provision for Repayment of External Loans	-	-	-	-	n/a
-	Contribution to / (from) General Balances	-	-	-	-	n/a
-	TOTAL APPROPRIATIONS	-	-	-	-	n/a
		 	-			
(12,897)	TOTAL NET EXPENDITURE	(12,491)	114	12,472	95	(101)
					_	
* OTHER VA	ARIATIONS IN LEVEL OF EXPENDITURE		1			£000's
Strategic bud	dget - agreed pressures / service demands					3,350
Strategic bud	dget - agreed additional income / savings					(3,784)
J. L. Cogio but	Agreed additional moonto / ouvings					(0,104)
Other resour	ce changes					17,012
TOTAL OTH	IER VARIATIONS IN RESOURCE					16,578

RESOURCES FACILITIES MANAGEMENT AND SUPPORT SERVICES BUSINESS SUPPORT

COST CENTRE: C1624Q

Comparison Com			ORIGINAL	Variations	in Level of	ORIGINAL		
Colors			1					
E000's	2019/20	DESCRIPTION					CHANGE	
6,487 Employees 6,997 111 (742) 6,066 1 1 1 1 1 1 1 1 1	£000's							
Premises related expenditure 121 Supplies and Services 381 - (8) 373 171		Employees	+				(9)	
Third Party Payments		. ,	-	-	(/	-	n/a	
Transfer Payments			381	-	(8)	373	(2)	
11 Transport related expenditure 10			-	-	-	-	n/a	
(16) Recharges from other services				-	-	-	n/a	
Government Grants			10	-	-	10	- 1-	
Government Grants					-		n/a	
Other Grants, reimbursements and contributions (108) (10			7,088	111	(750)	6,449	(9)	
190 Customer and Client Receipts 108			-	-	-	-	n/a	
Interest Receivable		,	(400)	-	-	(400)	n/a	
(1,498) Recharges to other services (1,658) - 210 (1,448) (1,768) TOTAL INCOME (1,766) - 210 (1,556)			(108)	-	-	(108)	- n/a	
(1,888) TOTAL INCOME			(1.658)		210	(1 448)	(13)	
4,916 NET CONTROLLABLE COST		•					(12)	
Capital Charges Intangible Charges REFCUS Corporate support services bought in TOTAL UNCONTROLLABLE COST 4,916 NET COST OF SERVICE Contributions to / (from) Earmarked Reserves Contributions to / (from) Capital Reserves: Financing of Capital Expenditure Provision for Repayment of External Loans Contribution to / (from) General Balances TOTAL APPROPRIATIONS 4,916 TOTAL APPROPRIATIONS 5,322 111 (540) 4,893 **OTHER VARIATIONS IN LEVEL OF EXPENDITURE Strategic budget - agreed additional income / savings Other resource changes Transfer of Budget to Chief Executives Office (See RED 4.4) Transfer of Budget to Chief Executive Director of Childrens Familes and Education Transfer of Budget to Director of Adult Social Care and All-Age Disability Transfer of Budget to Executive Director of Childrens Familes and Education Transfer of Budget to Executive Director of Collidrens Familes and Education Transfer of Budget to Executive Director of Caleway Transfer of Budget to Executive Director of Gateway Transfer from Facilities Management (see Place RED 7.3)	(1,000)	TOTAL INCOME	(1,700)		210	(1,330)	(12)	
Capital Charges Intangible Charges REFCUS Corporate support services bought in TOTAL UNCONTROLLABLE COST 4,916 NET COST OF SERVICE Contributions to / (from) Earmarked Reserves Contributions to / (from) Capital Reserves: Financing of Capital Expenditure Provision for Repayment of External Loans Contribution to / (from) General Balances TOTAL APPROPRIATIONS 4,916 TOTAL APPROPRIATIONS 5,322 111 (540) 4,893 **OTHER VARIATIONS IN LEVEL OF EXPENDITURE Strategic budget - agreed additional income / savings Other resource changes Transfer of Budget to Chief Executives Office (See RED 4.4) Transfer of Budget to Chief Executive Director of Childrens Familes and Education Transfer of Budget to Director of Adult Social Care and All-Age Disability Transfer of Budget to Executive Director of Childrens Familes and Education Transfer of Budget to Executive Director of Collidrens Familes and Education Transfer of Budget to Executive Director of Caleway Transfer of Budget to Executive Director of Gateway Transfer from Facilities Management (see Place RED 7.3)	1010	NET 00 NET 00 NET 00 OF	5 000		(5.10)		(0)	
Intangible Charges REFCUS Corporate support services bought in TOTAL UNCONTROLLABLE COST 4,916 NET COST OF SERVICE Contributions to / (from) Earmarked Reserves Contributions to / (from) Capital Reserves: Financing of Capital Expenditure Provision for Repayment of External Loans Contribution to / (from) General Balances TOTAL APPROPRIATIONS 4,916 TOTAL NET EXPENDITURE 5,322 1111 (540) 4,893 *OTHER VARIATIONS IN LEVEL OF EXPENDITURE Strategic budget - agreed additional income / savings Other resource changes Transfer of Budget to Piace Directorate Transfer of Budget to Piace Directorate Transfer of Budget to Executive Director of Collideres Families and Education Transfer of Budget to Executive Director of Collideres Families and Education Transfer of Budget to Executive Director of Collideres Families and Education Transfer of Budget to Executive Director of Caleway Transfer of Budget to Executive Director of Gateway Transfer form Facilities Management (see Place RED 7.3) (1)	4,916	NET CONTROLLABLE COST	5,322	111	(540)	4,893	(8)	
Intangible Charges REFCUS Corporate support services bought in TOTAL UNCONTROLLABLE COST 4,916 NET COST OF SERVICE Contributions to / (from) Earmarked Reserves Contributions to / (from) Capital Reserves: Financing of Capital Expenditure Provision for Repayment of External Loans Contribution to / (from) General Balances TOTAL APPROPRIATIONS 4,916 TOTAL NET EXPENDITURE 5,322 1111 (540) 4,893 *OTHER VARIATIONS IN LEVEL OF EXPENDITURE Strategic budget - agreed additional income / savings Other resource changes Transfer of Budget to Piace Directorate Transfer of Budget to Piace Directorate Transfer of Budget to Executive Director of Collideres Families and Education Transfer of Budget to Executive Director of Collideres Families and Education Transfer of Budget to Executive Director of Collideres Families and Education Transfer of Budget to Executive Director of Caleway Transfer of Budget to Executive Director of Gateway Transfer form Facilities Management (see Place RED 7.3) (1)		Canital Charges						
REFCUS Corporate support services bought in TOTAL UNCONTROLLABLE COST 4,916 NET COST OF SERVICE 5,322 1111 (540) 4,893 Contributions to / (from) Earmarked Reserves Contributions to / (from) Capital Reserves: Financing of Capital Expenditure Provision for Repayment of External Loans Contribution to / (from) General Balances TOTAL APPROPRIATIONS 4,916 TOTAL NET EXPENDITURE 5,322 1111 (540) 4,893 *OTHER VARIATIONS IN LEVEL OF EXPENDITURE Strategic budget - agreed pressures / service demands. Strategic budget - agreed additional income / savings Contribution to / Grow Fashing to the factor of Adult Social Care and All-Age Disability Transfer of Budget to Director of Adult Social Care and All-Age Disability Transfer of Budget to Executive Director of Childrens Familes and Education Transfer of Budget to Executive Director of Resources (see RED 4.3) Transfer of Budget to Executive Director of Childrens Familes and Education Transfer of Budget to Executive Director of Childrens Familes and Education Transfer of Budget to Executive Director of Childrens Familes and Education Transfer of Budget to Executive Director of Childrens Familes and Education Transfer of Budget to Executive Director of Cateway Transfer of Budget to Executive Director of Cateway Transfer of Budget to Executive Director of Cateway Transfer of Budget to Executive Director of Cateway Transfer of Budget to Executive Director of Cateway Transfer of Budget to Executive Director of Cateway Transfer from Facilities Management (see Place RED 7.3)			-	-		-	n/a	
- Corporate support services bought in			[-		_	n/a n/a	
### August 1			_	_	_	_	n/a	
4,916 NET COST OF SERVICE 5.322 111 (540) 4,893 - Contributions to / (from) Earmarked Reserves - Contributions to / (from) Capital Reserves: - Financing of Capital Expenditure - Provision for Repayment of External Loans - Contribution to / (from) General Balances - Contribution (from) General Balan			_		_	_	n/a	
- Contributions to / (from) Capital Reserves: - Contributions to / (from) Capital Reserves: - Financing of Capital Expenditure - Provision for Repayment of External Loans - Contribution to / (from) General Balances - TOTAL APPROPRIATIONS - TOTAL APPROPRIATIONS - CONTRIBUTIONS - CONTRIB		TOTAL UNCONTROLLABLE COOT			_	_	11/6	
- Contributions to / (from) Capital Reserves: - Contributions to / (from) Capital Reserves: - Financing of Capital Expenditure - Provision for Repayment of External Loans - Contribution to / (from) General Balances - TOTAL APPROPRIATIONS - TOTAL APPROPRIATIONS - CONTRIBUTIONS - CONTRIB	4.040	NET COST OF SERVICE	5 200	111	(540)	4.000	(0)	
- Contributions to / (from) Capital Reserves: - Financing of Capital Expenditure - Provision for Repayment of External Loans - Contribution to / (from) General Balances - TOTAL APPROPRIATIONS - TOTAL APPROPRIATIONS	4,916	NET COST OF SERVICE	5,322	111	(540)	4,893	(8)	
- Contributions to / (from) Capital Reserves: - Financing of Capital Expenditure - Provision for Repayment of External Loans - Contribution to / (from) General Balances - TOTAL APPROPRIATIONS - TOTAL APPROPRIATIONS		Contributions to / (from) Formarked Bosonyos	1 1				2/0	
- Financing of Capital Expenditure - Provision for Repayment of External Loans - Contribution to / (from) General Balances - TOTAL APPROPRIATIONS		,				_	n/a n/a	
- Provision for Repayment of External Loans - Contribution to / (from) General Balances - TOTAL APPROPRIATIONS			_ [_	n/a	
- Contribution to / (from) General Balances - TOTAL APPROPRIATIONS			_			_	n/a	
TOTAL APPROPRIATIONS 4,916 TOTAL NET EXPENDITURE 5,322 111 (540) 4,893 *OTHER VARIATIONS IN LEVEL OF EXPENDITURE Strategic budget - agreed pressures / service demands. Strategic budget - agreed additional income / savings Other resource changes Transfer of Budget to Chief Executives Office (See RED 4.4) Transfer of Budget to Director of Adult Social Care and All-Age Disability Transfer of Budget to Executive Director of Resources (see RED 4.3) Transfer of Budget to Executive Director of Resources (see RED 4.3) Transfer of Budget to Executive Director of Gateway Transfer of Budget to Executive Director of Gateway Transfer of Budget for Childrens Early Help and Social Care Transfer from Facilities Management (see Place RED 7.3)	_		_			-	n/a	
**OTHER VARIATIONS IN LEVEL OF EXPENDITURE Strategic budget - agreed pressures / service demands Strategic budget - agreed additional income / savings Other resource changes Transfer of Budget to Chief Executives Office (See RED 4.4) Transfer of Budget to Place Directorate Transfer of Budget to Director of Adult Social Care and All-Age Disability Transfer of Budget to Executive Director of Childrens Familes and Education Transfer of Budget to Executive Director of Resources (see RED 4.3) Transfer of Budget to Executive Director of Gateway Transfer of Budget to Childrens Familes and Social Care Transfer of Budget to Executive Director of Gateway Transfer of Budget to Childrens Familes and Social Care Transfer fom Facilities Management (see Place RED 7.3) (1)							n/a	
*OTHER VARIATIONS IN LEVEL OF EXPENDITURE Strategic budget - agreed pressures / service demands. Strategic budget - agreed additional income / savings Other resource changes Transfer of Budget to Chief Executives Office (See RED 4.4) Transfer of Budget to Place Directorate Transfer of Budget to Directorate Transfer of Budget to Executive Director of Adult Social Care and All-Age Disability Transfer of Budget to Executive Director of Resources (see RED 4.3) Transfer of Budget to Executive Director of Gateway Transfer of Budget to Executive Director of Gateway Transfer of Budget from Childrens Early Help and Social Care Transfer from Facilities Management (see Place RED 7.3)	_	TOTAL AFFROFRIATIONS	_		_	-	11/4	
*OTHER VARIATIONS IN LEVEL OF EXPENDITURE Strategic budget - agreed pressures / service demands. Strategic budget - agreed additional income / savings Other resource changes Transfer of Budget to Chief Executives Office (See RED 4.4) Transfer of Budget to Place Directorate Transfer of Budget to Directorate Transfer of Budget to Executive Director of Adult Social Care and All-Age Disability Transfer of Budget to Executive Director of Resources (see RED 4.3) Transfer of Budget to Executive Director of Gateway Transfer of Budget to Executive Director of Gateway Transfer of Budget from Childrens Early Help and Social Care Transfer from Facilities Management (see Place RED 7.3)	4.016	TOTAL NET EVDENDITUDE	5 222	111	(540)	4 902	(8)	
Strategic budget - agreed pressures / service demands Strategic budget - agreed additional income / savings Other resource changes Transfer of Budget to Chief Executives Office (See RED 4.4) Transfer of Budget to Place Directorate Transfer of Budget to Director of Adult Social Care and All-Age Disability Transfer of Budget to Executive Director of Childrens Familes and Education Transfer of Budget to Executive Director of Resources (see RED 4.3) Transfer of Budget to Executive Director of Gateway Transfer of Budget to Executive Director of Gateway Transfer of Budget to Executive Director of Gateway Transfer of Budget to Executive Director of Gateway Transfer of Budget to Executive Director of Sateway Transfer of Budget to Executive Director of Gateway Transfer of Budget to Executive Di	4,916 TOTAL NET EXPENDITURE 5,322 111 (540) 4,893							
Strategic budget - agreed pressures / service demands Strategic budget - agreed additional income / savings Other resource changes Transfer of Budget to Chief Executives Office (See RED 4.4) Transfer of Budget to Place Directorate Transfer of Budget to Director of Adult Social Care and All-Age Disability Transfer of Budget to Executive Director of Childrens Familes and Education Transfer of Budget to Executive Director of Resources (see RED 4.3) Transfer of Budget to Executive Director of Gateway Transfer of Budget to Executive Director of Gateway Transfer of Budget to Executive Director of Gateway Transfer of Budget to Executive Director of Gateway Transfer of Budget to Executive Director of Sateway Transfer of Budget to Executive Director of Gateway Transfer of Budget to Executive Di	* OTHER VA	RIATIONS IN LEVEL OF EXPENDITURE					£000's	
Other resource changes Transfer of Budget to Chief Executives Office (See RED 4.4) Transfer of Budget to Place Directorate Transfer of Budget to Director of Adult Social Care and All-Age Disability Transfer of Budget to Executive Director of Childrens Familes and Education Transfer of Budget to Executive Director of Resources (see RED 4.3) Transfer of Budget to Executive Director of Gateway Transfer of Budget from Childrens Early Help and Social Care Transfer from Facilities Management (see Place RED 7.3) (10)								
Other resource changes Transfer of Budget to Chief Executives Office (See RED 4.4) Transfer of Budget to Place Directorate Transfer of Budget to Director of Adult Social Care and All-Age Disability Transfer of Budget to Executive Director of Childrens Familes and Education Transfer of Budget to Executive Director of Resources (see RED 4.3) Transfer of Budget to Executive Director of Gateway Transfer of Budget from Childrens Early Help and Social Care Transfer from Facilities Management (see Place RED 7.3) (10)								
Other resource changes Transfer of Budget to Chief Executives Office (See RED 4.4) Transfer of Budget to Place Directorate Transfer of Budget to Director of Adult Social Care and All-Age Disability Transfer of Budget to Executive Director of Childrens Familes and Education Transfer of Budget to Executive Director of Resources (see RED 4.3) Transfer of Budget to Executive Director of Gateway Transfer of Budget from Childrens Early Help and Social Care Transfer from Facilities Management (see Place RED 7.3)								
Other resource changes Transfer of Budget to Chief Executives Office (See RED 4.4) Transfer of Budget to Place Directorate Transfer of Budget to Director of Adult Social Care and All-Age Disability Transfer of Budget to Executive Director of Childrens Familes and Education Transfer of Budget to Executive Director of Resources (see RED 4.3) Transfer of Budget to Executive Director of Gateway Transfer of Budget from Childrens Early Help and Social Care Transfer from Facilities Management (see Place RED 7.3)								
Other resource changes Transfer of Budget to Chief Executives Office (See RED 4.4) Transfer of Budget to Place Directorate Transfer of Budget to Director of Adult Social Care and All-Age Disability Transfer of Budget to Executive Director of Childrens Familes and Education Transfer of Budget to Executive Director of Resources (see RED 4.3) Transfer of Budget to Executive Director of Gateway Transfer of Budget from Childrens Early Help and Social Care Transfer from Facilities Management (see Place RED 7.3)								
Other resource changes Transfer of Budget to Chief Executives Office (See RED 4.4) Transfer of Budget to Place Directorate Transfer of Budget to Director of Adult Social Care and All-Age Disability Transfer of Budget to Executive Director of Childrens Familes and Education Transfer of Budget to Executive Director of Resources (see RED 4.3) Transfer of Budget to Executive Director of Gateway Transfer of Budget from Childrens Early Help and Social Care Transfer from Facilities Management (see Place RED 7.3)	Strategic hud	get - agreed additional income / savings					-	
Transfer of Budget to Chief Executives Office (See RED 4.4) Transfer of Budget to Place Directorate Transfer of Budget to Director of Adult Social Care and All-Age Disability Transfer of Budget to Executive Director of Childrens Familes and Education Transfer of Budget to Executive Director of Resources (see RED 4.3) Transfer of Budget to Executive Director of Gateway Transfer of Budget from Childrens Early Help and Social Care Transfer from Facilities Management (see Place RED 7.3) (16)	Strategic bud	get - agreed additional income / savings						
Transfer of Budget to Chief Executives Office (See RED 4.4) Transfer of Budget to Place Directorate Transfer of Budget to Director of Adult Social Care and All-Age Disability Transfer of Budget to Executive Director of Childrens Familes and Education Transfer of Budget to Executive Director of Resources (see RED 4.3) Transfer of Budget to Executive Director of Gateway Transfer of Budget from Childrens Early Help and Social Care Transfer from Facilities Management (see Place RED 7.3) (16)								
Transfer of Budget to Chief Executives Office (See RED 4.4) Transfer of Budget to Place Directorate Transfer of Budget to Director of Adult Social Care and All-Age Disability Transfer of Budget to Executive Director of Childrens Familes and Education Transfer of Budget to Executive Director of Resources (see RED 4.3) Transfer of Budget to Executive Director of Gateway Transfer of Budget from Childrens Early Help and Social Care Transfer from Facilities Management (see Place RED 7.3) (16)					•			
Transfer of Budget to Chief Executives Office (See RED 4.4) Transfer of Budget to Place Directorate Transfer of Budget to Director of Adult Social Care and All-Age Disability Transfer of Budget to Executive Director of Childrens Familes and Education Transfer of Budget to Executive Director of Resources (see RED 4.3) Transfer of Budget to Executive Director of Gateway Transfer of Budget from Childrens Early Help and Social Care Transfer from Facilities Management (see Place RED 7.3) (10								
Transfer of Budget to Chief Executives Office (See RED 4.4) Transfer of Budget to Place Directorate Transfer of Budget to Director of Adult Social Care and All-Age Disability Transfer of Budget to Executive Director of Childrens Familes and Education Transfer of Budget to Executive Director of Resources (see RED 4.3) Transfer of Budget to Executive Director of Gateway Transfer of Budget from Childrens Early Help and Social Care Transfer from Facilities Management (see Place RED 7.3) (10								
Transfer of Budget to Chief Executives Office (See RED 4.4) Transfer of Budget to Place Directorate Transfer of Budget to Director of Adult Social Care and All-Age Disability Transfer of Budget to Executive Director of Childrens Familes and Education Transfer of Budget to Executive Director of Resources (see RED 4.3) Transfer of Budget to Executive Director of Gateway Transfer of Budget from Childrens Early Help and Social Care Transfer from Facilities Management (see Place RED 7.3) (10								
Transfer of Budget to Chief Executives Office (See RED 4.4) Transfer of Budget to Place Directorate Transfer of Budget to Director of Adult Social Care and All-Age Disability Transfer of Budget to Executive Director of Childrens Familes and Education Transfer of Budget to Executive Director of Resources (see RED 4.3) Transfer of Budget to Executive Director of Gateway Transfer of Budget from Childrens Early Help and Social Care Transfer from Facilities Management (see Place RED 7.3) (10								
Transfer of Budget to Chief Executives Office (See RED 4.4) Transfer of Budget to Place Directorate Transfer of Budget to Director of Adult Social Care and All-Age Disability Transfer of Budget to Executive Director of Childrens Familes and Education Transfer of Budget to Executive Director of Resources (see RED 4.3) Transfer of Budget to Executive Director of Gateway Transfer of Budget from Childrens Early Help and Social Care Transfer from Facilities Management (see Place RED 7.3) (10							-	
Transfer of Budget to Place Directorate Transfer of Budget to Director of Adult Social Care and All-Age Disability Transfer of Budget to Executive Director of Childrens Familes and Education Transfer of Budget to Executive Director of Resources (see RED 4.3) (11) Transfer of Budget to Executive Director of Gateway Transfer of Budget from Childrens Early Help and Social Care Transfer from Facilities Management (see Place RED 7.3) (11)								
Transfer of Budget to Director of Adult Social Care and All-Age Disability Transfer of Budget to Executive Director of Childrens Familes and Education Transfer of Budget to Executive Director of Resources (see RED 4.3) Transfer of Budget to Executive Director of Gateway Transfer of Budget from Childrens Early Help and Social Care Transfer from Facilities Management (see Place RED 7.3) (10)							(94)	
Transfer of Budget to Executive Director of Childrens Familes and Education Transfer of Budget to Executive Director of Resources (see RED 4.3) Transfer of Budget to Executive Director of Gateway Transfer of Budget from Childrens Early Help and Social Care Transfer from Facilities Management (see Place RED 7.3) (10)							(271)	
Transfer of Budget to Executive Director of Resources (see RED 4.3) Transfer of Budget to Executive Director of Gateway Transfer of Budget from Childrens Early Help and Social Care Transfer from Facilities Management (see Place RED 7.3) (10)								
Transfer of Budget to Executive Director of Gateway Transfer of Budget from Childrens Early Help and Social Care Transfer from Facilities Management (see Place RED 7.3) (10								
Transfer of Budget from Childrens Early Help and Social Care Transfer from Facilities Management (see Place RED 7.3) (10		•	4.3)				(190 <u>)</u> (58)	
Transfer from Facilities Management (see Place RED 7.3) (10							(<mark>58</mark>) 389	
		, ,					(107)	
(5.							(151)	
(5:								
(5.								
(54								
(5)								
1 University of the Control of the C							(540)	
	-							
TOTAL OTHER VARIATIONS IN RESOURCE (5-	TOTAL OTH	ER VARIATIONS IN RESOURCE					(540)	

RESOURCES FACILITIES MANAGEMENT AND SUPPORT SERVICES CUSTOMER SERVICES DIRECTORATE

COST CENTRE: C1670Q

		ORIGINAL	Variations	in Level of	ORIGINAL	
FORECAST		BUDGET	Expenditu		BUDGET	%
2019/20	DESCRIPTION	2019/20	Inflation	* Other	2020/21	CHANGE
		(A)	(B)	(C)	(D)	(E)
£000's		£000's	£000's	£000's	£000's	%
-	Employees	149	3	(152)	-	(100)
	Premises related expenditure Supplies and Services	3	-	- (3)	-	n/a (100)
	Third Party Payments	3	-	(3)		(100) n/a
	Transfer Payments	_	_	_	_	n/a
	Transport related expenditure	-	-	-	-	n/a
-	Recharges from other services	-	-	-	-	n/a
-	TOTAL EXPENDITURE	152	3	(155)	-	(100)
_	Government Grants	_	-	-	_	n/a
-	Other Grants, reimbursements and contributions	-	-	-	-	n/a
-	Customer and Client Receipts	-	-	-	-	n/a
	Interest Receivable		-	-	-	n/a
	Recharges to other services	(258)	-	-	(258)	-
(106)	TOTAL INCOME	(258)	-	-	(258)	-
(106)	NET CONTROLLABLE COST	(106)	3	(155)	(258)	143
_	Capital Charges		_	_	_ [n/a
_	Intangible Charges	_	-	_	-	n/a
-	REFCUS	-	-	-	-	n/a
	Corporate support services bought in	(17,707)	-	17,707	-	(100)
(17,707)	TOTAL UNCONTROLLABLE COST	(17,707)	-	17,707	-	(100)
·	I					
(17,813)	NET COST OF SERVICE	(17,813)	3	17,552	(258)	(99)
	Contributions to / (from) Earmarked Reserves	-			-	n/a
	Contributions to / (from) Capital Reserves:	-			-	n/a
	Financing of Capital Expenditure	-			-	n/a
	Provision for Repayment of External Loans	-			-	n/a
_	Contribution to / (from) General Balances TOTAL APPROPRIATIONS	-			-	n/a
_	TOTAL APPROPRIATIONS	-	-	-	-	n/a
(17,813)	TOTAL NET EXPENDITURE	(17,813)	3	17,552	(258)	(99)
					· · · · · · · · · · · · · · · · · · ·	00001
	RIATIONS IN LEVEL OF EXPENDITURE get - agreed pressures / service demands					£000's
Strategic bud	iget - agreed pressures / service demands					
					-	
044	14					-
Strategic bud	lget - agreed additional income / savings					
Other resource	ce changes					-
	udget to Facilities Management (See Place RED 7.3	3)				(155)
	Corporate Services bought in Income	•				17,707
					-	17,552
						11,002
TOTAL OTH	ER VARIATIONS IN RESOURCE					17,552

RESOURCES COMMISSIONING AND PROCUREMENT

SERVICE DESCRIPTION

The Commissioning and Procurement Division is a hub of corporate, enabling, operational and commercial services including:

- Being the professional lead for commissioning, procurement and contract management driving excellence in what we do across the organisation
- Leading the procurement governance, including compliance with procurement regulations and ensuring value for money on commissioned spend
- Leading the commissioning of services, including children and adults services
- Delivering a strong brokerage, placements and contract management function, with an emphasis on improving quality and delivering value for money.
- Leading integrated commissioning with partners
- Supporting the identification and assessment of need, through the provision of qualitative and quantitative data and information including the maintenance of the Council's observatory
- Leading the council's performance function
- Delivering a strong insight function which supports the organisation to make informed decisions
- Put in place performance analysis and improvement frameworks to drive service quality and accountability, including robust contract

MOVEMENT IN NET EXPENDITURE

		ORIGINAL	Variations	in Level of	ORIGINAL	
COST		BUDGET	Expenditu	re on (A)	BUDGET	%
CENTRE	SERVICE	2019/20	Inflation	Other	2020/21	CHANGE
		(A)	(B)	(C)	(D)	(E)
		£000's	£000's	£000's	£000's	%
C1282Q	Children And Maternity Integrated Commissioning	790	1	1,132	1,922	143
C1462Q	Older People Commissioning And Brokerage Staffing	1,145	=	(104)	1,041	(9)
C1626Q	C & P Directorate	(5,547)	449	909	(4,189)	(24)
C1672Q	C & P Performance And Insight	1,264	106	(185)	1,185	(6)
C1674Q	C & P Corporate	734	-	298	1,032	41
C1676Q	C & P Place And Resources	1,170	150	66	1,386	18
C1680Q	C & P Children Families And Learning	581	19	-	600	3
C1682Q	C & P Adults Health And Housing	4,460	67	(481)	4,046	(9)
				, ,		
	TOTAL NET SPEND	4,597	791	1,635	7,023	53

STAFF ESTABLISHMENT NUMBERS

STAFF ESTABLISHMENT NUMBERS			
	ORIGINAL	ORIGINAL	CHANGE
	BUDGET	BUDGET	IN
SERVICE	2019/20	2020/21	FTE
	FTE STAFF	FTE STAFF	FTE STAFF
Children And Maternity Integrated Commissioning	2.8	2.8	-
Older People Commissioning And Brokerage Staffing	31.6	31.6	0.1
C & P Directorate	1.0	1.0	-
C & P Performance And Insight	29.5	29.5	-
C & P Corporate	10.0	10.0	-
C & P Place And Resources	27.0	27.0	-
C & P Children Families And Learning	29.4	29.4	0.0
C & P Adults Health And Housing	21.5	21.5	-
TOTAL FTE STAFF	152.7	152.8	0.1

DIVISION SUBJECTIVE SUMMARY

RESOURCES COMMISSIONING AND PROCUREMENT

COST CENTRE: C1610P

£000's 8,150 252 (3,030) 16,884	Employees Premises related expenditure Supplies and Services Third Party Payments Transfer Payments	BUDGET 2019/20 (A) £000's 12,002 165 (2,953) 13,340	Expenditu Inflation (B) £000's 641 - 150	* Other (C) £000's 185	BUDGET 2020/21 (D) £000's 12,828 165	% CHANGE (E) %
£000's 8,150 252 (3,030) 16,884	Employees Premises related expenditure Supplies and Services Third Party Payments Transfer Payments	(A) £000's 12,002 165 (2,953)	(B) £000's 641	(C) £000's	(D) £000's 12,828	(E) %
8,150 252 (3,030) 16,884	Premises related expenditure Supplies and Services Third Party Payments Transfer Payments	£000's 12,002 165 (2,953)	£000's 641	£000's	£000's 12,828	%
8,150 252 (3,030) 16,884	Premises related expenditure Supplies and Services Third Party Payments Transfer Payments	12,002 165 (2,953)	641 -		12,828	
252 (3,030) 16,884	Premises related expenditure Supplies and Services Third Party Payments Transfer Payments	165 (2,953)	-	185 -	,	7
(3,030) 16,884 -	Supplies and Services Third Party Payments Transfer Payments	(2,953)	- 150	-	165	
16,884 -	Third Party Payments Transfer Payments		150			-
-	Transfer Payments	13.340		(47)	(2,850)	(3)
		- ,	-	-	13,340	-
208		-	-	-	-	n/a
	Transport related expenditure	4	-	-	4	-
854	Recharges from other services	15	-	-	15	-
23,318	TOTAL EXPENDITURE	22,573	791	138	23,502	4
(3,317)	Government Grants	(3,595)	-	_	(3,595)	-
	Other Grants, reimbursements and contributions	(340)	-	-	(340)	-
(368)	Customer and Client Receipts	(520)	-	-	(520)	-
	Interest Receivable	(28)	-	-	(28)	-
(11,046)	Recharges to other services	(9,139)	-	(681)	(9,820)	7
(14,943)	TOTAL INCOME	(13,622)	-	(681)	(14,303)	5
8,375	NET CONTROLLABLE COST	8,951	791	(543)	9,199	3
1 103	Capital Charges	1,103		194	1,297	18
	Intangible Charges	1,103	-	194	1,297	n/a
	REFCUS	-	-	-	-	n/a
	Corporate support services bought in	(5,457)	-	1,984	(3,473)	(36)
, ,	• • • • • • • • • • • • • • • • • • • •	, ,			, , ,	(/
(4,354)	TOTAL UNCONTROLLABLE COST	(4,354)	-	2,178	(2,176)	(50)
4,021	NET COST OF SERVICE	4,597	791	1,635	7,023	53
	Contributions to / (from) Earmarked Reserves	-	-	-	-	n/a
-	Contributions to / (from) Capital Reserves:	-	-	-	-	n/a
-	Financing of Capital Expenditure	-	-	-	-	n/a
-	Provision for Repayment of External Loans	-	-	-	-	n/a
-	Contribution to / (from) General Balances	-	-	-	-	n/a
(28)	TOTAL APPROPRIATIONS	-	-	-	-	n/a
3 003	TOTAL NET EXPENDITURE	4,597	791	1,635	7,023	53

RESOURCES COMMISSIONING AND PROCUREMENT CHILDREN AND MATERNITY INTEGRATED COMMISSIONING

COST CENTRE: C1282Q

FORECAST		ORIGINAL	Variations	in Level of	ORIGINAL	
		BUDGET		ire on (A)	BUDGET	%
2019/20	DESCRIPTION	2019/20	Inflation	* Other	2020/21	CHANGE
ļ		(A)	(B)	(C)	(D)	(E)
£000's		£000's	£000's	£000's	£000's	%
940	Employees	199	-	-	199	-
	Premises related expenditure	-	-	-	_	n/a
	Supplies and Services	5	-	-	5	-
9,082	Third Party Payments Transfer Payments	7,473	-	-	7,473	- n/a
	Transport related expenditure		-	-	_ [n/a n/a
	Recharges from other services		_	_	_	n/a
	TOTAL EXPENDITURE	7,677	_	_	7,677	-
,		·			7,077	
	Government Grants Other Grants, reimbursements and contributions	-	-	-	-	n/a
	Customer and Client Receipts	(54)	-	-	(54)	n/a
	Interest Receivable	(34)	-	-	(54)	n/a
	Recharges to other services	(6,833)	_	_	(6,833)	-
	TOTAL INCOME	(6,887)	_	_	(6,887)	-
(9,223)	TOTAL INCOME	(0,007)	-		(0,007)	
799	NET CONTROLLABLE COST	790	-	-	790	-
	Capital Charges					n/a
	Intangible Charges] _ [[n/a
	REFCUS	-			_	n/a
	Corporate support services bought in	-		1,132	1,132	n/a
-	TOTAL UNCONTROLLABLE COST	-	-	1,132	1,132	n/a
799	NET COST OF SERVICE	790	-	1,132	1,922	143
	Contributions to / (from) Earmarked Reserves	-			-	n/a
	Contributions to / (from) Capital Reserves:	-			-	n/a
ļ	Financing of Capital Expenditure	-			-	n/a
	Provision for Repayment of External Loans	-			-	n/a
	Contribution to / (from) General Balances	-			-	n/a
-	TOTAL APPROPRIATIONS	-	-	-	-	n/a
799	TOTAL NET EXPENDITURE	790	-	1,132	1,922	143
* OTHER VA	RIATIONS IN LEVEL OF EXPENDITURE				Ī	£000's
	get - agreed pressures / service demands					20003
						
Strategic bud	get - agreed additional income / savings					-
Strategic bud	get - agreed additional income / savings					-
Strategic bud	get - agreed additional income / savings					-
Strategic bud	get - agreed additional income / savings					
Strategic bud	get - agreed additional income / savings					
Strategic bud	get - agreed additional income / savings				,	<u>-</u>
Strategic bud	get - agreed additional income / savings				•	<u>.</u>
Strategic bud	get - agreed additional income / savings					-
						-
Other resource	ce changes					-
Other resourc						- 1,132
Other resource	ce changes					
Other resource	ce changes					
Other resource	ce changes					1,132
Other resource	ce changes					1,132
Other resource	ce changes					1,132

RESOURCES COMMISSIONING AND PROCUREMENT OLDER PEOPLE COMMISSIONING AND BROKERAGE STAFFING

COST CENTRE: C1462Q

FORECAST		ORIGINAL BUDGET	Expendit	in Level of ure on (A)	ORIGINAL BUDGET	%
2019/20	DESCRIPTION	2019/20	Inflation	* Other	2020/21	CHANGE
£000's		(A) £000's	(B) £000's	(C) £000's	(D) £000's	(E) %
	Employees	1,289	-	(104)	1,185	(8)
	Premises related expenditure	-	-	-	-	n/a
	Supplies and Services	1	-	-	1	-
	Third Party Payments Transfer Payments	2	-	_	2	n/a
	Transport related expenditure	3	_	_	3	- 11/a
	Recharges from other services	-	-	-	-	n/a
1,076	TOTAL EXPENDITURE	1,295	-	(104)	1,191	(8)
	Government Grants	-	-	-	-	n/a
	Other Grants, reimbursements and contributions	(115)	-	-	(115)	-
	Customer and Client Receipts Interest Receivable	-	-	-	-	n/a
	Recharges to other services	(35)	-	-	(35)	n/a -
` '	TOTAL INCOME	(150)	_	_	(150)	-
(00)		(100)			(100)	
1,041	NET CONTROLLABLE COST	1,145	-	(104)	1,041	(9)
- 1	Capital Charges	_			_	n/a
-	Intangible Charges	-			-	n/a
	REFCUS	-			-	n/a
	Corporate support services bought in	-			-	n/a
-	TOTAL UNCONTROLLABLE COST	-	-	-	-	n/a
1 0/1	NET COST OF SERVICE	1,145		(104)	1,041	(0)
1,041	NET COST OF SERVICE	1,145	-	(104)	1,041	(9)
-	Contributions to / (from) Earmarked Reserves	-			-	n/a
-	Contributions to / (from) Capital Reserves:	-			-	n/a
-	Financing of Capital Expenditure	-			-	n/a
-	Provision for Repayment of External Loans Contribution to / (from) General Balances	-			-	n/a n/a
	TOTAL APPROPRIATIONS	_		_	_	n/a
	TOTAL AT NOT MATIONS					11/4
1,041	TOTAL NET EXPENDITURE	1,145	=	(104)	1,041	(9)
* OTHER VA	RIATIONS IN LEVEL OF EXPENDITURE				İ	£000's
	get - agreed pressures / service demands					20003
Strategic had	get - agreed additional income / savings					-
Strategic budget - agreed additional income / Savings						
Other recours	ce changes					
Other resource changes						
Transfer of po	osts within C&P to Directorate RED 2.5					(104)
						(104)
						/
TOTAL OTH	ER VARIATIONS IN RESOURCE					(104)

RESOURCES COMMISSIONING AND PROCUREMENT C & P DIRECTORATE

COST CENTRE: C1626Q

FORFOAGT		ORIGINAL	Variations		ORIGINAL	0/
FORECAST 2019/20	DESCRIPTION	BUDGET 2019/20	Expenditu Inflation	* Other	2020/21	% CHANGE
		(A)	(B)	(C)	(D)	(E)
£000's	E .	£000's	£000's	£000's	£000's	%
	Employees Premises related expenditure	246	449	104	799	225 n/a
	Supplies and Services	52	-	(47)	5	(90)
-	Third Party Payments	-	-	-	-	n/a
	Transfer Payments	-	-	-	-	n/a
	Transport related expenditure Recharges from other services	15	-	-	15	n/a -
	TOTAL EXPENDITURE	313	449	57	819	162
1	Government Grants	-			-	n/a
	Other Grants, reimbursements and contributions Customer and Client Receipts	(403)			(403)	n/a -
` '	Interest Receivable	(403)			(403)	n/a
(150)	Recharges to other services	-			-	n/a
(426)	TOTAL INCOME	(403)	=	-	(403)	-
(90)	NET CONTROLLABLE COST	(90)	449	57	416	(562)
. ,		` /				, ,
	Capital Charges	-			-	n/a
	Intangible Charges REFCUS	-			-	n/a n/a
	Corporate support services bought in	(5,457)	-	852	(4,605)	(16)
	TOTAL UNCONTROLLABLE COST	(5,457)	-	852	(4,605)	(16)
					1	
(5,547)	NET COST OF SERVICE	(5,547)	449	909	(4,189)	(24)
	Contributions to / (from) Earmarked Reserves	_ [_	n/a
	Contributions to / (from) Capital Reserves:	_			-	n/a
	Financing of Capital Expenditure	-			-	n/a
	Provision for Repayment of External Loans Contribution to / (from) General Balances	=			-	n/a
	TOTAL APPROPRIATIONS	-			-	n/a n/a
	TOTAL ALTROPRIATIONS	_			_	11/a
(5,547)	TOTAL NET EXPENDITURE	(5,547)	449	909	(4,189)	(24)
* OTHER VA	RIATIONS IN LEVEL OF EXPENDITURE				[£000's
	get - agreed pressures / service demands					£000 S
- 1						
						-
	get - agreed additional income / savings					(60)
Effective Corp	services reduction					(69) (41)
Сарриос ана	SOLVIOSO FORMACION					(11)
						(110)
Other resource	<u>ce changes</u> aining budget from Resources Directorate RED 4.3					63
	alary budget from within C&P RED 2.4					104
	· ·					
						167
TOTAL OTH	ER VARIATIONS IN RESOURCE					57
.O.ALOIN	LI WALKETONO IN ILLOUDINGE					31

RESOURCES COMMISSIONING AND PROCUREMENT C & P PERFORMANCE AND INSIGHT

COST CENTRE: C1672Q

FORECAST 2019/20 DESCRIPTION BUDGET Expenditure on (A) BUDGET 2019/20 Inflation * Other (A) (B) (C) (D) \$\\ \text{£000's} \\ \text{2016 Employees}	L
(A) (B) (C) (D) £000's £000's £000's £000's	
£000's £000's £000's £000's £000's	CHANGE (E)
	(L) %
2,046 Employees 1,540 106 (185) 1,4 0	
1 Premises related expenditure	- n/a
	-
- Third Party Payments	- n/a
- Transfer Payments Transport related expenditure	- n/a
- Transport related experiature	- n/a - n/a
1,897 TOTAL EXPENDITURE 1,594 106 (185) 1,5°	
- Government Grants - Other Grants, reimbursements and contributions -	- n/a - n/a
- Customer and Client Receipts -	- n/a
- Interest Receivable -	- n/a
(633) Recharges to other services (330) (330)	0)
(633) TOTAL INCOME (330) (330)	0) -
1,264 NET CONTROLLABLE COST 1,264 106 (185) 1,18	5 (6)
- Capital Charges -	- n/a
- Intangible Charges	- n/a
- REFCUS - Corporate curport convices bought in	- n/a
- Corporate support services bought in TOTAL UNCONTROLLABLE COST	- n/a
- TOTAL UNCONTROLLABLE COST	- n/a
1,264 NET COST OF SERVICE 1,264 106 (185) 1,18	E (6)
1,204 NET COST OF SERVICE 1,204 100 (103) 1,10	5 (6)
Contributions to / (from) Earmarked Reserves -	- n/a
Contributions to / (from) Capital Reserves:	- n/a
Financing of Capital Expenditure -	- n/a
Provision for Repayment of External Loans -	- n/a
Contribution to / (from) General Balances -	- n/a
- TOTAL APPROPRIATIONS	- n/a
1,264 TOTAL NET EXPENDITURE 1,264 106 (185) 1,18	(6)
* OTHER VARIATIONS IN LEVEL OF EXPENDITURE	£000's
Strategic budget - agreed pressures / service demands	20003
Strategic budget - agreed additional income / savings	-
Reshape business improvement function in C&P	(185)
	(= =)
	(185)
	(130)
Other resource changes	1
Other resource changes	
Other resource changes TOTAL OTHER VARIATIONS IN RESOURCE	(185)

RESOURCES COMMISSIONING AND PROCUREMENT C & P CORPORATE

COST CENTRE: C1674Q

FORECAST 2019/20 DESCRIPTION 2019/20 Inflation (C) CHANK (E) (C) (ORIGINAL	Variations	in Level of	ORIGINAL	
2019/20	FORECAST						%
Section Sect	2019/20	DESCRIPTION		Inflation	* Other		CHANGE
888	000010			` '			. ,
Premises related expenditure		Employees		-			47
- Third Party Payments - Transport related expenditure - Transport related expenditure - Transport related expenditure - Transport related expenditure - Transport related expenditure - Transport related expenditure - Total Expenditure	-	Premises related expenditure	-	-	-	-	n/a
- Transfer Payments - Transport related expenditure - 16 Recharges from other services - 1,339 TOTAL EXPENDITURE - 298 1,225 - 30 Government Grants - 31 Other Grants, reimbursments and contributions - 4 Other Grants, reimbursments and contributions - 5 Outsomer and Client Receipts - 6 Interest Receivable - 7 Interest Receivable - 8 Interest Receivable - 8 Interest Receivable - 9 Interest				-	-		-
Transport related expenditure			185	-	-	185	- n/a
16 Recharges from other services - - - - - -			_	-	-	-	n/a
- Government Grants - Other Grants, reimbursements and contributions - Customer and Client Receipts - Interest Receivable			-	-	-	-	n/a
- Other Grants, reimbursements and contributions - Customer and Client Receipts - Interest Receivable (8005) Recharges to other services (193) (193) (805) TOTAL INCOME - Capital Charges - Intangible Charges - Intangible Charges - Intangible Charges - Intangible Charges - Corporate support services bought in - TOTAL UNCONTROLLABLE COST - TOTAL UNCONTROLLAB	1,339	TOTAL EXPENDITURE	927	-	298	1,225	32
Customer and Client Receipts			-			-	n/a
Interest Receivable		· · · · · · · · · · · · · · · · · · ·	-			-	n/a
(605) Recharges to other services (193) -		•	-			-	n/a n/a
T34 NET CONTROLLABLE COST T34 - 298 1,032			(193)	-	-	(193)	-
- Capital Charges - Intangible Charges - REFCUS - Corporate support services bought in - TOTAL UNCONTROLLABLE COST 734 NET COST OF SERVICE 734 NET COST OF SERVICE 734 Contributions to / (from) Earmarked Reserves - Contributions to / (from) Capital Reserves: - Financing of Capital Expenditure - Provision for Repayment of External Loans - Contribution to / (from) General Balances - TOTAL APPROPRIATIONS 734 TOTAL NET EXPENDITURE 734 TOTAL NET EXPENDITURE Strategic budget - agreed pressures / service demands Strategic budget - agreed additional income / savings Effective Corporate Centre - establish a Central Buying Team			(193)	=	-	(193)	=
- Capital Charges - Intangible Charges - REFCUS - Corporate support services bought in - TOTAL UNCONTROLLABLE COST 734 NET COST OF SERVICE 734 NET COST OF SERVICE 734 Contributions to / (from) Earmarked Reserves - Contributions to / (from) Capital Reserves: - Financing of Capital Expenditure - Provision for Repayment of External Loans - Contribution to / (from) General Balances - TOTAL APPROPRIATIONS 734 TOTAL NET EXPENDITURE 734 TOTAL NET EXPENDITURE Strategic budget - agreed pressures / service demands Strategic budget - agreed additional income / savings Effective Corporate Centre - establish a Central Buying Team			1				
- Intangible Charges - REFCUS - Corporate support services bought in - TOTAL UNCONTROLLABLE COST - TOTAL UNCONTROLLABLE COST - TOTAL UNCONTROLLABLE COST - TOTAL UNCONTROLLABLE COST - TOTAL UNCONTROLLABLE COST - TOTAL UNCONTROLLABLE COST - TOTAL COST OF SERVICE Ref Cost	734	NET CONTROLLABLE COST	734	-	298	1,032	41
- Intangible Charges - REFCUS - Corporate support services bought in - TOTAL UNCONTROLLABLE COST - TOTAL UNCONTROLLABLE COST - TOTAL UNCONTROLLABLE COST - TOTAL UNCONTROLLABLE COST - TOTAL UNCONTROLLABLE COST - TOTAL UNCONTROLLABLE COST - TOTAL COST OF SERVICE Ref Cost	_	Capital Charges	_ [_	n/a
- Corporate support services bought in			-			-	n/a
TOTAL UNCONTROLLABLE COST	-	REFCUS	-			-	n/a
Total Net Cost of Service Total Net Cost of Service Total Net Cost of Service Total Net Expenditure Total Net Expend			-	-	-	-	n/a
Contributions to / (from) Earmarked Reserves Contributions to / (from) Capital Reserves: Financing of Capital Expenditure Provision for Repayment of External Loans Contribution to / (from) General Balances TOTAL APPROPRIATIONS TOTAL NET EXPENDITURE * OTHER VARIATIONS IN LEVEL OF EXPENDITURE Strategic budget - agreed pressures / service demands Strategic budget - agreed additional income / savings Effective Corporate Centre - establish a Central Buying Team	-	TOTAL UNCONTROLLABLE COST	-	-	-	-	n/a
Contributions to / (from) Earmarked Reserves Contributions to / (from) Capital Reserves: Financing of Capital Expenditure Provision for Repayment of External Loans Contribution to / (from) General Balances TOTAL APPROPRIATIONS TOTAL NET EXPENDITURE * OTHER VARIATIONS IN LEVEL OF EXPENDITURE Strategic budget - agreed pressures / service demands Strategic budget - agreed additional income / savings Effective Corporate Centre - establish a Central Buying Team	734	NET COST OF SERVICE	734		298	1 032	41
Contributions to / (from) Capital Reserves: Financing of Capital Expenditure Provision for Repayment of External Loans Contribution to / (from) General Balances - TOTAL APPROPRIATIONS - TOTAL APPROPRIATIONS - TOTAL NET EXPENDITURE * OTHER VARIATIONS IN LEVEL OF EXPENDITURE Strategic budget - agreed pressures / service demands Strategic budget - agreed additional income / savings Effective Corporate Centre - establish a Central Buying Team	704	NET GOOT OF GERVIOL	704		200	1,002	71
Financing of Capital Expenditure Provision for Repayment of External Loans Contribution to / (from) General Balances - TOTAL APPROPRIATIONS			-			-	n/a
Provision for Repayment of External Loans Contribution to / (from) General Balances TOTAL APPROPRIATIONS TOTAL APPROPRIATIONS TOTAL NET EXPENDITURE *OTHER VARIATIONS IN LEVEL OF EXPENDITURE Strategic budget - agreed pressures / service demands Strategic budget - agreed additional income / savings Effective Corporate Centre - establish a Central Buying Team			-			-	n/a
Contribution to / (from) General Balances - TOTAL APPROPRIATIONS			-			-	n/a n/a
TOTAL APPROPRIATIONS			-			-	n/a
* OTHER VARIATIONS IN LEVEL OF EXPENDITURE Strategic budget - agreed pressures / service demands Strategic budget - agreed additional income / savings Effective Corporate Centre - establish a Central Buying Team 2	=		-	-	-	-	n/a
* OTHER VARIATIONS IN LEVEL OF EXPENDITURE Strategic budget - agreed pressures / service demands Strategic budget - agreed additional income / savings Effective Corporate Centre - establish a Central Buying Team 2			1				
Strategic budget - agreed pressures / service demands Strategic budget - agreed additional income / savings Effective Corporate Centre - establish a Central Buying Team	734	TOTAL NET EXPENDITURE	734	-	298	1,032	41
Strategic budget - agreed pressures / service demands Strategic budget - agreed additional income / savings Effective Corporate Centre - establish a Central Buying Team	* OTHER VA	RIATIONS IN LEVEL OF EXPENDITURE				İ	£000's
Effective Corporate Centre - establish a Central Buying Team							20000
Effective Corporate Centre - establish a Central Buying Team							
Effective Corporate Centre - establish a Central Buying Team							
Effective Corporate Centre - establish a Central Buying Team							
Effective Corporate Centre - establish a Central Buying Team							-
							298
	Ellective Corp	porate Certife - establish a Certifal Buying Team					290
<u> </u>							
Other resource changes							298
	Other resource	<u>ce changes</u>					
							_
<u> </u>							
							-
TOTAL OTHER VARIATIONS IN RESOURCE	TOTAL OTH	ER VARIATIONS IN RESOURCE					298

RESOURCES COMMISSIONING AND PROCUREMENT C & P PLACE AND RESOURCES

COST CENTRE: C1676Q

FORECAST BUDGET Expenditure on (A) 2010/20 DESCRIPTION 2010/20 Inflation * Other	ORIGINAL					
	BUDGET	%				
2019/20 DESCRIPTION 2019/20 Inflation * Other	2020/21	CHANGE				
(A) (B) (C) £000's £000's £000's	(D) £000's	(E) %				
1,320 Employees 1,536 - 72	1,608	5				
243 Premises related expenditure 165	165	-				
(3,810) Supplies and Services (3,469) 150 - 5,608 Third Party Payments 5,608	(3,319) 5,608	(4)				
- Transfer Payments	3,000	n/a				
1 Transport related expenditure 1	1	-				
370 Recharges from other services	-	n/a				
3,732 TOTAL EXPENDITURE 3,841 150 72	4,063	6				
(2,869) Government Grants - Other Grants, reimbursements and contributions - (2,869)	(2,869)	n/a				
(63) Customer and Client Receipts (63)	(63)	-				
- Interest Receivable (28)	(28)	-				
(733) Recharges to other services (814) - (200) (3,665) TOTAL INCOME (3,774) - (200)		25 5				
(3,665) TOTAL INCOME (3,774) - (200)	(3,974)	5				
67 NET CONTROLLABLE COST 67 150 (128)	89	33				
1,103 Capital Charges 1,103 - 194	1,297	18				
- Intangible Charges REFCUS	_	n/a n/a				
- Corporate support services bought in	-	n/a				
1,103 TOTAL UNCONTROLLABLE COST 1,103 - 194	1,297	18				
1,170 NET COST OF SERVICE 1,170 150 66	1,386	18				
(28) Contributions to / (from) Earmarked Reserves -	_	n/a				
Contributions to / (from) Capital Reserves:	-	n/a				
Financing of Capital Expenditure - Provision for Repayment of External Loans -	-	n/a n/a				
Contribution to / (from) General Balances	-	n/a				
(28) TOTAL APPROPRIATIONS	-	n/a				
1,142 TOTAL NET EXPENDITURE 1,170 150 66	1,386	18				
* OTHER VARIATIONS IN LEVEL OF EXPENDITURE		£000's				
Strategic budget - agreed pressures / service demands						
Strategic budget - agreed additional income / savings		-				
Oracogio baagot - agrood additional incomo / savings						
Other resource changes						
Transfer of staffing from Place Department - reference PL2.13						
Increase in capital charges associated with Caring 4 Croydon care homes Change to levels of estimated charges to other funds		194 (200)				
onango to revelo di commutou difungos to ombi funus		(200)				
		66				
TOTAL OTHER VARIATIONS IN RESOURCE						
TOTAL OTHER VARIATIONS IN RESOURCE						

RESOURCES COMMISSIONING AND PROCUREMENT C & P CHILDREN FAMILIES AND LEARNING

COST CEN	NTRE: C1680Q					
		ORIGINAL	Variations	in I evel of	ORIGINAL	
FORECAST		BUDGET	Expenditu		BUDGET	%
2019/20	DESCRIPTION	2019/20	Inflation	* Other	2020/21	CHANGE
00001		(A)	(B)	(C)	(D)	(E)
£000's	Employoos	£000's 1,351	£000's	£000's	£000's	<u>%</u>
900	Employees Premises related expenditure	1,351	19	_	1,370	n/a
169	Supplies and Services	294	_	_	294	-
	Third Party Payments	72	-	_	72	-
-	Transfer Payments	-	-	=	-	n/a
-	Transport related expenditure	-	-	-	-	n/a
	Recharges from other services	-	-	-	-	n/a
	TOTAL EXPENDITURE	1,717	19	-	1,736	1
,	Government Grants	(726)		-	(726)	-
(100)	Other Grants, reimbursements and contributions	(225)	-	-	(225)	-,
-	Customer and Client Receipts		-	-	-	n/a
(82)	Interest Receivable Recharges to other services	(185)	-	-	(185)	n/a -
	TOTAL INCOME	(1,136)			(1,136)	<u> </u>
(030)	TOTAL INCOME	(1,130)			(1,130)	
581	NET CONTROLLABLE COST	581	19	-	600	3
-	Capital Charges	- 1			_	n/a
-	Intangible Charges	-			-	n/a
-	REFCUS	-			-	n/a
-	Corporate support services bought in	-	-	-	-	n/a
-	TOTAL UNCONTROLLABLE COST	-	-	-	-	n/a
581	NET COST OF SERVICE	581	19	-	600	3
	Contributions to / (from) Earmarked Reserves	<u> </u>				n/o
-	Contributions to / (from) Capital Reserves:				_ [n/a n/a
-	Financing of Capital Expenditure	_			_	n/a
-	Provision for Repayment of External Loans	-			-	n/a
-	Contribution to / (from) General Balances	-			-	n/a
-	TOTAL APPROPRIATIONS	-	-	-	-	n/a
581	TOTAL NET EXPENDITURE	581	19	-	600	3
* OTHER VA	RIATIONS IN LEVEL OF EXPENDITURE				[£000's
Strategic bud	lget - agreed pressures / service demands					
Strategic bud	lget - agreed additional income / savings					
Other resour	ce changes				-	-
Caron resour	oo onangoo					
						-
					ł	-
TOTAL OTH	ER VARIATIONS IN RESOURCE					-
OTAL OTA	EN VARIATIONS IN RESOURCE					

RESOURCES COMMISSIONING AND PROCUREMENT C & P ADULTS HEALTH AND HOUSING

COST CENTRE: C1682Q

COST CEN	NTRE: C1682Q					
		ORIGINAL	Variations	in Level of	ORIGINAL	
FORECAST		BUDGET		ure on (A)	BUDGET	%
2019/20	DESCRIPTION	2019/20	Inflation	* Other	2020/21	CHANGE
£000's		(A) £000's	(B) £000's	(C) £000's	(D) £000's	(E) %
	Employees	5,208	67	-	5,275	1
-	Premises related expenditure	-	-	-	-	n/a
	Supplies and Services	1	-	-	1	-
2,134	Third Party Payments	-	-	-	-	n/a
-	Transfer Payments Transport related expenditure		-	-	_	n/a n/a
598	Recharges from other services	-	_	_	_	n/a
	TOTAL EXPENDITURE	5,209	67	ı	5,276	1
-	Government Grants	_			-	n/a
-	Other Grants, reimbursements and contributions	-			-	n/a
=	Customer and Client Receipts	-			-	n/a
- 274	Interest Receivable Recharges to other services	(749)		(481)	(1,230)	n/a
	TOTAL INCOME	(749)	-	(481)	(1,230)	64 64
214	TOTAL INCOME	(149)		(401)	(1,230)	04
3,979	NET CONTROLLABLE COST	4,460	67	(481)	4,046	(9)
-	Capital Charges	<u> </u>			-	n/a
-	Intangible Charges	_			-	n/a
-	REFCUS	-			-	n/a
-	Corporate support services bought in	-	-	-	-	n/a
-	TOTAL UNCONTROLLABLE COST	-	-	-	-	n/a
3,979	NET COST OF SERVICE	4,460	67	(481)	4,046	(9)
	Contribution to 1/6				1	/-
	Contributions to / (from) Earmarked Reserves Contributions to / (from) Capital Reserves:				_	n/a n/a
	Financing of Capital Expenditure	_			_	n/a
	Provision for Repayment of External Loans	-			-	n/a
	Contribution to / (from) General Balances	-			-	n/a
-	TOTAL APPROPRIATIONS	-	-	-	-	n/a
3,979	TOTAL NET EXPENDITURE	4,460	67	(481)	4,046	(9)
* OTHER VA	RIATIONS IN LEVEL OF EXPENDITURE					£000's
	lget - agreed pressures / service demands					20003
Strategic bud	lget - agreed additional income / savings					-
Otratogio bac	agreed additional intoome / Savings					
Other resour	ce changes					-
Other resour	oc onanges					
Income trans	fer to Day services for placements to shared Lives	from ref HW1.9	9			(481)
						(481)
TOTAL OTI	ED VADIATIONS IN DESCRIBES					(404)
IOIAL OIH	ER VARIATIONS IN RESOURCE					(481)

RESOURCES HUMAN RESOURCES

SERVICE DESCRIPTION

The Human Resources Division provides a range of services designed to support the organisation through supporting a workforce that is sustainable, skilled and well-led and allows talent to flourish. The work of the division involves the determination of people strategy, HR policy, pay and reward, recruitment and selection, workforce monitoring and planning, organisational change, organisational learning and development and employee relations.

Through the Finance and HR service centre the division provides HR management information, payroll services and establishment control, the administration of the Croydon local government pension scheme; Provision of support to the One Oracle system; Delivery of the Payroll service; Accounts Payable and Cash Management.

MOVEMENT IN NET EXPENDITURE

		ORIGINAL	Variations	Variations in Level of Expenditure on (A)		
COST		BUDGET	Expenditu			%
CENTRE	SERVICE	2019/20	Inflation	Other	2020/21	CHANGE
		(A)	(B)	(C)	(D)	(E)
		£000's	£000's	£000's	£000's	%
C1612Q	HR And Finance Service Centre	3,626	44	(2)	3,668	1
C1648Q	HR Consultancy Summary	1,116	21	(34)	1,103	(1)
C1650Q	Health And Wellbeing	65	(2)	2	65	-
C1652Q	Director Of Human Resources	(3,283)	3	(1,068)	(4,348)	32
C1902Q	Learning And Organisational Development	1,332	22	406	1,760	32
C1960Q	Recruitment Resourcing	329	7	(8)	328	
				. ,		
	TOTAL NET SPEND	3,185	95	(704)	2,576	(19)

STAFF ESTABLISHMENT NUMBERS

	ORIGINAL	ORIGINAL	CHANGE
	BUDGET	BUDGET	IN
SERVICE	2019/20	2020/21	FTE
	FTE STAFF	FTE STAFF	FTE STAFF
HR and Finance Service Centre	43.47	57.4	14.0
HR Consultancy	20.4	18.0	(2.4)
Health and Wellbeing	-	-	-
Director of Human Resources	1.0	1.0	-
Recruitment Resourcing	8.9	9.2	0.3
Learning & Organisational Development	10.0	13.0	3.0
TOTAL FTE STAFF	83.7	98.6	14.9

RESOURCES HUMAN RESOURCES

COST CENTRE: C1620P

COST CEI	NTRE: C1620P					
		ORIGINAL	Variations i	in Level of	ORIGINAL	
FORECAST		BUDGET	Expenditu		BUDGET	%
2019/20	DESCRIPTION	2019/20	Inflation	* Other	2020/21	CHANGE
		(A)	(B)	(C)	(D)	(E)
£000's		£000's	£000's	£000's	£000's	%
	Employees	4,674	102	904	5,680	22
	Premises related expenditure	11	-	-	11	- 15
	Supplies and Services Third Party Payments	1,517 1,099	2	222 (1,098)	1,741	15 (100)
302	Transfer Payments	1,099		(1,096)	<u>'</u>	(100) n/a
_	Transport related expenditure	_ [_	_	n/a
79	Recharges from other services	(1)	_	_	(1)	-
	TOTAL EXPENDITURE	7,300	104	28	7,432	2
	Government Grants	.,,,,,	-		- 1,102	n/a
(919)	Other Grants, reimbursements and contributions	(1,145)		(116)	(1,261)	10
	Customer and Client Receipts	(462)	(9)	(116)	(487)	5
	Interest Receivable	-	-	-	(,	n/a
(271)	Recharges to other services	(350)	-	(39)	(389)	11
(1.584)	TOTAL INCOME	(1,957)	(9)	(171)	(2,137)	9
(, ,	1.0.1.2.11.2.011.2	() /	(-)	, ,	(-, /	
5,072	NET CONTROLLABLE COST	5,343	95	(143)	5,295	(1)
	Capital Charges	1,009	_ [58	1,067	6
	Intangible Charges	1,005	_	-	1,007	n/a
	REFCUS	_	_	_	_	n/a
	Corporate support services bought in	(3,167)	-	(619)	(3,786)	20
	TOTAL UNCONTROLLABLE COST	(2,158)	-	(561)	(2,719)	26
		1			<u> </u>	
2,914	NET COST OF SERVICE	3,185	95	(704)	2,576	(19)
(12)	Contributions to / (from) Earmarked Reserves	1				n/a
(13)	Contributions to / (from) Capital Reserves:	-	-	-	-	n/a
_	Financing of Capital Expenditure	_ [_	_	n/a
_	Provision for Repayment of External Loans	_	_	_	_	n/a
-	Contribution to / (from) General Balances	-	-	-	-	n/a
(13)	TOTAL APPROPRIATIONS	-	-	-	-	n/a
		·	!			
2,901	TOTAL NET EXPENDITURE	3,185	95	(704)	2,576	(19)
* OTHER VA	RIATIONS IN LEVEL OF EXPENDITURE					£000's
044	d					
Strategic bud	dget - agreed pressures / service demands					-
ı						
Strategic bud	dget - agreed additional income / savings					(65)
İ						
Other resour	<u>ce changes</u>					(1,037)
TOTAL OTH	ER VARIATIONS IN RESOURCE					(1,102)

RESOURCES HUMAN RESOURCES HR AND FINANCE SERVICE CENTRE

COST CENTRE: C1612Q

		ORIGINAL	Variations	in Level of	ORIGINAL	
FORECAST		BUDGET		ure on (A)	BUDGET	%
2019/20	DESCRIPTION	2019/2020 (A)	Inflation (B)	* Other (C)	2020/21 (D)	CHANGE (E)
£000's		£000's	£000's	£000's	£000's	(E) %
	Employees	1,917	47	904	2,868	50
	Premises related expenditure Supplies and Services	938	- 2	230	- 1,170	n/a 25
	Third Party Payments	1,098	-	(1,098)	1,170	(100)
-	Transfer Payments	-	-	-	-	n/a
	Transport related expenditure Recharges from other services	-	-	-	-	n/a n/a
	TOTAL EXPENDITURE	3,953	49	36	4,038	2
-	Government Grants	-	-	-	-	n/a
` '	Other Grants, reimbursements and contributions	(1,075)	-	(101)	(1,176)	9
(235)	Customer and Client Receipts Interest Receivable	(261)	(5) -	5	(261)	- n/a
-	Recharges to other services	-	-	-	-	n/a
(1,094)	TOTAL INCOME	(1,336)	(5)	(96)	(1,437)	8
2 344	NET CONTROLLABLE COST	2,617	44	(60)	2,601	(1)
2,011		, ,		, ,	,	
1,009	Capital Charges Intangible Charges	1,009	-	58	1,067	6 n/a
1,009	REFCUS	-	-	-	-	n/a n/a
-	Corporate support services bought in	-	-	-	-	n/a
1,009	TOTAL UNCONTROLLABLE COST	1,009	-	58	1,067	6
3,353	NET COST OF SERVICE	3,626	44	(2)	3,668	1
-	Contributions to / (from) Earmarked Reserves Contributions to / (from) Capital Reserves:	-			-	n/a n/a
-	Financing of Capital Expenditure	-			-	n/a
-	Provision for Repayment of External Loans	-			-	n/a
-	Contribution to / (from) General Balances TOTAL APPROPRIATIONS	-	-	-	-	n/a n/a
		1				
3,353	TOTAL NET EXPENDITURE	3,626	44	(2)	3,668	1
	RIATIONS IN LEVEL OF EXPENDITURE					£000's
Strategic bud	get - agreed pressures / service demands					
						_
Strategic bud	get - agreed additional income / savings					
	porate Centre					(13)
Supplies and	Services					(49)
						(62)
Other resource Transfer from	<u>ce changes</u> n Consultancy (see RED 3.4)					48
	apital charges					58
	udget to Finance (see RED 5.9)					(45)
internal Reali	gnment within Human Resources					(1)
						60
TOTAL OF	ED VARIATIONS IN DESCRIPCE					(6)
TOTAL OTH	ER VARIATIONS IN RESOURCE					(2)

RESOURCES HUMAN RESOURCES HR CONSULTANCY SUMMARY

COST CENTRE: C1648Q

		ORIGINAL		in Level of	ORIGINAL	
FORECAST		BUDGET		ure on (A)	BUDGET	%
2019/20	DESCRIPTION	2019/20 (A)	Inflation (B)	* Other (C)	2020/21 (D)	CHANGE (E)
£000's		£000's	£000's	£000's	£000's	%
1,068	Employees	1,149	22	37	1,208	5
	Premises related expenditure Supplies and Services	- 45	-	(8)	- 37	n/a (18)
	Third Party Payments	-	-	-	-	n/a
	Transfer Payments	-	-	-	-	n/a
7	Transport related expenditure Recharges from other services	-	-	-	-	n/a n/a
	TOTAL EXPENDITURE	1,194	22	29	1,245	4
-	Government Grants	-	-	-	-	n/a
-	Other Grants, reimbursements and contributions Customer and Client Receipts	(29)	- (1)	(24)	(54)	n/a 86
_	Interest Receivable	(29)	(1)	(24)	(34)	n/a
(49)	Recharges to other services	(49)	-	(39)	(88)	80
(49)	TOTAL INCOME	(78)	(1)	(63)	(142)	82
1,226	NET CONTROLLABLE COST	1,116	21	(34)	1,103	(1)
	Conital Charres					
-	Capital Charges Intangible Charges	-	-	-	-	n/a n/a
	REFCUS	-	-	-	-	n/a
	Corporate support services bought in	-	-	-	-	n/a
-	TOTAL UNCONTROLLABLE COST	-	-	-	-	n/a
1,226	NET COST OF SERVICE	1,116	21	(34)	1,103	(1)
_	Contributions to / (from) Earmarked Reserves		_	_	_	n/a
-	Contributions to / (from) Capital Reserves:	-	-	-	-	n/a
-	Financing of Capital Expenditure	-	-	-	-	n/a
-	Provision for Repayment of External Loans Contribution to / (from) General Balances	-	-	-	-	n/a n/a
-	TOTAL APPROPRIATIONS	-	-	-	-	n/a
1,226	TOTAL NET EXPENDITURE	1,116	21	(34)	1,103	(1)
* OTHER VA	RIATIONS IN LEVEL OF EXPENDITURE				1	£000's
	lget - agreed pressures / service demands					2000
						-
	lget - agreed additional income / savings					(0)
Supplies and	Services					(3)
Other ==	oo ahangaa					(3)
Other resoure Transfer to H	ce cnanges IR and Finance Service Centre (see RED 3.3)					(48)
Internal Real	ignment within Human Resources					17
						(31)
						(31)
TOTAL OTH	ER VARIATIONS IN RESOURCE					(34)

RESOURCES HUMAN RESOURCES HEALTH AND WELLBEING

COST CENTRE: C1650Q

FORECAST 2019/20	DESCRIPTION	ORIGINAL BUDGET 2019/20 (A)		in Level of ure on (A) * Other (C)	ORIGINAL BUDGET 2020/21 (D)	% CHANGE (E)
£000's		£000's	£000's	£000's	£000's	%
	Employees Premises related expenditure	-	-	-	-	n/a
	Supplies and Services	165	-	-	165	n/a -
-	Third Party Payments	-	-	-	-	n/a
	Transfer Payments	-	-	-	-	n/a
	Transport related expenditure Recharges from other services	-	-	-	-	n/a n/a
	TOTAL EXPENDITURE	165		<u> </u>	165	- 11/a
-	Government Grants	-		_	-	n/a
	Other Grants, reimbursements and contributions	-	-	-	_	n/a
	Customer and Client Receipts	(100)	(2)	2	(100)	-
	Interest Receivable	-	-	-	-	n/a
	Recharges to other services	(400)	- (2)	-	(400)	n/a
(83)	TOTAL INCOME	(100)	(2)	2	(100)	-
(7)	NET CONTROLLABLE COST	65	(2)	2	65	
(1)	NET CONTROLLABLE COST	05	(2)	2	65	-
	Capital Charges	-	-	-	-	n/a
	Intangible Charges	-	-	-	-	n/a
	REFCUS	-	-	-	-	n/a
	Corporate support services bought in TOTAL UNCONTROLLABLE COST	-	-	-	-	n/a n/a
_	TOTAL UNCONTROLLABLE COST	-	-	-	_	11/4
(7)	NET COST OF SERVICE	65	(2)	2	65	
(.)			(-)	_		
-	Contributions to / (from) Earmarked Reserves	-	-	-	-	n/a
	Contributions to / (from) Capital Reserves:	-	=	-	-	n/a
-	Financing of Capital Expenditure Provision for Repayment of External Loans	-	-	-	-	n/a n/a
	Contribution to / (from) General Balances	_	-	-	_	n/a
_	TOTAL APPROPRIATIONS	-	-	-	-	n/a
		ļ l			l.	
(7)	TOTAL NET EXPENDITURE	65	(2)	2	65	-
* 071150 1/4	DIATIONS IN LEVEL OF EXPENDITURE				•	00001
	RIATIONS IN LEVEL OF EXPENDITURE get - agreed pressures / service demands					£000's
Strategic bud	get - agreed pressures / service demands					
						_
Strategic bud	get - agreed additional income / savings					
Other resource	ce changes					-
	ignment within Human Resources					2
						2
TOTAL OTH	ER VARIATIONS IN RESOURCE					2

RESOURCES HUMAN RESOURCES DIRECTOR OF HUMAN RESOURCES

COST CENTRE: C1652Q

		ORIGINAL	Variations	in Level of	ORIGINAL	
FORECAST		BUDGET	Expenditu		BUDGET	%
2019/20	DESCRIPTION	2019/20	Inflation	* Other	2020/21	CHANGE
£000's		(A) £000's	(B) £000's	(C) £000's	(D) £000's	(E) %
	Employees	139	3	22	164	18
-	Premises related expenditure	-	-	-	-	n/a
	Supplies and Services	1	-	-	1	-
	Third Party Payments Transfer Payments	1	-	-	1	n/a
-	Transport related expenditure	-	-	-	-	n/a
	Recharges from other services	-	-	-	-	n/a
142	TOTAL EXPENDITURE	141	3	22	166	18
	Government Grants	-	-	-	-	n/a
_	Other Grants, reimbursements and contributions Customer and Client Receipts	_ [-	(15)	(15)	n/a n/a
	Interest Receivable	_	-	-	-	n/a
_	Recharges to other services	-	-	-	-	n/a
-	TOTAL INCOME	-	-	(15)	(15)	n/a
1/12	NET CONTROLLABLE COST	141	3	7	151	7
142	NET CONTROLLABLE COST	141	3	- 1	191	- '
	Capital Charges	- [-	-	-	n/a
	Intangible Charges	-	-	=	-	n/a
	REFCUS Corporate support services bought in	(3,424)	-	(1,075)	(4,499)	n/a 31
	TOTAL UNCONTROLLABLE COST	(3,424)	_	(1,075)	(4,499)	31
(0,121)	101712 0110011111022278222 0001	(0, 121)		(1,010)	(1,100)	
(3,282)	NET COST OF SERVICE	(3,283)	3	(1,068)	(4,348)	32
-	Contributions to / (from) Earmarked Reserves	-	-	-	-	n/a
-	Contributions to / (from) Capital Reserves: Financing of Capital Expenditure	-	-	-		n/a n/a
_	Provision for Repayment of External Loans	-	-	-	-	n/a
_	Contribution to / (from) General Balances	-	-	-	-	n/a
-	TOTAL APPROPRIATIONS	-	-	=	-	n/a
(2.202)	TOTAL NET EXPENDITURE	(2.202)	2	(4.000)	(4.240)	20
(3,282)	TOTAL NET EXPENDITURE	(3,283)	3	(1,068)	(4,348)	32
* OTHER ::-						
" UTHER VA	RIATIONS IN LEVEL OF EXPENDITURE				[£000's
	IRIATIONS IN LEVEL OF EXPENDITURE					£000's
						£000's
						£000's
Strategic bud	lget - agreed pressures / service demands					£000's
Strategic bud						
Strategic bud	lget - agreed pressures / service demands					
Strategic bud	lget - agreed pressures / service demands					
Strategic bud	lget - agreed pressures / service demands					
Strategic bud	lget - agreed pressures / service demands					
Strategic bud	lget - agreed pressures / service demands					
Strategic bud	lget - agreed pressures / service demands					
Strategic bud Strategic bud Other resoure Transfer of S	dget - agreed pressures / service demands dget - agreed additional income / savings ce changes taff Training Budget from Directorate (see RED					-
Strategic bud Strategic bud Other resourd Transfer of S Increase in co	dget - agreed pressures / service demands dget - agreed additional income / savings dee changes daff Training Budget from Directorate (see RED orporate services bought in					- 40 (1,075)
Strategic bud Strategic bud Other resourd Transfer of S Increase in co	dget - agreed pressures / service demands dget - agreed additional income / savings ce changes taff Training Budget from Directorate (see RED					- 40 (1,075
Strategic bud Strategic bud Other resourd Transfer of S Increase in co	dget - agreed pressures / service demands dget - agreed additional income / savings dget - agreed additional income / savings ce changes taff Training Budget from Directorate (see RED orporate services bought in					- 40 (1,075
Strategic bud Strategic bud Other resourd Transfer of S Increase in co	dget - agreed pressures / service demands dget - agreed additional income / savings dget - agreed additional income / savings ce changes taff Training Budget from Directorate (see RED orporate services bought in					- 40 (1,075
Strategic bud Strategic bud Other resourd Transfer of S Increase in co	dget - agreed pressures / service demands dget - agreed additional income / savings dget - agreed additional income / savings ce changes taff Training Budget from Directorate (see RED orporate services bought in					- 40 (1,075 (33
Strategic bud Strategic bud Other resourd Transfer of S Increase in co	dget - agreed pressures / service demands dget - agreed additional income / savings dget - agreed additional income / savings ce changes taff Training Budget from Directorate (see RED orporate services bought in					- 40

RESOURCES HUMAN RESOURCES LEARNING AND ORGANISATIONAL DEVELOPMENT

COST CENTRE: C1902Q

		ORIGINAL	Variations	in Level of	ORIGINAL	
FORECAST	DECORIDE ON	BUDGET	Expenditu		BUDGET	%
2019/20	DESCRIPTION	2019/20 (A)	Inflation (B)	* Other (C)	2020/21 (D)	CHANGE (E)
£000's		£000's	£000's	£000's	£000's	(E) %
963	Employees	1,069	22	(50)	1,041	(3)
	Premises related expenditure	11	-	-	11	-
	Supplies and Services Third Party Payments	101	-	-	101	- n/a
_	Transfer Payments	-	-	-	-	n/a
-	Transport related expenditure	-	-	-	-	n/a
	Recharges from other services	-	-	-	-	n/a
	TOTAL EXPENDITURE	1,181	22	(50)	1,153	(2)
	Government Grants Other Grants, reimbursements and contributions	- (70)	-	-	(70)	n/a
	Customer and Client Receipts	(70)	-	-	(70)	- n/a
-	Interest Receivable	-	-	-	-	n/a
(36)	Recharges to other services	(36)	-	-	(36)	-
(96)	TOTAL INCOME	(106)	-	-	(106)	-
1,061	NET CONTROLLABLE COST	1,075	22	(50)	1,047	(3)
	Capital Charges		_	_	_	n/a
_	Intangible Charges	-	-	-	-	n/a
	REFCUS	-	-	-	-	n/a
	Corporate support services bought in	257	-	456	713	177
257	TOTAL UNCONTROLLABLE COST	257	-	456	713	177
1,318	NET COST OF SERVICE	1,332	22	406	1,760	32
(13)	Contributions to / (from) Earmarked Reserves		_	_	_	n/a
	Contributions to / (from) Capital Reserves:	_	-	-	-	n/a
-	Financing of Capital Expenditure	-	-	-	-	n/a
=	Provision for Repayment of External Loans Contribution to / (from) General Balances	-	-	-	-	n/a n/a
	TOTAL APPROPRIATIONS	-		-		n/a
		<u> </u>				
1,305	TOTAL NET EXPENDITURE	1,332	22	406	1,760	32
* OTHER VA	RIATIONS IN LEVEL OF EXPENDITURE					£000's
Strategic bud	get - agreed pressures / service demands					
Strategic hud	get - agreed additional income / savings					-
	porate Centre					(73)
						, ,
						(70)
Other resource	ce changes					(73)
	orporate services bought in expenditure					456
	nment within Human Resources					23
						479
TOTAL OTH	ER VARIATIONS IN RESOURCE					406

RESOURCES HUMAN RESOURCES RECRUITMENT RESOURCING

COST CENTRE: C1960Q

FORFOAGT		ORIGINAL		in Level of	ORIGINAL	0/
FORECAST 2019/20	DESCRIPTION	BUDGET 2019/20	Expendition	ure on (A) * Other	BUDGET 2020/21	% CHANGE
2019/20	DESCRIPTION	(A)	(B)	(C)	(D)	(E)
£000's		£000's	£000's	£000's	£000's	%
	Employees	400	8	(9)	399	(0)
	Premises related expenditure	-	-	-	-	n/a
	Supplies and Services Third Party Payments	267	-	_	267	- n/a
	Transfer Payments	_	_	_	_	n/a
	Transport related expenditure	-	-	-	-	n/a
(1)	Recharges from other services	(1)	-	-	(1)	-
	TOTAL EXPENDITURE	666	8	(9)	665	(0)
	Government Grants	-	-	-	-	n/a
	Other Grants, reimbursements and contributions Customer and Client Receipts	(72)	(1)	- 1	(72)	n/a -
	Interest Receivable	(72)	(1) -	_ '	(72)	n/a
	Recharges to other services	(265)	-	-	(265)	-
(262)	TOTAL INCOME	(337)	(1)	1	(337)	-
				I		
306	NET CONTROLLABLE COST	329	7	(8)	328	(0)
	Capital Charges	_ [_	_	n/a
	Intangible Charges	-	-	_]	n/a
	REFCUS	-	-	-	-	n/a
	Corporate support services bought in	-	-	-	-	n/a
-	TOTAL UNCONTROLLABLE COST	-	-	-	-	n/a
200	NET COOT OF SERVICE	200	7	(0)	200	(0)
306	NET COST OF SERVICE	329	- 1	(8)	328	(0)
	Contributions to / (from) Earmarked Reserves	-	_	_	-	n/a
	Contributions to / (from) Capital Reserves:	-	-	-	-	n/a
-	Financing of Capital Expenditure	-	-	-	-	n/a
-	Provision for Repayment of External Loans	-	-	-	-	n/a
	Contribution to / (from) General Balances TOTAL APPROPRIATIONS	-		-	-	n/a n/a
	TOTAL AFFROFRIATIONS	-	-	-	-	II/a
306	TOTAL NET EXPENDITURE	329	7	(8)	328	(0)
				()		
	RIATIONS IN LEVEL OF EXPENDITURE					£000's
Strategic bud	get - agreed pressures / service demands					
Strategic hud	get - agreed additional income / savings					-
Strategie bad	gor agreed additional modifie / savings					
						-
Other resource	<u>ce changes</u> gnment within Human Resources					(0)
micinal Reall	giinent within numan Resources					(8)
						(8)
	ER VARIATIONS IN RESOURCE					(8)

DIVISION SUMMARY

RESOURCES DIRECTORATE

SERVICE DESCRIPTION

his budget holds the costs of the Chief Executive and the Director of Resources together wit other associated support costs					

MOVEMENT IN NET EXPENDITURE

		ORIGINAL	Variations	Variations in Level of		
COST		BUDGET	Expenditu	Expenditure on (A)		%
CENTRE	SERVICE	2019/20	Inflation	Other	2020/21	CHANGE
		(A)	(B)	(C)	(D)	(E)
		£000's	£000's	£000's	£000's	%
C1688Q	Resources Directorate	224	8	29	261	17
C1904Q	Chief Executive	(1,094)	268	(1,151)	(1,977)	81
	TOTAL NET SPEND	(870)	276	(1,122)	(1,716)	97

STAFF ESTABLISHMENT NUMBERS

	ORIGINAL	ORIGINAL	CHANGE
SERVICE	BUDGET	BUDGET	IN
	2019/20	2020/21	FTE
	FTE STAFF	FTE STAFF	FTE STAFF
Resources Directorate	1.0	4.0	3.0
Chief Executive	1.0	4.0	3.0
TOTAL FTE STAFF	2.0	8.0	6.0

DIVISION SUBJECTIVE SUMMARY

RESOURCES **RESOURCES DIRECTORATE**

COST CEN	ITRE: C1655P					
FORECAST 2019/20 £000's	DESCRIPTION	ORIGINAL BUDGET 2019/20 (A) £000's	Variations i Expenditu Inflation (B) £000's		ORIGINAL BUDGET 2020/21 (D) £000's	% CHANGE (E) %
	Employees	303	15	157	475	57
	Premises related expenditure	-	-	-	-	n/a
198	Supplies and Services	35	276	1,298	1,609	4,497
-	Third Party Payments Transfer Payments	-	-	-	-	n/a n/a
-	Transport related expenditure			-		n/a
	Recharges from other services	_	_	_	_	n/a
	TOTAL EXPENDITURE	338	291	1,455	2,084	517
-	Government Grants	-		- 1,100		n/a
	Other Grants, reimbursements and contributions	(40)	-	-	(40)	11/a
(.0)	Customer and Client Receipts	(751)	(15)	15	(751)	_
-	Interest Receivable	- '	-	-	-	n/a
(417)	Recharges to other services	(417)	-	(2,592)	(3,009)	622
(457)	TOTAL INCOME	(1,208)	(15)	(2,577)	(3,800)	215
450	NET CONTROLLABLE COST	(870)	276	(1,122)	(1,716)	97
_	Capital Charges		_ 1	_ 1	_ [n/a
_	Intangible Charges		_	_	_	n/a
_	REFCUS	_	_	_	_	n/a
	Corporate support services bought in	-	-	-	-	n/a
-	TOTAL UNCONTROLLABLE COST	-	-	-	-	n/a
450	NET COST OF SERVICE	(870)	276	(1,122)	(1,716)	97
-	Contributions to / (from) Earmarked Reserves Contributions to / (from) Capital Reserves:	-	-	-	-	n/a
-	Financing of Capital Expenditure		-	-		n/a n/a
_	Provision for Repayment of External Loans		-	-	_	n/a
_	Contribution to / (from) General Balances	_	_	_	_	n/a
-	TOTAL APPROPRIATIONS	-	-	-	-	n/a
450	TOTAL NET EXPENDITURE	(870)	276	(1,122)	(1,716)	97
* OTHER VA	RIATIONS IN LEVEL OF EXPENDITURE					£000's
Strategic bud	get - agreed pressures / service demands					650
04	land a sound additional for					(5.10)
<u>orrare</u> gic bud	lget - agreed additional income / savings				-	(512)
Other resource	ce changes					(1,260)
	ce changes					(1,260)

RESOURCES DIRECTORATE SUMMARY RESOURCES DIRECTORATE

COST CENTRE: C1688Q

		ORIGINAL	Variations	in Level of	ORIGINAL	
FORECAST		BUDGET	Expenditu		BUDGET	%
2019/20	DESCRIPTION	2019/20	Inflation	* Other	2020/21	CHANGE
00001		(A)	(B)	(C)	(D)	(E)
£000's	Employees	£000's	£000's	£000's	£000's	<u>%</u> 11
	Premises related expenditure	524	-	29	301	n/a
	Supplies and Services	_	_	_	_	n/a
-	Third Party Payments	-	-	-	-	n/a
	Transfer Payments	-	=	-	-	n/a
	Transport related expenditure	-	=	-	-	n/a
	Recharges from other services		-	-	-	n/a
	TOTAL EXPENDITURE	324	8	29	361	11
	Government Grants	(40)	-	-	(40)	n/a
` '	Other Grants, reimbursements and contributions Customer and Client Receipts	(40)	-	_	(40)	- n/a
	Interest Receivable		-	_		n/a
	Recharges to other services	(60)	_	_	(60)	-
	TOTAL INCOME	(100)	-	-	(100)	-
(100)		(100)			(111)	
200	NET CONTROLLABLE COST	224	8	29	261	17
	Capital Charges	-	-	-	- 1	n/a
	Intangible Charges	-	-	-	-	n/a
	REFCUS	-	-	-	-	n/a
	Corporate support services bought in	-	-	-	-	n/a
-	TOTAL UNCONTROLLABLE COST	-	-	-	-	n/a
200	NET COST OF SERVICE	224	8	29	261	17
	O-strib. His are to 1/ferrors) Forms and a Document					!
-	Contributions to / (from) Earmarked Reserves Contributions to / (from) Capital Reserves:					n/a n/a
_	Financing of Capital Expenditure				_	n/a
-	Provision for Repayment of External Loans	_			_	n/a
-	Contribution to / (from) General Balances	-			-	n/a
-	TOTAL APPROPRIATIONS	-	-	-	-	n/a
200	TOTAL NET EXPENDITURE	224	8	29	261	17
* OTHER VA	RIATIONS IN LEVEL OF EXPENDITURE					£000's
	get - agreed pressures / service demands					2000
						-
Strategic bud	get - agreed additional income / savings					
0.11						-
Other resource	<u>ce changes</u> udget from Business Support (see RED 1.3)					100
	taff Training Budget to C & P Directorate (see RED	2 5)				190 (63)
	taff Training Budget to Out Bilectorate (see NEB		5)			(40)
	udget to Chief Executive (see RED 4.4)	,	,			(58)
						29

RESOURCES DIRECTORATE SUMMARY CHIEF EXECUTIVE

COST CENTRE: C1904Q

	T	ORIGINAL	Variations	in Level of	ORIGINAL	
FORECAST		BUDGET	Expenditu		BUDGET	%
2019/20	DESCRIPTION	2019/20	Inflation	* Other	2020/21	CHANGE
£000's		(A) £000's	(B) £000's	(C) £000's	(D)	(E)
	Employees	(21)	£000 S	128	£000's	% (643)
	Premises related expenditure	(= .)	-	-	-	n/a
	Supplies and Services	35	276	1,298	1,609	4,497
	Third Party Payments Transfer Payments	-	-	-	-	n/a
	Transport related expenditure	-		-		n/a n/a
	Recharges from other services	-	-	ı	-	n/a
607	TOTAL EXPENDITURE	14	283	1,426	1,723	12,207
-	Government Grants	-	-	-	-	n/a
-	Other Grants, reimbursements and contributions		-	-		n/a
-	Customer and Client Receipts Interest Receivable	(751)	(15)	15	(751)	- n/a
		(357)	-	(2,592)	(2,949)	726
	TOTAL INCOME	(1,108)	(15)	(2,577)	(3,700)	234
, ,	<u> </u>	(, ,	,	(, , ,	() ,	
250	NET CONTROLLABLE COST	(1,094)	268	(1,151)	(1,977)	81
_	Capital Charges	_ [_ 1	_	_ 1	n/a
	Intangible Charges	_	-	=	_	n/a
-	REFCUS	-	-	-	-	n/a
-	Corporate support services bought in	-	-	-	-	n/a
-	TOTAL UNCONTROLLABLE COST	-	-	-	-	n/a
250	NET COST OF SERVICE	(1,094)	268	(1,151)	(1,977)	81
_	Contributions to / (from) Earmarked Reserves					n/a
_	Contributions to / (from) Capital Reserves:	-				n/a
-	Financing of Capital Expenditure	-			-	n/a
-	Provision for Repayment of External Loans	-			-	n/a
-	Contribution to / (from) General Balances TOTAL APPROPRIATIONS	-	_	-	-	n/a n/a
	TOTAL ALTROPRIATIONS	_			-	11/4
250	TOTAL NET EXPENDITURE	(1,094)	268	(1,151)	(1,977)	81
* OTHER VA	RIATIONS IN LEVEL OF EXPENDITURE				Ī	£000's
Strategic bud	dget - agreed pressures / service demands					
Cost of provi	ding support to UASC population					650
Stratogic bus	dget - agreed additional income / savings					650
	n of costs in the division					(500)
	porate Centre					(7)
Supplies and	services reduction					(5)
Other resour	ce changes				•	(512)
	ce changes Sudget from Business Support (see RED 1.3)					94
Transfer of B	sudget from Executive Director of Resources (see R					58
	of charges to the Housing Revenue Account (HRA))				(2,000)
Realignment	of base budgets					559
						,
					ŀ	(1,289)
TOTAL OTH	ER VARIATIONS IN RESOURCE					(1,151)
	-					()/

RESOURCES FINANCE, INVESTMENT & RISK

SERVICE DESCRIPTION

The Finance, Investment and Risk Division consists of 6 teams;

The Finance team provides strategic financial support to the organisation. Key functions of the team include financial planning; ensuring the robustness of the Council's annual budget (revenue and capital); Preparation of the accounts within statutory deadlines; Robust and detailed in-year financial monitoring of spend against budget and trends for the Council's delivery of its annual budget and Medium Term Financial Strategy.

The Governance Team provides advice and support to the organisation on matters of good governance. It includes the Council's internal audit service which gives assurance on the effectiveness of risk management, internal control and governance.

The Insurance, Risk and Business Continuity team support the Risk Management and Insurance framework; Provide Business continuity and emergency planning services. The team are also responsible for the Coroners Service which manages the multi borough partnership overseeing the South London Coroners service

The Treasury and Pensions service provides the cash management function for the authority; and Investment and administration of the Croydon Pension Fund.

The Revenues, Benefits, Income and Debt team are responsible for a number of functions including the administration of claims for Housing Benefits. The collection of council tax and business rates and sundry debt from customers. The team will also take on responsibility this year for the payment suppliers and the cash and control function as well as the maintenance of the Land Charges and street naming functions.

The Corporate Anti-Fraud Team investigates allegations of fraud committed against the Council by members of the public, staff, Members, contractors or other parties. Where appropriate it seeks the application of sanctions and uses proceeds of crime legislation to recover funds.

MOVEMENT IN NET EXPENDITURE

		ORIGINAL	Variations	in Level of	ORIGINAL	
COST		BUDGET	Expenditu	ıre on (A)	BUDGET	%
CENTRE	SERVICE	2019/20	Inflation	Other	2020/21	CHANGE
		(A)	(B)	(C)	(D)	(E)
		£000's	£000's	£000's	£000's	%
C1604Q	Governance Team	635	10	(22)	623	(2)
C1606Q	Insurance Risk And CPO	1,143	10	(149)	1,004	(12)
C1642Q	Coroners	350	-	-	350	-
C1608Q	Treasury And Pensions	289	16	(11)	294	2
C1614Q	Revenue And Benefits	2,410	138	1,178	3,726	55
C1686Q	Housing Benefits	-	-	-	-	n/a
C1910Q	Finance	(6,838)	57	2,815	(3,966)	(42)
C1920Q	Corporate Anti-Fraud	276	11	(10)	277	0
	TOTAL NET SPEND	(1,735)	242	3,801	2,308	(233)

STAFF ESTABLISHMENT NUMBERS

	ORIGINAL	ORIGINAL	CHANGE
	BUDGET	BUDGET	IN
SERVICE	2019/20	2020/21	FTE
	FTE STAFF	FTE STAFF	FTE STAFF
Governance Team	2.0	1.4	(0.6)
Insurance Risk And CPO	9.0	9.0	-
Treasury And Pensions	5.3	8.7	3.4
Revenue And Benefits	181.0	195.0	14.0
Housing Benefits	-	-	-
Finance	45.8	46.8	1.0
Corporate Anti-Fraud	12.0	9.4	(2.6)
TOTAL FTE STAFF	255.1	270.4	15.3

RESOURCES FINANCE INVESTMENT AND RISK

COST CENTRE: C1665P

		ORIGINAL	Variations i	n Level of	ORIGINAL	
FORECAST		BUDGET	Expenditu	re on (A)	BUDGET	%
2019/20	DESCRIPTION	2019/20	Inflation	* Other	2020/21	CHANGE
		(A)	(B)	(C)	(D)	(E)
£000's	Fundamen	£000's	£000's	£000's	£000's	%
	Employees	7,559	227	(39)	7,747	(400
	Premises related expenditure Supplies and Services	6,326	15	(30) (293)	6,048	(100
	Third Party Payments	847	7	14	868	(4 2
177.977	Transfer Payments	180,040	_	-	180,040	-
		2	-	-	2	_
	Recharges from other services	22	-	-	22	-
192,867	TOTAL EXPENDITURE	194,826	249	(348)	194,727	(0
(179,665)	Government Grants	(179,665)	-	-	(179,665)	-
(2,536)	Other Grants, reimbursements and contributions	(4,677)	-	(101)	(4,778)	2
(4,684)	Customer and Client Receipts	(4,664)	(7)	1,745	(2,926)	(37
-	Interest Receivable	-	-	-	-	n/s
	Recharges to other services	(1,870)	-	(247)	(2,117)	13
(189,481)	TOTAL INCOME	(190,876)	(7)	1,397	(189,486)	(1
3,386	NET CONTROLLABLE COST	3,950	242	1,049	5,241	33
	Capital Charges	27		_	27	_
27	Intangible Charges	-	_	_		n/
	REFCUS	-	-	_	_	n/
(5,712)	Corporate support services bought in	(5,712)	-	2,752	(2,960)	(48
(5,685)	TOTAL UNCONTROLLABLE COST	(5,685)	-	2,752	(2,933)	(48
(2.200)	NET COST OF SERVICE	(1,735)	242	3,801	2,308	(233
(2,299)	NET COST OF SERVICE	(1,733)	242	3,001	2,300	(200
218	Contributions to / (from) Earmarked Reserves	-	-	-	-	n/
-	Contributions to / (from) Capital Reserves:	-	-	-	-	n/
-	Financing of Capital Expenditure	-	-	-	-	n/
-	Provision for Repayment of External Loans	-	-	-	-	n/
-	Contribution to / (from) General Balances	-	-	-	-	n/s
218	TOTAL APPROPRIATIONS	-	-	-	-	n/
(2,081)	TOTAL NET EXPENDITURE	(1,735)	242	3,801	2,308	(233
OTHER VA	RIATIONS IN LEVEL OF EXPENDITURE					£000's
Strategic bud	dget - agreed pressures / service demands				-	100
trategic bud	dget - agreed additional income / savings				-	(396
ther resour	ce changes					4,097
						3,80

RESOURCES FINANCE INVESTMENT AND RISK GOVERNANCE TEAM

COST CENTRE: C1604Q

		ORIGINAL	Variations	in Leval of	ORIGINAL	
FORECAST		BUDGET	Variations Expenditi		BUDGET	%
	DESCRIPTION	2019/20	Inflation	* Other	2020/21	CHANGE
00001		(A)	(B)	(C)	(D)	(E)
£000's	Employees	£000's	£000's	£000's	£000's 78	% 20
	Premises related expenditure	-	-	-	-	n/a
602	Supplies and Services	621	10	(34)	597	(4)
-	Third Party Payments	-	-	-	-	n/a
	Transfer Payments Transport related expenditure		-	-	-	n/a n/a
	Recharges from other services	-	-	-	-	n/a
	TOTAL EXPENDITURE	686	11	(22)	675	(2)
-	Government Grants	-	-	-	-	n/a
I I	Other Grants, reimbursements and contributions	-	-	-	-	n/a
	Customer and Client Receipts	(51)	(1)	-	(52)	2
	Interest Receivable Recharges to other services	-	-	-	-	n/a n/a
	TOTAL INCOME	(51)	(1)	-	(52)	2
(01)	TOTAL INCOME	(01)	(1)	_	(32)	
635	NET CONTROLLABLE COST	635	10	(22)	623	(2)
	Capital Charges			_		n/a
-	Intangible Charges	-	-	-	-	n/a
-	REFCUS	-	-	-	-	n/a
	Corporate support services bought in	-	-	-	-	n/a
-	TOTAL UNCONTROLLABLE COST	-	-	-	-	n/a
635	NET COST OF SERVICE	635	10	(22)	623	(2)
	Contributions to / (from) Earmarked Reserves Contributions to / (from) Capital Reserves:	-	-	-	-	n/a
-	Financing of Capital Expenditure	-	-	-	-	n/a n/a
-	Provision for Repayment of External Loans	-	-	-	-	n/a
	Contribution to / (from) General Balances	-	-	-	-	n/a
-	TOTAL APPROPRIATIONS	-	-	-	-	n/a
635	TOTAL NET EXPENDITURE	635	10	(22)	623	(2)
* OTHER VA	RIATIONS IN LEVEL OF EXPENDITURE					£000's
	get - agreed pressures / service demands					£000 S
						-
	get - agreed additional income / savings					
Effective Corp Supplies and	porate Centre					(14) (8)
Supplies and	OCI VIOCO					(0)
						(22)
Other resource	ce changes					• /
						-
						_
TOTAL OTH	ER VARIATIONS IN RESOURCE					(22)

RESOURCES FINANCE INVESTMENT AND RISK INSURANCE RISK AND CPO SUMMARY

COST CENTRE: C1606Q

		ORIGINAL	Variations	in Loyal of	ORIGINAL	
FORECAST		BUDGET	Expenditu		BUDGET	%
2019/20	DESCRIPTION	2019/20	Inflation	* Other	2020/21	CHANGE
		(A)	(B)	(C)	(D)	(E)
£000's	Employees	£000's 561	£000's	£000's	£000's 573	<u>%</u>
	Premises related expenditure	30	-	(30)	-	(100)
2,430	Supplies and Services	2,671	-	(283)	2,388	`(11)
2	Third Party Payments	2	-	-	2	-
	Transfer Payments Transport related expenditure	2	-	-	2	n/a -
	Recharges from other services	-	-	-	-	n/a
	TOTAL EXPENDITURE	3,266	11	(312)	2,965	(9)
_	Government Grants	-	-	-	-	n/a
	Other Grants, reimbursements and contributions	(65)	-	-	(65)	-
	Customer and Client Receipts	(852)	(1)	163	(690)	(19)
	Interest Receivable Recharges to other services	(1,206)	-	-	(1,206)	n/a -
	TOTAL INCOME	(2,123)	(1)	163	(1,961)	(8)
(2,120)		(2,120)	(')	100	(1,001)	(0)
882	NET CONTROLLABLE COST	1,143	10	(149)	1,004	(12)
_	Capital Charges				_	n/a
_	Intangible Charges	_	-	-	-	n/a
-	REFCUS	-	-	-	-	n/a
-	Corporate support services bought in	-	-	-	-	n/a
-	TOTAL UNCONTROLLABLE COST	-	-	-	-	n/a
882	NET COST OF SERVICE	1,143	10	(149)	1,004	(12)
	Contributions to / (from) Earmarked Reserves			_		n/a
_	Contributions to / (from) Capital Reserves:	-	-	-	-	n/a
-	Financing of Capital Expenditure	-	-	-	-	n/a
-	Provision for Repayment of External Loans	-	-	-	-	n/a
-	Contribution to / (from) General Balances TOTAL APPROPRIATIONS	-	-	-	-	n/a n/a
		1				
882	TOTAL NET EXPENDITURE	1,143	10	(149)	1,004	(12)
* OTHER VA	RIATIONS IN LEVEL OF EXPENDITURE					£000's
	get - agreed pressures / service demands					
Ctrotomia had	get agreed additional income / cavings					-
	get - agreed additional income / savings contribution to self insurance fund					(110)
Effective Cor	porate Centre					(24)
Supplies and	Services					(15)
Other recen	oo changes					(149)
Other resource	ce crianges					
						-
TOTAL OTH	ER VARIATIONS IN RESOURCE					(149)
TOTAL OTH	LIN VANIATIONS IN RESOURCE					(149)

RESOURCES FINANCE INVESTMENT AND RISK TREASURY AND PENSIONS

COST CENTRE: C1608Q

		ORIGINAL	Variations	in Laval of	ORIGINAL	
FORECAST		BUDGET	Expenditu		BUDGET	%
2019/20	DESCRIPTION	2019/20	Inflation	* Other	2020/2021	CHANGE
		(A)	(B)	(C)	(D)	(E)
£000's	Employees	£000's 668	£000's	£000's	£000's 757	% 13
	Premises related expenditure	-	-	-	-	n/a
	Supplies and Services	79	5	24	108	37
-	Third Party Payments	-	-	-	-	n/a
	Transfer Payments Transport related expenditure	_	-	-	-	n/a n/a
	Recharges from other services	-	-	-		n/a
	TOTAL EXPENDITURE	747	16	102	865	16
_	Government Grants	_	-	_	-	n/a
(411)	Other Grants, reimbursements and contributions	(411)	-	(101)	(512)	25
	Customer and Client Receipts	(31)	-	(16)	(47)	52
	Interest Receivable Recharges to other services	(16)	-	- 4	(12)	n/a (25)
	TOTAL INCOME	(458)	-	(113)	(571)	25
(474)	TOTAL INCOME	(430)		(110)	(371)	20
174	NET CONTROLLABLE COST	289	16	(11)	294	2
_	Capital Charges		_	_	_	n/a
-	Intangible Charges	-	-	-	-	n/a
-	REFCUS	-	-	-	-	n/a
-	Corporate support services bought in	-	-	-	-	n/a
-	TOTAL UNCONTROLLABLE COST	-	-	-	-	n/a
174	NET COST OF SERVICE	289	16	(11)	294	2
	Contributions to / (from) Earmarked Reserves			_		n/a
	Contributions to / (from) Capital Reserves:	_	-	_	-	n/a
	Financing of Capital Expenditure	-	-	-	-	n/a
	Provision for Repayment of External Loans	-	-	-	-	n/a
_	Contribution to / (from) General Balances TOTAL APPROPRIATIONS	-	-	-	-	n/a n/a
174	TOTAL NET EXPENDITURE	289	16	(11)	294	2
* OTHER VA	RIATIONS IN LEVEL OF EXPENDITURE				İ	£000's
	get - agreed pressures / service demands					2000
Otro-t : : :	local constant addition 12 to 1					-
	<u>get - agreed additional income / savings</u> porate Centre					(6)
Supplies and						(5)
Othor	an ahanga					(11)
Other resource	<u>ce changes</u>					
						-
TOTAL OTH	ER VARIATIONS IN RESOURCE					(11)
. O IAL OIII	EN THE PROPERTY OF THE PROPERT					(11)

RESOURCES FINANCE INVESTMENT AND RISK REVENUE AND BENEFITS

COST CENTRE: C1614Q

		LODIOINIAL			l onionia:	
FORECAST		ORIGINAL BUDGET	Variations Expenditu		ORIGINAL BUDGET	%
2019/20	DESCRIPTION	2019/20	Inflation	* Other	2020/21	CHANGE
2019/20	DESCRIPTION	(A)	(B)	(C)	(D)	(E)
£000's		£000's	£000's	£000's	£000's	(L) %
	Employees	6,652	136	(136)	6,652	-
	Premises related expenditure	-	-	(.55)		n/a
	Supplies and Services	1,398	_	_	1,398	-
	Third Party Payments	495	7	14	516	4
	Transfer Payments	_	-	-	_	n/a
2	Transport related expenditure	-	-	-	-	n/a
118	Recharges from other services	22	-	-	22	-
8.279	TOTAL EXPENDITURE	8,567	143	(122)	8,588	0
	Government Grants	_		()	-,	n/a
(1.621)	Other Grants, reimbursements and contributions	(2,229)	-	-	(2,229)	11/a -
	Customer and Client Receipts	(3,621)	(5)	1,545	(2,081)	(43)
	Interest Receivable	(5,021)	(5)	1,040	(2,001)	n/a
	Recharges to other services	(334)	_	(245)	(579)	73
	TOTAL INCOME	(6,184)	(5)	1,300	(4,889)	(21)
(3,790)	TOTAL INCOME	(0,164)	(5)	1,300	(4,009)	(21)
2,483	NET CONTROLLABLE COST	2,383	138	1,178	3,699	55
	0					
-	Capital Charges	27	-	-	27	- /
	Intangible Charges REFCUS	-	-	-	-	n/a
-		-	-	-	-	n/a n/a
	Corporate support services bought in	07				
21	TOTAL UNCONTROLLABLE COST	27	-	-	27	-
2,510	NET COST OF SERVICE	2,410	138	1,178	3,726	55
					1	,
-	Contributions to / (from) Earmarked Reserves	-	-	-	-	n/a
-	Contributions to / (from) Capital Reserves:	-	-	-	-	n/a
-	Financing of Capital Expenditure Provision for Repayment of External Loans	-	-	-	-	n/a
_	Contribution to / (from) General Balances	-	-	-	_	n/a n/a
_	TOTAL APPROPRIATIONS	_	_	-	_	n/a
	1.0					
2,510	TOTAL NET EXPENDITURE	2,410	138	1,178	3,726	55
* OTHER VA	RIATIONS IN LEVEL OF EXPENDITURE				ĺ	£000's
	Iget - agreed pressures / service demands					20003
						
						-
	lget - agreed additional income / savings					
	are and licence costs around organisation					(40)
	porate Centre					(52)
Supplies and	JOH VICES					(30)
					ľ	(122)
Other resource						
Cash Limit ad	djustment to cover off loss of court costs income due	e to increased of	collection rate	S		1,300
					ŀ	1,300
						.,000
TOTAL OTH	ER VARIATIONS IN RESOURCE					1,178

DIVISION SUBJECTIVE SUMMARY

RESOURCES FINANCE INVESTMENT AND RISK **CORONERS**

		ORIGINAL	Variations	in Level of	ORIGINAL	
FORECAST		BUDGET		ure on (A)	BUDGET	%
2019/20	DESCRIPTION	2019/20	Inflation	* Other	2020/21	CHANGE
£000's		(A) £000's	(B) £000's	(C) £000's	(D) £000's	(E) %
-	Employees	-	-	-	-	n/
-	Premises related expenditure	-	-	-	-	n/
- 250	Supplies and Services Third Party Payments	-	-	-	-	n,
350	Transfer Payments	350	-	_	350	- n/
-	Transport related expenditure	-	_	-	_	n/
-	Recharges from other services	-	-	-	-	n,
350	TOTAL EXPENDITURE	350	-	-	350	-
-	Government Grants	-	-	-	-	n,
-	Other Grants, reimbursements and contributions	-	=	-	-	n/
-	Customer and Client Receipts Interest Receivable	_	-	-	_	n/ n/
-	Recharges to other services	-	-	-	_	n/
-	TOTAL INCOME	-	-	-	-	n/
	I					
350	NET CONTROLLABLE COST	350	-	-	350	-
-	Capital Charges	-	-	-	-	n/
-	Intangible Charges	-	-	-	-	n/
-	REFCUS Corporate support services bought in	-	-	-	-	n/ n/
	TOTAL UNCONTROLLABLE COST	_			_	n/
					<u> </u>	
350	NET COST OF SERVICE	350	-	-	350	-
	Contributions to / (from) Earmarked Reserves	- 1	-	-	-	n/
	Contributions to / (from) Capital Reserves:	-	=	-	-	n/
	Financing of Capital Expenditure Provision for Repayment of External Loans	=	-	-	-	n/ n/
	Contribution to / (from) General Balances	-	-	_		n/
-	TOTAL APPROPRIATIONS	-	-	-	-	n
250	TOTAL NET EXPENDITURE	350			350	
350	TOTAL NET EXPENDITURE	350	-	-	350	
	ARIATIONS IN LEVEL OF EXPENDITURE dget - agreed pressures / service demands					£000's
Juaicgie but	aget - agreed pressures / service demands					
						-
Strategic bud	dget - agreed additional income / savings					
Other resour	rce changes					-
Other resour	rce changes					-
Other resour	rce changes					-
<u>Other resour</u>	rce changes					
Other resour	rce changes					
Other resour	rce changes					-
Other resour	rce changes					
Other resour	rce changes					-

RESOURCES FINANCE INVESTMENT AND RISK HOUSING BENEFITS

COST CENTRE: C1686Q

DESCRIPTION BUDGET Expenditure on (A) BUDGET 2019/20 Inflation Other control (B) (C) (D) (E) (D) (E) (D) (E) (D) (E) (D) (E) (D) (E) (D) (E) (D) (E) (D) (E)			LODICINAL			0010:::::	
2019/20 DESCRIPTION	FORECAST		ORIGINAL			ORIGINAL	0/2
Employees		DESCRIPTION					
Employees			(A)	(B)	-		
Premises related expenditure			£000's	£000's	£000's	£000's	
1.470 Supplies and Services			-			-	
- Third Party Payments			1.470		_	1,470	11/a -
- Transport related expenditure	-	Third Party Payments	-			-	n/a
- Recharges from other services			180,040		-	180,040	-
179,447 TOTAL EXPENDITURE 181,510 - 181,510 - 181,510 - (179,665) - (179,665) - (179,665) - (179,665) - (179,665) - (179,665) - (179,665) - (1845) -			-			-	n/a
(179,665) Covernment Grants Other Grants, reimbursements and contributions Customer and Client Receipts Interest Receivable In			- 404 540			404.540	n/a
- Other Grants, reimbursements and contributions - Customer and Client Receipts - Interest Receivable - Recharges to other services - Interest Receivable - Recharges to other services - Interest Receivable - Recharges to other services - Interest Receivable - Inte			1	-	-	•	-
Customer and Client Receipts Interest Receivable Recharges to other services (179,865) TOTAL INCOME (181,510) (218) NET CONTROLLABLE COST Capital Charges Intangible Charges Intangible Charges REFCUS Corporate support services bought in TOTAL UNCONTROLLABLE COST	(179,665)				-		-
Interest Receivable	_		(1,045)		-	(1,043)	n/a
(218) NET CONTROLLABLE COST	-	·	-			-	n/a
Capital Charges	-	Recharges to other services	-			-	n/a
- Capital Charges - Intangible Charges - REFCUS - REFCUS - REFCUS - Corporate support services bought in - TOTAL UNCONTROLLABLE COST	(179,665)	TOTAL INCOME	(181,510)	-	-	(181,510)	-
- Capital Charges - Intangible Charges - REFCUS - REFCUS - REFCUS - Corporate support services bought in - TOTAL UNCONTROLLABLE COST	(040)	NET CONTROL LARIE COOT					
Intangible Charges	(218)	NET CONTROLLABLE COST	-	-	-	-	n/a
Intangible Charges	-	Capital Charges	_			-	n/a
- Corporate support services bought in - Infe - TOTAL UNCONTROLLABLE COST Infe (218) NET COST OF SERVICE Infe 218 Contributions to / (from) Earmarked Reserves - Infe - Contributions to / (from) Capital Reserves: - Infe - Provision for Repayment of External Loans - Infe - Provision for Repayment of External Loans - Infe - Contribution to / (from) General Balances - Infe - TOTAL APPROPRIATIONS Infe - TOTAL NET EXPENDITURE Infe - OTHER VARIATIONS IN LEVEL OF EXPENDITURE Strategic budget - agreed additional income / savings Other resource changes - Cother resource changes - Cother resource changes	-	Intangible Charges	-			-	n/a
TOTAL UNCONTROLLABLE COST			-			-	n/a
(218) NET COST OF SERVICE	-		-			-	
218 Contributions to / (from) Earmarked Reserves -	-	TOTAL UNCONTROLLABLE COST	-	-	-	-	n/a
- Contributions to / (from) Capital Reserves: -	(218)	NET COST OF SERVICE	-	-	-	-	n/a
- Contributions to / (from) Capital Reserves: -	, ,						
- Financing of Capital Expenditure - Provision for Repayment of External Loans - Ontribution to / (from) General Balances	218		-			-	n/a
- Provision for Repayment of External Loans - Ontribution to / (from) General Balances - N/2 218 TOTAL APPROPRIATIONS N/2 - TOTAL NET EXPENDITURE N/2 **OTHER VARIATIONS IN LEVEL OF EXPENDITURE Strategic budget - agreed pressures / service demands Strategic budget - agreed additional income / savings Other resource changes - Other resource changes	-		-			-	n/a
- Contribution to / (from) General Balances	_	Provision for Renayment of External Loans					
- TOTAL NET EXPENDITURE n/e **OTHER VARIATIONS IN LEVEL OF EXPENDITURE Strategic budget - agreed pressures / service demands - Strategic budget - agreed additional income / savings Other resource changes n/e	-		-			-	n/a
**OTHER VARIATIONS IN LEVEL OF EXPENDITURE Strategic budget - agreed pressures / service demands	218	TOTAL APPROPRIATIONS	-	-	-	-	n/a
**OTHER VARIATIONS IN LEVEL OF EXPENDITURE Strategic budget - agreed pressures / service demands	_	TOTAL NET EXPENDITURE		_	_	_	n/a
Strategic budget - agreed pressures / service demands Strategic budget - agreed additional income / savings Other resource changes	_	TOTAL NET EXILENDITORE			_	_	11/4
Strategic budget - agreed additional income / savings Other resource changes							£000's
Strategic budget - agreed additional income / savings Other resource changes	Strategic bud	get - agreed pressures / service demands					
Strategic budget - agreed additional income / savings Other resource changes							
Strategic budget - agreed additional income / savings Other resource changes							
Strategic budget - agreed additional income / savings Other resource changes							
Other resource changes	Stratogic bud	get - agreed additional income / sevings					-
- - -	onategic bud	get - agreeu auditional income / savings					
- - -							
- - -							
- - -							
- - -							
- - -							
- - -							-
	Other resource	<u>ce changes</u>					
							-
							_
TOTAL OTHER VARIATIONS IN RESOURCE -							
TOTAL OTHER VARIATIONS IN RESOURCE -							
	TOTAL OTH	ER VARIATIONS IN RESOURCE					

RESOURCES FINANCE INVESTMENT AND RISK FINANCE

COST CENTRE: C1910Q

	ORI	GINAL	Variations	in Level of	ORIGINAL	
FORECAST		DGET	Expenditu		BUDGET	%
2019/20 DESCRIPTION		19/20 (A)	Inflation (B)	* Other (C)	2020/21 (D)	CHANGE (E)
£000's		000's	£000's	£000's	£000's	(L) %
(946) Employees		(922)	57	63	(802)	(13)
2 Premises related expenditure 829 Supplies and Services		-			- 50	n/a
- Third Party Payments		53		-	53 -	- n/a
- Transfer Payments		-			-	n/a
- Transport related expenditure		-			-	n/a
1 Recharges from other services (114) TOTAL EXPENDITURE		(869)	57	63	(749)	n/a
- Government Grants		(609)	31	- 03	(149)	(14) n/a
(72) Other Grants, reimbursements ar	nd contributions	(37)		-	(37)	- 11/a
- Customer and Client Receipts		-		-	-	n/a
- Interest Receivable		(220)			(220)	n/a
(940) Recharges to other services (1,012) TOTAL INCOME		/		-	(220)	-
(1,012) TOTAL INCOME		(257)	-	-	(257)	-
(1,126) NET CONTROLLABLE COST		(1,126)	57	63	(1,006)	(11)
- Capital Charges		-]			-	n/a
- Intangible Charges		-			-	n/a
- REFCUS		- (5.740)		0.750	- (0.000)	n/a
(5,712) Corporate support services boug		(5,712)		2,752	(2,960)	(48)
(5,712) TOTAL UNCONTROLLABLE CO	281	(5,712)	-	2,752	(2,960)	(48)
(6,838) NET COST OF SERVICE		(6,838)	57	2,815	(3,966)	(42)
- Contributions to / (from) Earmark	ed Reserves	_			- 1	n/a
- Contributions to / (from) Capital F	Reserves:	-			-	n/a
- Financing of Capital Expendit		-			-	n/a
 Provision for Repayment of E Contribution to / (from) General E 		-				n/a n/a
- TOTAL APPROPRIATIONS		-	-	-	-	n/a
(6,838) TOTAL NET EXPENDITURE		(6,838)	57	2,815	(3,966)	(42)
* OTHER VARIATIONS IN LEVEL OF EXPEN	DITURE				ĺ	£000's
Strategic budget - agreed pressures / service d	_					20003
Create a permanent head of Finance for the Cl	nildren's, Families & Edu	ıcation				100
						100
Strategic budget - agreed additional income / s	avings_					
Effective Corporate Centre						(52)
Supplies and Services						(30)
						(82)
Other resource changes Reduction in corporate services bought in incorporate services services bought in incorporate services se	me					2,752
Transfer of Budget from HR and Finance Servi)				45
-	,					
						0 70-
						2,797

RESOURCES FINANCE INVESTMENT AND RISK CORPORATE ANTI-FRAUD

COST CENTRE: C1920Q

		ORIGINAL	Variations	in Level of	ORIGINAL	
FORECAST		BUDGET		ure on (A)	BUDGET	%
2019/20	DESCRIPTION	2019/20 (A)	Inflation (B)	* Other (C)	2020/21 (D)	CHANGE (E)
£000's		£000's	£000's	£000's	£000's	%
	Employees Premises related expenditure	535	11	(57)	489	(9)
	Supplies and Services	34	-	-	34	n/a -
-	Third Party Payments	-	-	-	-	n/a
	Transfer Payments	-	-	-	-	n/a
	Transport related expenditure Recharges from other services	-	-	-		n/a n/a
	TOTAL EXPENDITURE	569	11	(57)	523	(8)
(005)	Government Grants	- (00)	-	-	-	n/a
	Other Grants, reimbursements and contributions Customer and Client Receipts	(90) (109)	-	- 53	(90) (56)	(49)
	Interest Receivable	(103)	-	-	(30)	n/a
(100)	Recharges to other services	(94)	-	(6)	(100)	6
(358)	TOTAL INCOME	(293)	-	47	(246)	(16)
206	NET CONTROLLABLE COST	276	11	(10)	277	0
-	Capital Charges		-			n/a
-	Intangible Charges	-	-	-	-	n/a
	REFCUS	-	-	-	-	n/a
	Corporate support services bought in	-	-	-	-	<u>n/a</u>
-	TOTAL UNCONTROLLABLE COST	-	-	-	-	n/a
206	NET COST OF SERVICE	276	11	(10)	277	0
_	Contributions to / (from) Earmarked Reserves	_	-	_	-	n/a
-	Contributions to / (from) Capital Reserves:	-	-	-	-	n/a
-	Financing of Capital Expenditure Provision for Repayment of External Loans	-	-	-	-	n/a
-	Contribution to / (from) General Balances	-	-	-	-	n/a n/a
-	TOTAL APPROPRIATIONS	-	-	-	-	n/a
206	TOTAL NET EXPENDITURE	276	11	(10)	277	0
* OTHER VA	RIATIONS IN LEVEL OF EXPENDITURE				ĺ	£000's
	get - agreed pressures / service demands					20000
Strategic bud	get - agreed additional income / savings					-
	porate Centre					(6)
Supplies and	Services					(4)
						(10)
Other resource	ce changes					(.3)
						-
						-
TOTAL OTH	ER VARIATIONS IN RESOURCE					(10)

RESOURCES CROYDON DIGITAL SERVICES

SERVICE DESCRIPTION

The Croydon Digital Service's purpose is to lead the digital transformation of the council and borough, launching a unifying Digital Strategy for Croydon in 2019/20 and a roadmap of deliverables, with a focus on 3 strategic goals of:

Digital Council – Optimising how the council uses digital design, data and technology to work efficiently, collaborate, make informed decisions, adapt and innovate.

Digital Services - Transforming the relationship between residents and the council by providing online services so good people prefer to use them and can do so unaided.

Digital Borough - Maximising opportunities for digital, data and technology to enhance quality of life and economic growth in our borough. Collaboration and Data - Digital tools will be used to collaborate with organisations across all sectors, make Croydon's data open and share digital assets for the public good.

The service delivers on these objectives by operating and transforming a wide range of digital, data and technology services that enable the council to operate and to deliver on the Corporate Plan. It does this through a broad portfolio of in-house and external project delivery, and outsourced technology services partnerships with multiple ICT and digital specialist vendors; and by operating spend controls and quality assurance processes to ensure all new or renewed digital and technology services meet the Government Digital Service Standard. It also works externally, collaborating with and facilitating the Croydon tech sector community to co-design and co-deliver the digital place agenda. The Communications and Engagement service work to secure Croydon's reputation both locally and nationally as a fantastic place to live, work,

MOVEMENT IN NET EXPENDITURE

		ORIGINAL	Variations	in Level of	ORIGINAL	
COST		BUDGET	Expenditu	ure on (A)	BUDGET	%
CENTRE	SERVICE	2019/20	Inflation	Other	2020/21	CHANGE
		(A)	(B)	(C)	(D)	(E)
		£000's	£000's	£000's	£000's	%
C1616Q	Communications And Engagement	463	23	498	984	113
C1620Q	Transformation	(11,491)	-	54	(11,437)	-
C1622Q	Information Communication Technology	11,524	404	(1,019)	10,909	-
	TOTAL NET SPEND	496	427	(467)	456	113

STAFF ESTABLISHMENT NUMBERS

· · · · · · · · · · · · · · · · · · ·			
	ORIGINAL	ORIGINAL	CHANGE
	BUDGET	BUDGET	IN
SERVICE	2019/20	2020/21	FTE
	FTE STAFF	FTE STAFF	FTE STAFF
Communications And Engagement	24.6	20.6	(4.0)
Transformation	6.0	-	(6.0)
Information Communication Technology	45.0	110.0	65.0
TOTAL FTE STAFF	75.6	130.6	55.0

RESOURCES CROYDON DIGITAL SERVICES

COST CENTRE: C1670P

		ORIGINAL	Variations	in Level of	ORIGINAL	
FORECAST		BUDGET		ire on (A)	BUDGET	%
	DESCRIPTION	2019/20	Inflation	* Other	2020/21	CHANGE
2010/20	BESSIAN FISH	(A)	(B)	(C)	(D)	(E)
£000's		£000's	£000's	£000's	£000's	(L) %
	Employees	4,556	122	2,268	6,946	52
	Premises related expenditure	-	-	-	-	n/a
	Supplies and Services	2,615	306	1,622	4,543	74
	Third Party Payments	5,433	_	(399)	5,034	(7)
	Transfer Payments	-	-	` - ´	-	n/a
-	Transport related expenditure	-	-	-	-	n/a
	Recharges from other services	-	-	-	-	n/a
17,995	TOTAL EXPENDITURE	12,604	428	3,491	16,523	31
	Government Grants	-	-	-	-	n/a
	Other Grants, reimbursements and contributions	-	-	-	-	n/a
	Customer and Client Receipts	(76)	-	-	(76)	
	Interest Receivable	-	-	-	-	n/a
(7,871)	Recharges to other services	(2,421)	(1)	(4,023)	(6,445)	166
(7,936)	TOTAL INCOME	(2,497)	(1)	(4,023)	(6,521)	161
40.050	NET CONTROLLABLE COST	10 107	427	(522)	10,002	(4)
10,059	NET CONTROLLABLE COST	10,107	421	(532)	10,002	(1)
	Capital Charges	2,544		(4.072)	572	(70)
	Intangible Charges	2,544	-	(1,972)	5/2	(78)
	REFCUS	-	-	-	-	n/a n/a
	Corporate support services bought in	(12,155)	-	2,037	(10,118)	(17)
					,	
(9,611)	TOTAL UNCONTROLLABLE COST	(9,611)	-	65	(9,546)	(1)
448	NET COST OF SERVICE	496	427	(467)	456	(8)
(4)	Contributions to / (from) Earmarked Reserves					n/a
	Contributions to / (from) Earmarked Reserves Contributions to / (from) Capital Reserves:	-	-	-	-	n/a n/a
- 1	Financing of Capital Expenditure	-	-	-	-	n/a
- 1	Provision for Repayment of External Loans	-	-	-	-	n/a n/a
- 1	Contribution to / (from) General Balances	-	-	-	-	n/a n/a
	TOTAL APPROPRIATIONS	_				n/a
(4)	TOTAL ALT NOT MATIONS					11/4
444	TOTAL NET EXPENDITURE	496	427	(467)	456	(8)
* OTHER VA	RIATIONS IN LEVEL OF EXPENDITURE					£000's
Strategic bud	get - agreed pressures / service demands					2,000
Strategic bud	get - agreed additional income / savings					(2,596)
Other resource	ce changes					129
						
TOTAL OTHE	ED VARIATIONS IN DESCUESS					(40=)
TOTAL OTH	ER VARIATIONS IN RESOURCE					(467)

RESOURCES CROYDON DIGITAL SERVICES COMMUNICATIONS AND ENGAGEMENT

COST CENTRE: C1616Q

		L op/our:			I ==	
FORECAST		ORIGINAL BUDGET	Variations		ORIGINAL BUDGET	%
2019/20	DESCRIPTION	2019/20	Expenditu Inflation	* Other	2020/21	70 CHANGE
2013/20	BESONII HON	(A)	(B)	(C)	(D)	(E)
£000's		£000's	£000's	£000's	£000's	%
	Employees	1,097	24	71	1,192	9
	Premises related expenditure	-		40	-	n/a
	Supplies and Services Third Party Payments	163		16 11	179 11	10 n/a
	Transfer Payments			- 11	'-'	n/a
	Transport related expenditure	_			_	n/a
	Recharges from other services	-			-	n/a
1,267	TOTAL EXPENDITURE	1,260	24	98	1,382	10
_	Government Grants	_			-	n/a
-	Other Grants, reimbursements and contributions	-			-	n/a
	Customer and Client Receipts	(70)			(70)	-
	Interest Receivable	(070)	(4)	40	-	n/a
	Recharges to other services	(370)	(1)	43	(328)	(11)
(337)	TOTAL INCOME	(440)	(1)	43	(398)	(10)
930	NET CONTROLLABLE COST	820	23	141	984	20
	Canital Charges					1
	Capital Charges Intangible Charges	-			-	n/a n/a
	REFCUS	-			-	n/a
	Corporate support services bought in	(357)		357	-	(100)
(357)	TOTAL UNCONTROLLABLE COST	(357)	-	357	-	(100)
573	NET COST OF SERVICE	463	23	498	984	113
(4)						,
(4) -	Contributions to / (from) Earmarked Reserves Contributions to / (from) Capital Reserves:	-			-	n/a n/a
-	Financing of Capital Expenditure					n/a
_	Provision for Repayment of External Loans	_			_	n/a
-	Contribution to / (from) General Balances	-			-	n/a
(4)	TOTAL APPROPRIATIONS	-	-	-	-	n/a
569	TOTAL NET EXPENDITURE	463	23	498	984	113
* OTHER VA	RIATIONS IN LEVEL OF EXPENDITURE				ſ	£000's
	get - agreed pressures / service demands					2000 S
					ŀ	
Strategic bud	get - agreed additional income / savings				ŀ	
Effective Cor	porate Centre					(10)
	services reduction					(7)
					ŀ	(17)
Other resource						
	Information Communication Technology (RED 6.5)					158
Decrease in o	corporate services bought in income					357
						515
TOTAL OTH	ER VARIATIONS IN RESOURCE					498

RESOURCES CROYDON DIGITAL SERVICES TRANSFORMATION

COST CENTRE: C1620Q

		LODICINAL	\/ · · ·		ODIO::::	
EODECAST		ORIGINAL BUDGET	Variations		ORIGINAL BUDGET	%
FORECAST	DESCRIPTION	1		re on (A) * Other	2020/21	% CHANGE
2019/20	DESCRIPTION	2019/20	Inflation	-		
£000's		(A) £000's	(B) £000's	(C) £000's	(D) £000's	(E) %
	Employees	375	£000 S	(375)	2000 S	(100)
105	Premises related expenditure	3/3	-	(3/3)	_ [(100) n/a
	Supplies and Services	1	-		-	n/a (100)
32	Third Party Payments	'	-	(1)	-	, ,
-	Transfer Payments	-	-	-	-	n/a
_	Transport related expenditure	-	-	-	-	n/a
10	Recharges from other services	-	-	_	-	n/a
		-	-		-	n/a
215	TOTAL EXPENDITURE	376	-	(376)	-	(100)
_	Government Grants	-	-	_	-	n/a
-	Other Grants, reimbursements and contributions	-	-	-	-	n/a
-	Customer and Client Receipts	-	-	-	-	n/a
-	Interest Receivable	-	-	-	-	n/a
(215)	Recharges to other services	(363)	-	363	-	(100)
(215)	TOTAL INCOME	(363)	_	363	_	(100)
(210)	TOTAL INCOME	(505)		303	_	(100)
	NET CONTROLL (T) T COST			****	ı	
-	NET CONTROLLABLE COST	13	-	(13)	-	(100)
	Capital Charges	21		8	29	38
_	Intangible Charges		-	°	29	n/a
Ī	REFCUS		-	_		n/a
_	· · · · · · · · · · · · · · · · · · ·	(11,525)	-	- 59	(11,466)	n/a (1)
<u> </u>	Corporate support services bought in	1 '				
-	TOTAL UNCONTROLLABLE COST	(11,504)	-	67	(11,437)	(1)
-	NET COST OF SERVICE	(11,491)	-	54	(11,437)	(0)
-	Contributions to / (from) Earmarked Reserves	-	-	-	-	n/a
-	Contributions to / (from) Capital Reserves:	-	-	-	-	n/a
-	Financing of Capital Expenditure	-	-	-	-	n/a
-	Provision for Repayment of External Loans	-	-	-	-	n/a
-	Contribution to / (from) General Balances	-	-	-	-	n/a
-	TOTAL APPROPRIATIONS	-	-	-	-	n/a
	I	1				
-	TOTAL NET EXPENDITURE	(11,491)	-	54	(11,437)	(0)
* OTHER VA	RIATIONS IN LEVEL OF EXPENDITURE				ſ	£000's
	Iget - agreed pressures / service demands					£000 S
Strategic bud	iget - agreed pressures / service demands					
					ŀ	_
Strategic bud	lget - agreed additional income / savings				ŀ	-
on alegic buc	igot agreed additional income / savirigs					
					ŀ	
Other resource	ce changes				ŀ	-
	udget to Information Communication Technology (s	ee RFD 6 5)				(13)
	Capital charges	0.0)				8
	corporate services bought in income					59
Doordage iii	corporate services bought in income					39
					ľ	54
TOTAL OTH	ER VARIATIONS IN RESOURCE					54

RESOURCES CROYDON DIGITAL SERVICES INFORMATION COMMUNICATION TECHNOLOGY

COST CENTRE: C1622Q

FORFOACT		ORIGINAL	Variations		ORIGINAL	0/
FORECAST 2019/20	DESCRIPTION	BUDGET 2019/20	Expenditu Inflation	re on (A) * Other	BUDGET 2020/2021	% CHANGE
2010/20	BESOKII FION	(A)	(B)	(C)	(D)	(E)
£000's		£000's	£000's	£000's	£000's	%
	Employees Premises related expenditure	3,084	98	2,572	5,754	87
	Supplies and Services	2,451	306	1,607	4,364	n/a 78
	Third Party Payments	5,433	-	(410)	5,023	(8)
	Transfer Payments	-	-	-	-	n/a
	Transport related expenditure Recharges from other services	-	-	-	-	n/a n/a
	TOTAL EXPENDITURE	10,968	404	3,769	15,141	38
10,313	Government Grants	10,966	404	3,709	15,141	
_	Other Grants, reimbursements and contributions	_	-	-	-	n/a n/a
-	Customer and Client Receipts	(6)	-	-	(6)	-
	Interest Receivable		=.	-		n/a
	Recharges to other services	(1,688)	-	(4,429)	(6,117)	262
(7,384)	TOTAL INCOME	(1,694)	-	(4,429)	(6,123)	261
0.120	NET CONTROLLABLE COST	9,274	404	(660)	9,018	(2)
9,129	NET CONTROLLABLE COST	9,274	404	(660)	9,010	(3
-	Capital Charges	2,523	-	(1,980)	543	(78)
2,544	Intangible Charges	-	-	-	-	n/a
(11 798)	REFCUS Corporate support services bought in	(273)	-	- 1,621	- 1,348	n/a (594)
	TOTAL UNCONTROLLABLE COST	2,250	_	(359)	1,891	(16)
(0,201)	TOTAL GROOM NOLLABLE GOOT	2,200		(000)	1,001	(10)
(125)	NET COST OF SERVICE	11,524	404	(1,019)	10,909	(5)
	Contributions to / (from) Earmarked Reserves	1				-1-
_	Contributions to / (from) Earmarked Reserves Contributions to / (from) Capital Reserves:					n/a n/a
_	Financing of Capital Expenditure	_			_	n/a
-	Provision for Repayment of External Loans	-			-	n/a
-	Contribution to / (from) General Balances	-			-	n/a
-	TOTAL APPROPRIATIONS	-	-	-	-	n/a
(125)	TOTAL NET EXPENDITURE	11,524	404	(1,019)	10,909	(5)
* OTHER VA	ARIATIONS IN LEVEL OF EXPENDITURE					£000's
Strategic bud	dget - agreed pressures / service demands					20000
Croydon Dig	ital Services Investment into the division to deliver	the Digital Stra	ategy			2,000
						2,000
	dget - agreed additional income / savings					(470
	rision of work mobile phones ructure in Croydon Digital Services					(170 (463
	ent on lampposts					(30
	lability and volume of hardware purchases					(150
	system and replace with new digital platform					(35
Cease softwa	are and licence costs around organisation					(275
	n of costs in the division					(1,000
	porate Centre					(286
Supplies and	I services reduction					(170
Otherm						(2,579
Other resour	<u>ce changes</u> udget from Information Communication Technolog	v (see RFD 6	5)			13
	Capital Charges	, (555 NED 0.	~,			(1,980
Increase in C	Corporate Services bought in expenditure					1,621
	Budget to Croydon Design Service (see RED7.11)					64
ransfer to C	Communications and Engagement (RED 6.3)					(158
						(440
TOTAL OTH	ER VARIATIONS IN RESOURCE					(1,019
II U I AL U I II	ILIN VARIATIONS IN RESUURCE					(1,019)

RESOURCES LAW AND GOVERNANCE

SERVICE DESCRIPTION

Croydon Legal Services (CLS), forming part of the Law and Governance Division, is structured across three main teams:

Litigation and Corporate Legal dealing with litigation, housing and corporate governance.

Commercial and Property Legal dealing with commercial, property, planning and internal legal support to major projects.

Social Care and Education Legal dealing with child protection, adult social care and education.

A new contract for specified external services commenced on 1 January 2018 for five years, establishing a strategic partnering arrangement with a single legal provider. A legal business manager has contract management responsibility for the contract, providing dedicated support to instructing officers and a gatekeeping role to ensure the cost effectiveness of legal services from the strategic partner.

The Division also includes the Mayoral Office service. This service provides a full range of private office services to enable the Mayor to carry out and achieve their core duties. This service includes time and diary management, providing information and coordinating briefings, correspondence handling, managing casework and community visits and supporting key meetings.

Democratic Services & Scrutiny is responsible for the management and delivery of the council's formal decision making meetings. The service also leads on the management and delivering school admission appeals and programme manages the delivery of recommendations arising from Croydon's recent Governance Review.

The Electoral Services team maintains the register of electors and organises the running of elections and referenda

MOVEMENT IN NET EXPENDITURE

		ORIGINAL	Variations in Level of		ORIGINAL	
COST		BUDGET	Expenditu	ıre on (A)	BUDGET	%
CENTRE	SERVICE	2019/20	Inflation	Other	2020/21	CHANGE
		(A)	(B)	(C)	(D)	(E)
		£000's	£000's	£000's	£000's	%
C1636Q	Democratic	3,064	12	(413)	2,663	(13)
C1638Q	Electoral	260	3	350	613	136
C1646Q	Leaders Office	155	2	-	157	1
C1690Q	Civic Event Fund	31	-	-	31	-
C1950Q	Legal Business Management	533	6	-	539	1
C1952Q	Litigation And Corporate Legal	(409)	14	-	(395)	(3)
C1954Q	Commercial And Property Legal	(434)	8	(137)	(563)	30
C1956Q	Social Care And Education Legal	(1,071)	22	-	(1,049)	(2)
C1951Q	Information Management	425	7	(64)	368	(13)
	TOTAL NET SPEND	2,554	74	(264)	2,364	(7)

STAFF ESTABLISHMENT NUMBERS

	ORIGINAL	ORIGINAL	CHANGE
	BUDGET	BUDGET	IN
SERVICE	2019/20	2020/21	FTE
	FTE STAFF	FTE STAFF	FTE STAFF
Democratic	9.0	9.5	0.5
Electoral	5.3	5.0	(0.3)
Leaders Office	3.0	3.0	-
Legal Business Management	8.0	12.0	4.0
Litigation And Corporate Legal	12.0	10.0	(2.0)
Commercial And Property Legal	6.2	7.2	1.0
Social Care And Education Legal	16.5	18.8	2.3
Information Management	10.0	10.0	-
TOTAL FTE STAFF	70.0	75.5	5.5

DIVISION SUBJECTIVE SUMMARY

RESOURCES LAW AND GOVERNANCE

COST CENTRE: C1675P

T	ORIGINAL	Variations	in Level of	ORIGINAL	
r	BUDGET			BUDGET	%
DESCRIPTION	2019/20	Inflation	* Other	2020/21	CHANGE
	(A)	(B)	(C)	(D)	(E)
	£000's	£000's	£000's	£000's	%
Employees	3,399	67	15	3,481	2
Premises related expenditure	7	1	· - '	7	
Supplies and Services	2,006		388	2,394	19
Third Party Payments	6		150	156	2,500
Transfer Payments	-		- '	- J	n/a
	34		- '	34	-
Recharges from other services	37		(14)	23	(38)
TOTAL EXPENDITURE	5,489	67	539	6,095	11
) Government Grants	-	-	- '	- 1	n/a
Other Grants, reimbursements and contributions	-		- '	- 1	n/a
Customer and Client Receipts	(13)		- '	(13)	-
Interest Receivable	-		-	- 1	n/a
Recharges to other services	(4,259)		(37)	(4,296)	1
TOTAL INCOME	(4,272)	-	(37)	(4,309)	1
NET CONTROLLABLE COST	1,217	67	502	1,786	47
Conital Charges		 _	_ _		n/a
	_	_		[_ J	n/a
	_	_	1 - '	[_ J	n/a
1	912	_	(702)	210	(77)
TOTAL UNCONTROLLABLE COST	912	_	(702)	1	(77)
	·				
NET COST OF SERVICE	2,129	67	(200)	1,996	(6)
Contributions to / (from) Formarked Posenies					n/a
	-	, - J	- '	[- J	1
	1 []	. []	[]	[]	n/a
	1 []	[]	[]	[]	n/a
	1 []		1 - 1	1 1	n/a n/a
<u> </u>	-		_		n/a
TOTAL ALT NOT MATIONS	1				1,,4
)))))	Employees Premises related expenditure Supplies and Services Third Party Payments Transfer Payments Transport related expenditure Recharges from other services TOTAL EXPENDITURE Government Grants Other Grants, reimbursements and contributions Customer and Client Receipts Interest Receivable Recharges to other services TOTAL INCOME NET CONTROLLABLE COST Capital Charges Intangible Charges REFCUS Corporate support services bought in TOTAL UNCONTROLLABLE COST	DESCRIPTION BUDGET 2019/20 (A) £000's Employees Premises related expenditure 7 Supplies and Services Third Party Payments 7 Transport related expenditure 8 Recharges from other services 37 TOTAL EXPENDITURE 9 Government Grants Customer and Client Receipts Interest Receivable Recharges to other services 1 TOTAL INCOME 1 Capital Charges Intangible Charges REFCUS Corporate support services bought in 1 TOTAL UNCONTROLLABLE COST 1 NET COST OF SERVICE 2,129 Contributions to / (from) Capital Reserves: Financing of Capital Expenditure Provision for Repayment of External Loans Contribution to / (from) General Balances - Contribution to / (from) General Balances - Contribution to / (from) General Balances - Contribution to / (from) General Balances - Contribution to / (from) General Balances - Contribution to / (from) General Balances - Contribution to / (from) General Balances - Contribution to / (from) General Balances - Contribution to / (from) General Balances - Contributions to / (from) General B	DESCRIPTION	DESCRIPTION	DESCRIPTION

* OTHER VARIATIONS IN LEVEL OF EXPENDITURE	£000's
Strategic budget - agreed pressures / service demands	600
Strategic budget - agreed additional income / savings	(137)
Other resource changes	(727)
TOTAL OTHER VARIATIONS IN RESOURCE	(264)

RESOURCES LAW AND GOVERNANCE DEMOCRATIC

COST CEN	NTRE: C1636Q					
		ORIGINAL		in Level of	ORIGINAL	٥,
FORECAST 2019/20	DESCRIPTION	BUDGET 2019/20	Expenditu Inflation	ure on (A) * Other	BUDGET 2020/21	% CHANGE
2019/20	DESCRIPTION	(A)	(B)	(C)	(D)	(E)
£000's		£000's	£000's	£000's	£000's	%
	Employees	594	12	16	622	5
	Premises related expenditure Supplies and Services	6 1,665	-	287	6 1,952	- 17
1,713	Third Party Payments	1,005	-	201	1,952	n/a
-	Transfer Payments	-	-	-	-	n/a
	Transport related expenditure	6	-	-	6	-
	Recharges from other services	26	-	(14)	12	(54)
2,362	TOTAL EXPENDITURE	2,297	12	289	2,598	13
-	Government Grants	-	=	-	-	n/a
(42)	Other Grants, reimbursements and contributions	(42)	-	-	(42)	n/a
(13)	Customer and Client Receipts Interest Receivable	(13)	-	-	(13)	- n/a
(207)	Recharges to other services	(132)	-	-	(132)	-
	TOTAL INCOME	(145)	-	=	(145)	-
2,142	NET CONTROLLABLE COST	2,152	12	289	2,453	14
		1				
-	Capital Charges Intangible Charges	-	-	-	-	n/a n/a
-	REFCUS	_	-	_	_	n/a
912	Corporate support services bought in	912	-	(702)	210	(77)
912	TOTAL UNCONTROLLABLE COST	912	-	(702)	210	(77)
3,054	NET COST OF SERVICE	3,064	12	(413)	2,663	(13)
	Contributions to / (from) Earmarked Reserves					n/a
	Contributions to / (from) Capital Reserves:					n/a
	Financing of Capital Expenditure	_			_	n/a
	Provision for Repayment of External Loans	-			-	n/a
	Contribution to / (from) General Balances	-			-	n/a
-	TOTAL APPROPRIATIONS	-	-	-	-	n/a
3,054	TOTAL NET EXPENDITURE	3,064	12	(413)	2,663	(13)
	RIATIONS IN LEVEL OF EXPENDITURE					£000's
	dget - agreed pressures / service demands Review Implementation					250
	·					
Strategic buc	dget - agreed additional income / savings					250
Otrategic but	iget - agreed additional income / savings					
Other reserve	oo ahangas					-
<u>Other resour</u> Realignment	<u>ce cnanges</u> of base budgets					39
	Corporate Services Bought-In Expedniture					(702)
	•					, ,
						(663)
TOTAL OTH	ER VARIATIONS IN RESOURCE					(413)
						, -/

RESOURCES LAW AND GOVERNANCE ELECTORAL

COST CENTRE: C1638Q

Cooperation	% CHANGE (E) % 62 - 112 3,000 n/a n/a 136 n/a n/a n/a
2019/20 DESCRIPTION	CHANGE (E) % 62 - 112 3,000 n/: n/: 136 n/: n/: n/:
E000's	(E) % 62 112 3,000 n/a n/a 136 n/a n/a
£000's £000's £000's £000's £000's £000's 379 Employees 164 3 3 99 266 100 Premises related expenditure 1 -	% 62 - 112 3,000 n/: n/: 136 n/: n/: n/:
164 3 99 266 100 Premises related expenditure	62 - 112 3,000 n/a n/a 136 n/a n/a
100 Premises related expenditure	- 112 3,000 n/: n/: 136 n/: n/:
19 1 1 19 1 19 1 19 1 1	3,000 n/s n/s n/s 136 n/s n/s
- Transfer Payments - Transport related expenditure - Transpor	n/: n/: n/: 136 n/: n/:
Transport related expenditure	n/: n/: 136 n/: n/:
14 Recharges from other services	n/a 136 n/a n/a n/a
1,013 TOTAL EXPENDITURE 260 3 350 613 (257) Government Grants	136 n/a n/a n/a
(257) Government Grants (105) Other Grants, reimbursements and contributions (37) Customer and Client Receipts	n/a n/a n/a
Other Grants, reimbursements and contributions - - - -	n/a n/a
Customer and Client Receipts	n/a
Interest Receivable	
Capital Charges	
Capital Charges	n/a
- Capital Charges	n/a
- Intangible Charges - REFCUS - Corporate support services bought in - TOTAL UNCONTROLLABLE COST - Contributions to / (from) Earmarked Reserves - Contributions to / (from) Capital Reserves: - Financing of Capital Expenditure - Provision for Repayment of External Loans - Contribution to / (from) General Balances - TOTAL APPROPRIATIONS - TOTAL NET EXPENDITURE Strategic budget - agreed pressures / service demands	136
- Intangible Charges - REFCUS - Corporate support services bought in - TOTAL UNCONTROLLABLE COST - Contributions to / (from) Earmarked Reserves - Contributions to / (from) Capital Reserves: - Financing of Capital Expenditure - Provision for Repayment of External Loans - Contribution to / (from) General Balances - TOTAL APPROPRIATIONS - TOTAL NET EXPENDITURE Strategic budget - agreed pressures / service demands	1
- REFCUS - Corporate support services bought in - TOTAL UNCONTROLLABLE COST	n/a n/a
- Corporate support services bought in	n/a
- TOTAL UNCONTROLLABLE COST	n/a
- Contributions to / (from) Earmarked Reserves	n/a
- Contributions to / (from) Capital Reserves:	136
- Contributions to / (from) Capital Reserves:	
- Financing of Capital Expenditure	n/a
- Provision for Repayment of External Loans	n/a n/a
- Contribution to / (from) General Balances	n/a
614 TOTAL NET EXPENDITURE 260 3 350 613 * OTHER VARIATIONS IN LEVEL OF EXPENDITURE Strategic budget - agreed pressures / service demands	n/a
* OTHER VARIATIONS IN LEVEL OF EXPENDITURE Strategic budget - agreed pressures / service demands	n/a
* OTHER VARIATIONS IN LEVEL OF EXPENDITURE Strategic budget - agreed pressures / service demands	136
Strategic budget - agreed pressures / service demands	00001
	£000's
	350
	350
Strategic budget - agreed additional income / savings	
Other resource changes	-
one resource changes	
TOTAL OTHER VARIATIONS IN RESOURCE	-

DIVISION SUBJECTIVE SUMMARY

RESOURCES LAW AND GOVERNANCE MAYORS OFFICE

COST CE	NTRE: C1646Q					
	I	ORIGINAL	Variations	in Level of	ORIGINAL	
FORECAST		BUDGET		ıre on (A)	BUDGET	%
2019/20	DESCRIPTION	2019/20	Inflation	* Other	2020/21	CHANGE
£000's		(A) £000's	(B) £000's	(C) £000's	(D) £000's	(E) %
	Employees	104	2	-	106	2
	Premises related expenditure	-	-	-	-	n/a
	Supplies and Services	24	-	-	24	-
	Third Party Payments	-	=	-	-	n/a
	Transfer Payments Transport related expenditure	27	-	-	27	n/a
3	Recharges from other services	-	_	-		n/a
	TOTAL EXPENDITURE	155	2	-	157	1
-	Government Grants	-	-	-	-	n/a
-	Other Grants, reimbursements and contributions	-	-	-	-	n/a
-	Customer and Client Receipts Interest Receivable	-	-	-	-	n/a
	Recharges to other services	-	-	-	_	n/a n/a
-	TOTAL INCOME	-	-	-	-	n/a
204	NET CONTROLLABLE COST	155	2	=	157	1
-	Capital Charges	<u> </u>	-	-	-	n/a
-	Intangible Charges	-	-	-	-	n/a
-	REFCUS	-	-	-	-	n/a
-	Corporate support services bought in	-	-		-	n/a
-	TOTAL UNCONTROLLABLE COST	-	-	-	-	n/a
204	NET COST OF SERVICE	155	2	-	157	1
-	Contributions to / (from) Earmarked Reserves				_	n/a
-	Contributions to / (from) Capital Reserves:	_	-	-	_	n/a
-	Financing of Capital Expenditure	-	-	-	-	n/a
-	Provision for Repayment of External Loans	-	-	-	-	n/a
-	Contribution to / (from) General Balances	-	-	-	-	n/a
-	TOTAL APPROPRIATIONS	-	-	-	-	n/a
204	TOTAL NET EXPENDITURE	155	2	-	157	1
* OTHER VA	RIATIONS IN LEVEL OF EXPENDITURE					£000's
	dget - agreed pressures / service demands					20003
						-
Strategic bud	dget - agreed additional income / savings					
-	· · · ·					
Other resour	ce changes					-
Other resour	oc changes					
						-
TOTAL OTH	ER VARIATIONS IN RESOURCE					-

DIVISION SUBJECTIVE SUMMARY

RESOURCES LAW AND GOVERNANCE CIVIC EVENT FUND SUMMARY

COST CENTRE: C1690Q

		Labiania				
		ORIGINAL	Variations		ORIGINAL	0.4
FORECAST		BUDGET		re on (A)	BUDGET	% CHANGE
2019/20	DESCRIPTION	2019/20	Inflation	* Other	2020/21	
£000's		(A) £000's	(B) £000's	(C) £000's	(D) £000's	(E)
£000 S	Employees	£000 S	£000 S	£000 S	£000 S	%
	Employees Premises related expenditure	-	-	-	-	n/a
		- 20	-	-	- 20	n/a
	Supplies and Services	30	-	-	30	-
	Third Party Payments	1	-	-	1	-,
	Transfer Payments	-	-	-	-	n/
	Transport related expenditure	-	-	-	-	n/
	Recharges from other services	-	-	-	-	n/
32	TOTAL EXPENDITURE	31	-	-	31	-
_	Government Grants	_	_	_	_	n/
_	Other Grants, reimbursements and contributions	_	_	_	_	n/
	Customer and Client Receipts	_	_	_	_	n/s
_	Interest Receivable	_	_	_	_	n/
	Recharges to other services	_	_	_	_	n/
	†					
-	TOTAL INCOME	-	-	-	-	n/
		1			1	
32	NET CONTROLLABLE COST	31	-	-	31	-
-	Capital Charges	- 1	-		- 1	n/s
-	Intangible Charges	-	-	-	-	n/
	REFCUS	-	_	_	-	n/
_	Corporate support services bought in	-	_	_	-	n/
	TOTAL UNCONTROLLABLE COST	_	_	_	_	n/
	TOTAL ON ON THOLEADEL GOOT					- 11/
00	NET 000T OF 0EDWOF	0.4			0.4	
32	NET COST OF SERVICE	31	-	-	31	-
	[Ot-: t	1			1	1
-	Contributions to / (from) Earmarked Reserves	-	-	-	-	n/
	Contributions to / (from) Capital Reserves:	-	-	-	-	n/
-	Financing of Capital Expenditure	-	-	-	-	n/
-	Provision for Repayment of External Loans	-	-	-	-	n/
-	Contribution to / (from) General Balances	-	-	-	-	n/
-	TOTAL APPROPRIATIONS	-	-	-	-	n/
32	TOTAL NET EXPENDITURE	31	-	-	31	-
OTHER VA	RIATIONS IN LEVEL OF EXPENDITURE				ĺ	£000's
Strategic buc	lget - agreed pressures / service demands					
						-
Strategic bud	lget - agreed additional income / savings					
-						
ther resour	ce changes					
ALTOI TOCCUI	oo onangoo					_
						-
	ER VARIATIONS IN RESOURCE					-

RESOURCES LAW AND GOVERNANCE LEGAL BUSINESS MANAGEMENT

COST CENTRE: C1950Q

		ORIGINAL	Variations	in Level of	ORIGINAL	
FORECAST		BUDGET	Expenditu		BUDGET	%
2019/20	DESCRIPTION	2019/20	Inflation	* Other	2020/21	CHANGE
00001		(A)	(B)	(C)	(D)	(E)
£000's	Cremie ve ee	£000's	£000's	£000's	£000's	%
200	Employees Premises related expenditure	324	6	-	330	2 n/a
184	Supplies and Services	197	_	_	197	11/6
	Third Party Payments	-	_	_	-	n/a
_	Transfer Payments	-	-	_	_	n/a
1	Transport related expenditure	1	-	-	1	-
11	Recharges from other services	11	-	-	11	-
762	TOTAL EXPENDITURE	533	6	-	539	1
-	Government Grants	_	_	-	_	n/a
-	Other Grants, reimbursements and contributions	-	-	_	_	n/s
-	Customer and Client Receipts	-	-	-	-	n/a
-	Interest Receivable	-	-	-	-	n/
(11)	Recharges to other services	-	-	-	-	n/
(11)	TOTAL INCOME	-	-	=	-	n/
751	NET CONTROLLABLE COST	533	6	-	539	1
	Conital Charges					,
=	Capital Charges Intangible Charges	-	-	-	-	n/
-	REFCUS	<u> </u>	-	-		n/ n/
-	Corporate support services bought in		_	_		n/
	TOTAL UNCONTROLLABLE COST	_	_	_		n/
	TOTAL GROONTROLLABLE COST	_	-		_	11/
751	NET COST OF SERVICE	533	6	-	539	1
	Contributions to / (from) Earmarked Reserves	_	_		_	n/
	Contributions to / (from) Capital Reserves:	_	_	_	_	n/
	Financing of Capital Expenditure	-	-	-	-	n/
	Provision for Repayment of External Loans	-	-	-	-	n/
	Contribution to / (from) General Balances	-	-	-	-	n/
-	TOTAL APPROPRIATIONS	-	-	-	-	n/
751	TOTAL NET EXPENDITURE	533	6	-	539	1
OTHER VA	ARIATIONS IN LEVEL OF EXPENDITURE	<u>'</u>	<u>'</u>		,	£000's
	dget - agreed pressures / service demands					20003
J	<u> </u>					
Strategic bud	dget - agreed additional income / savings					
						-
Other resour	ce changes					
	ER VARIATIONS IN RESOURCE					-

RESOURCES LAW AND GOVERNANCE LITIGATION AND CORPORATE LEGAL

	DESCRIPTION	ORIGINAL BUDGET 2019/20 (A)	Variations Expenditu Inflation (B)		ORIGINAL BUDGET 2020/21 (D)	% CHANGE
£000's		£000's	(D) £000's	£000's	£000's	(E) %
565	Employees	675	14	-	689	2
	Premises related expenditure	-	-	-	-	n/
	Supplies and Services Third Party Payments		-	-		n/ n/
-	Transfer Payments	-	-	_	_	n/
	Transport related expenditure	-	-	-	-	n/
	Recharges from other services	-	-	-	-	n/
	TOTAL EXPENDITURE	675	14	-	689	
	Government Grants Other Grants, reimbursements and contributions	-	-	-	-	n/ n/
	Customer and Client Receipts	_	-	-	_	n,
	Interest Receivable	-	-	-	-	n/
	Recharges to other services	(1,084)	-	-	(1,084)	
(1,084)	TOTAL INCOME	(1,084)	-	-	(1,084)	-
(511)	NET CONTROLLABLE COST	(409)	14	-	(395)	(;
	Capital Charges		_			n,
-	Intangible Charges	-		-	-	n/
	REFCUS	-	-	-	-	n/
-	Corporate support services bought in	-	-	-	-	n/
-	TOTAL UNCONTROLLABLE COST	-	-	-	-	n
(511)	NET COST OF SERVICE	(409)	14	-	(395)	(;
	Contributions to / (from) Earmarked Reserves		_			n,
	Contributions to / (from) Capital Reserves:	_	-	-		n/
-	Financing of Capital Expenditure	-	-	-	-	n/
-	Provision for Repayment of External Loans	-	-	=	-	n
	Contribution to / (from) General Balances	-	-	-	-	n
-	TOTAL APPROPRIATIONS	-	-	-	-	n,
	TOTAL NET EXPENDITURE	(409)	14	-	(395)	-
(511)		(400)			(555)	(
OTHER VA	RIATIONS IN LEVEL OF EXPENDITURE	(400)			(655)	£000's
OTHER VA	L	(400)				
OTHER VA trategic bud	RIATIONS IN LEVEL OF EXPENDITURE	(100)				
OTHER VA rategic bud	RIATIONS IN LEVEL OF EXPENDITURE get - agreed pressures / service demands	(100)				
OTHER VA	RIATIONS IN LEVEL OF EXPENDITURE get - agreed pressures / service demands	(100)				
OTHER VA rategic bud	RIATIONS IN LEVEL OF EXPENDITURE Iget - agreed pressures / service demands	(100)				
OTHER VA trategic bud	RIATIONS IN LEVEL OF EXPENDITURE Iget - agreed pressures / service demands					
OTHER VA	RIATIONS IN LEVEL OF EXPENDITURE Iget - agreed pressures / service demands					

RESOURCES LAW AND GOVERNANCE COMMERCIAL AND PROPERTY LEGAL

		ORIGINAL	Variations		ORIGINAL	
FORECAST		BUDGET	Expenditu		BUDGET	%
2019/20	DESCRIPTION	2019/20	Inflation	* Other	2020/21	CHANGE
£000's		(A) £000's	(B) £000's	(C) £000's	(D) £000's	(E) %
	Employees	422	8	(100)	330	(22
	Premises related expenditure	-	-	-	-	n/a
3	Supplies and Services	-	-	-	-	n/
-	Third Party Payments	-	-	=	-	n/
-	Transfer Payments Transport related expenditure	-	-	-	-	n/.
- 80	Recharges from other services	_	-	-	-	n/ n/
	TOTAL EXPENDITURE	422	8	(100)	330	(22
710	Government Grants	722	0	(100)	330	n/
-	Other Grants, reimbursements and contributions	_ [_ [-	-	n/
_	Customer and Client Receipts	_	_	_	_	n/
-	Interest Receivable	-	-	-	-	n/
	Recharges to other services	(856)	-	(37)	(893)	4
(856)	TOTAL INCOME	(856)	-	(37)	(893)	4
(438)	NET CONTROLLABLE COST	(434)	8	(137)	(563)	30
	Capital Charges		_		_ [n/
	Intangible Charges	[]	-	-	-	n/
_	REFCUS	-	-	-	-	n/
-	Corporate support services bought in	-	-	-	-	n/
-	TOTAL UNCONTROLLABLE COST	-	-	-	-	n/
(438)	NET COST OF SERVICE	(434)	8	(137)	(563)	30
	Contributions to / (from) Earmarked Reserves	1				n/
-	Contributions to / (from) Capital Reserves:	_ [_ [-	-	n/ n/
-	Financing of Capital Expenditure	-	-	-	-	n/
-	Provision for Repayment of External Loans	-	-	-	-	n/
-	Contribution to / (from) General Balances	-	-	-	-	n/
-	TOTAL APPROPRIATIONS	-	-	-	-	n/
(438)	TOTAL NET EXPENDITURE	(434)	8	(137)	(563)	30
	RIATIONS IN LEVEL OF EXPENDITURE					£000's
strategic bud	dget - agreed pressures / service demands					
					-	-
	lget - agreed additional income / savings					// **
	of Staff in Legal and Governance division porate Centre					(100 (23
	services reduction					(14
						()
					-	(137
Other resour	<u>ce changes</u>				-	
					-	-

RESOURCES LAW AND GOVERNANCE SOCIAL CARE AND EDUCATION LEGAL

		ORIGINAL		in Level of	ORIGINAL	
FORECAST 2019/20	DESCRIPTION	BUDGET 2019/20	Expenditu Inflation	re on (A) * Other	BUDGET 2020/21	% CHANGE
2019/20	DEGGIN HON	(A)	(B)	(C)	(D)	(E)
£000's		£000's	£000's	£000's	£000's	%
994	Employees	1,116	22	-	1,138	2
-	Premises related expenditure Supplies and Services	-	-	-		n/a n/a
-	Third Party Payments	-	-	-	-	n/a
-	Transfer Payments	-	-	-	-	n/a
-	Transport related expenditure	-	-	-	-	n/a
	Recharges from other services	- 1 110	-	-	- 4 400	n/a
1,044	TOTAL EXPENDITURE	1,116	22	-	1,138	2
-	Government Grants Other Grants, reimbursements and contributions	-	-	-	-	n/a n/a
-	Customer and Client Receipts	- 1	-	-		n/a
-	Interest Receivable	-	-	1	-	n/a
(2,187)	Recharges to other services	(2,187)	-	-	(2,187)	-
(2,187)	TOTAL INCOME	(2,187)	-	-	(2,187)	-
(1,143)	NET CONTROLLABLE COST	(1,071)	22	-	(1,049)	(2)
_	Capital Charges		-	_	- 1	n/a
-	Intangible Charges	-	-	-	-	n/a
-	REFCUS	-	-	-	-	n/a
-	Corporate support services bought in	-	-	-	-	n/a
-	TOTAL UNCONTROLLABLE COST	-	-	=	-	n/a
(1,143)	NET COST OF SERVICE	(1,071)	22	-	(1,049)	(2)
	Contributions to / (from) Earmarked Reserves	- 1	_	-	- 1	n/a
-	Contributions to / (from) Capital Reserves:	-	-	-	-	n/a
-	Financing of Capital Expenditure	-	-	-	-	n/a
-	Provision for Repayment of External Loans Contribution to / (from) General Balances	-	-	-	-	n/a n/a
_	TOTAL APPROPRIATIONS	-	-	-	-	n/a
(4.440)	TOTAL NET EXPENDITURE	(4.074)	00		(4.040)	(0)
(1,143)	TOTAL NET EXPENDITURE	(1,071)	22	-	(1,049)	(2)
	ARIATIONS IN LEVEL OF EXPENDITURE dget - agreed pressures / service demands					£000's
otrategic but	aget - agreed pressures / service demands					
Strategic bug	dget - agreed additional income / savings				-	-
onatogio bat	agreed additional moonle / Savings					
Oth	an ahanna					-
Other resour	<u>ce changes</u>					
						-
TOTAL OTH	IER VARIATIONS IN RESOURCE					

DESCRIPTION		OURCES / AND GOVERNANCE DRMATION MANAGEMENT					SUMMARY
DESCRIPTION DESCRIPTION DUBLET Expenditure on (A) DUBLET 2019/20 Inflation **Other (B) C/O; C/	COST CEN	ITRE: C1951Q					
2019/20 DESCRIPTION			ORIGINAL			ORIGINAL	
Control Cont	FORECAST	DECORIDATION	I				
Employees	2019/20	DESCRIPTION		I			
Safi Employees 423 7 (64) 366 (7	£000's						, ,
19 Supplies and Services 2 2 2 1 1 1 1 1 1 1 1		Employees					(13
Third Party Payments Transport related expenditure Recharges from other services Transport related expenditure Recharges from other services TOTAL EXPENDITURE Government Grants Customer and Client Receipts Customer and Client Receipts Interest Receivable Recharges to other services TOTAL INCOME TOTAL INCOME Capital Charges Interest Country Interest Service Service REFCLS Corporate support services bought in TOTAL UNCONTROLLABLE COST TOTAL UNCON			-	-	-	-	n/
Transfer Payments			2	-	=	2	-
- Transport related expenditure - Rechanges from other services				_	-	_	n/ n/
- Recharges from other services			_	-	-	-	n/
- Government Grants - Other Grants, reimbursements and contributions - Customer and Client Receipts - Interest Receivable - Recharges to other services - TOTAL INCOME 370 NET CONTROLLABLE COST 425 7 (64) 368 (- Capital Charges - Intangible Charges - Intangible Charges - Intangible Charges - Intangible Charges - Intangible Charges - Intangible Charges - Corporate support services bought in - TOTAL UNCONTROLLABLE COST 370 NET COST OF SERVICE - Contributions to / (from) Earmarked Reserves - Contributions to / (from) Capital Reserves: - Financing of Capital Expenditure - Provision for Repayment of External Loans - Contribution to / (from) General Balances - TOTAL APPROPRIATIONS - Contributions to / (from) General Balances - TOTAL APPROPRIATIONS - Contributions to / (from) General Balances - TOTAL APROPRIATIONS - Contributions to / (from) Seneral Balances - TOTAL APROPRIATIONS - Contributions to / (from) Seneral Balances - TOTAL APROPRIATIONS - Contributions to / (from) Seneral Balances - TOTAL APROPRIATIONS - Contributions to / (from) Seneral Balances - TOTAL APROPRIATIONS - Contributions to / (from) Seneral Balances - TOTAL APROPRIATIONS - Contributions to / (from) Seneral Balances - TOTAL APROPRIATIONS - Contributions to / (from) Seneral Balances - TOTAL APROPRIATIONS - Contributions to / (from) Seneral Balances - TOTAL APROPRIATIONS - Contributions to / (from) Seneral Balances - TOTAL APROPRIATIONS - Contributions to / (from) Seneral Balances - TOTAL APROPRIATIONS - Contributions to / (from) Seneral Balances - TOTAL APROPRIATIONS - Contributions to / (from) Seneral Balances - TOTAL APROPRIATIONS - Contributions to / (from) Seneral Balances - Contributions to / (from) Seneral Balances - Contributions to / (from) Seneral Balances - Contributions to / (from) Seneral Balances - Contributions to / (from) Seneral Balances - Contributions to / (from) Seneral Balances - Contributions to / (from) Seneral Balances - Contributions to / (from) Seneral Seneral Contributions to / (from) Seneral Seneral Contributions to			-	-	=	-	n/
Customer and Client Receipts Interest Receivable Recharges to other services TOTAL INCOME 370 NET CONTROLLABLE COST 425 7 (64) 368 (Capital Charges Interplie Control Con	370	TOTAL EXPENDITURE	425	7	(64)	368	(13
Customer and Client Receipts	-		-	-	-	-	n/
Interest Receivable			-	-	-	-	n/
- Recharges to other services			-	-	-	-	n/
- TOTAL INCOME	=		<u> </u>	-	<u>-</u>	<u> </u>	n/ n/
370 NET CONTROLLABLE COST				_		_	n/
- Capital Charges - Intangible Charges - REFCUS - Corporate support services bought in - TOTAL UNCONTROLLABLE COST		TOTAL INCOME					11/
Intangible Charges	370	NET CONTROLLABLE COST	425	7	(64)	368	(13
Intangible Charges		Capital Charges		-	_	_	n/
Corporate support services bought in TOTAL UNCONTROLLABLE COST NET COST OF SERVICE 370 NET COST OF SERVICE 425 7 (64) 368 (- Contributions to / (from) Earmarked Reserves - Contributions to / (from) Capital Reserves: - Financing of Capital Expenditure - Provision for Repayment of External Loans - Contribution to / (from) General Balances - TOTAL APPROPRIATIONS			-	-	_	-	n/
TOTAL UNCONTROLLABLE COST TOTAL UNCONTROLLABLE COST TOTAL UNCONTROLLABLE COST TOTAL ON NET COST OF SERVICE 425 7 (64) 368 (Contributions to / (from) Earmarked Reserves Contributions to / (from) Capital Reserves: Financing of Capital Expenditure Provision for Repayment of External Loans Contribution to / (from) General Balances TOTAL APPROPRIATIONS TOTAL APPROPRIATIONS TOTAL NET EXPENDITURE 425 7 (64) 368 (COTHER VARIATIONS IN LEVEL OF EXPENDITURE itrategic budget - agreed pressures / service demands Cother resource changes Tansfer of Budget to Croydon Design Service (see RED 6.5)	-		-	-	-	-	n/
370 NET COST OF SERVICE - Contributions to / (from) Earmarked Reserves - Contributions to / (from) Capital Reserves: - Financing of Capital Expenditure - Provision for Repayment of External Loans - Contribution to / (from) General Balances - TOTAL APPROPRIATIONS - TOTAL NET EXPENDITURE 425 7 (64) 368 (OTHER VARIATIONS IN LEVEL OF EXPENDITURE trategic budget - agreed pressures / service demands Other variations in come / savings citrategic budget - agreed additional income / savings Other resource changes ransfer of Budget to Croydon Design Service (see RED 6.5)	-	Corporate support services bought in	-	-	-	-	n/
- Contributions to / (from) Earmarked Reserves - Contributions to / (from) Capital Reserves: - Financing of Capital Expenditure - Provision for Repayment of External Loans - Contribution to / (from) General Balances - Contribution to / (from) General Balances - Contribution to / (from) General Balances	-	TOTAL UNCONTROLLABLE COST	-	-	-	-	n/
- Contributions to / (from) Capital Reserves: - Financing of Capital Expenditure - Provision for Repayment of External Loans - Contribution to / (from) General Balances - TOTAL APPROPRIATIONS	370	NET COST OF SERVICE	425	7	(64)	368	(13
- Contributions to / (from) Capital Reserves: - Financing of Capital Expenditure - Provision for Repayment of External Loans - Contribution to / (from) General Balances - TOTAL APPROPRIATIONS				\ 			
Financing of Capital Expenditure Provision for Repayment of External Loans Contribution to / (from) General Balances TOTAL APPROPRIATIONS TOTAL NET EXPENDITURE 370 TOTAL NET EXPENDITURE 425 7 (64) 368 (OTHER VARIATIONS IN LEVEL OF EXPENDITURE trategic budget - agreed pressures / service demands strategic budget - agreed additional income / savings Other resource changes Transfer of Budget to Croydon Design Service (see RED 6.5) ((a) (b) (c) (c) (c) (c) (c) (c) (c) (c) (c) (c		Contributions to / (from) Earmarked Reserves	-	-	-	-	n/ n/
- Provision for Repayment of External Loans - Contribution to / (from) General Balances - TOTAL APPROPRIATIONS	-		_	-	_		n/
- Contribution to / (from) General Balances	_		-	-	-	-	n/
370 TOTAL NET EXPENDITURE 425 7 (64) 368 (OTHER VARIATIONS IN LEVEL OF EXPENDITURE trategic budget - agreed pressures / service demands. Strategic budget - agreed additional income / savings Other resource changes ransfer of Budget to Croydon Design Service (see RED 6.5) (64) 368 (£000's	-	Contribution to / (from) General Balances	-	-	-	-	n/
OTHER VARIATIONS IN LEVEL OF EXPENDITURE strategic budget - agreed pressures / service demands strategic budget - agreed additional income / savings Other resource changes ransfer of Budget to Croydon Design Service (see RED 6.5) ((-	TOTAL APPROPRIATIONS	-	-	-	-	n/
OTHER VARIATIONS IN LEVEL OF EXPENDITURE strategic budget - agreed pressures / service demands strategic budget - agreed additional income / savings Other resource changes ransfer of Budget to Croydon Design Service (see RED 6.5) ((
Strategic budget - agreed pressures / service demands Strategic budget - agreed additional income / savings Other resource changes Fransfer of Budget to Croydon Design Service (see RED 6.5) ((a)	370	TOTAL NET EXPENDITURE	425	7	(64)	368	(13
Strategic budget - agreed additional income / savings Other resource changes Transfer of Budget to Croydon Design Service (see RED 6.5) ((£000's
Other resource changes ransfer of Budget to Croydon Design Service (see RED 6.5) ((strategic bud	dget - agreed pressures / service demands					
Other resource changes ransfer of Budget to Croydon Design Service (see RED 6.5) ((
Other resource changes ransfer of Budget to Croydon Design Service (see RED 6.5) ((Strategic buc	drat agreed additional income / savings					=
ransfer of Budget to Croydon Design Service (see RED 6.5) ((onategie bue	aget - agreed additional income / savings					
ransfer of Budget to Croydon Design Service (see RED 6.5) ((
ransfer of Budget to Croydon Design Service (see RED 6.5) ((
ransfer of Budget to Croydon Design Service (see RED 6.5) ((
ransfer of Budget to Croydon Design Service (see RED 6.5) ((
ransfer of Budget to Croydon Design Service (see RED 6.5) ((
ransfer of Budget to Croydon Design Service (see RED 6.5) ((Other resour	ce changes					-
	ransfer of B	sudget to Croydon Design Service (see RED 6.5)					(64
		- ,					·
							(64
OTAL OTHER VARIATIONS IN RESOURCE	OTAL 07::	ED VADIATIONS IN DESCRIPCE					(64

RESOURCES STRATEGY AND PARTNERSHIPS

SERVICE DESCRIPTION

The Strategy and Partnership areas comprises of 2 service areas:. These include:

The Communications and Engagment service supports the council in promoting the borough as a fantastic place to live, work, learn and visit; using strategic internal and external communications and public engagement campaigns that inform, involve and change behaviour, and comprehensive media relations to champion Croydon locally and nationally, and protect its reputation.

The Communities and Policy team support the council in achieving its vision through strategic planning, policy development and its relationships with strategic partners and voluntary and community sector groups. The team also manages a range of grant programmes delivering against corporate priorities.

MOVEMENT IN NET EXPENDITURE

		ORIGINAL	Variations	in Level of	ORIGINAL	
COST		BUDGET	Expenditu	ure on (A)	BUDGET	%
CENTRE	SERVICE	2019/20	Inflation	Other	2020/21	CHANGE
		(A)	(B)	(C)	(D)	(E)
		£000's	£000's	£000's	£000's	%
C1900Q	Communities And Policy	1,088	16	(914)	190	(83)
	TOTAL NET SPEND	1,088	16	(914)	190	(83)

• · · · · · · · · · · · · · · · · · · ·			
	ORIGINAL	ORIGINAL	CHANGE
	BUDGET	BUDGET	IN
SERVICE	2019/20	2020/21	FTE
	FTE STAFF	FTE STAFF	FTE STAFF
Communities And Policy	10.5	15.0	4.5
TOTAL FTE STAFF	10.5	15.0	4.5
IVIALFIESIAFF	1	1	

RESOURCES STRATEGY AND PARTNERSHIPS

COST CENTRE: C1900P

	T	ORIGINAL	Variations	in Level of	ORIGINAL	1		
FORECAST		BUDGET		re on (A)	BUDGET	%		
2019/20	DESCRIPTION	2019/20	Inflation	* Other	2020/21	CHANGE		
2010/20	52501 W 11611	(A)	(B)	(C)	(D)	(E)		
£000's		£000's	£000's	£000's	£000's	%		
	Employees	824	16	22	862	5		
	Premises related expenditure	-	-	-	-	n/a		
	Supplies and Services	16	-	-	16	-		
350	Third Party Payments	2,290	-	57	2,347	2		
-	Transfer Payments	122	-	(122)	-	(100)		
	Transport related expenditure	-	-	-	-	n/a		
` ` `	Recharges from other services	-	-	-	-	n/a		
	TOTAL EXPENDITURE	3,252	16	(43)	3,225	(1)		
· ,	Government Grants	-	-	-	-	n/a		
(3)	Other Grants, reimbursements and contributions	-	-	-	-	n/a		
-	Customer and Client Receipts	-	-	-	-	n/a		
(000)	Interest Receivable	(400)	-	- (00)	(540)	n/a		
	Recharges to other services	(480)	-	(38)	(518)	8		
(745)	TOTAL INCOME	(480)	-	(38)	(518)	8		
	T	T T						
2,731	NET CONTROLLABLE COST	2,772	16	(81)	2,707	(2)		
-	Capital Charges	-	-	-	-	n/a		
	Intangible Charges	-	-	-		n/a		
	REFCUS	576	-	(000)	576	-		
	Corporate support services bought in	(2,260)	-	(833)	(3,093)	37		
(1,684)	TOTAL UNCONTROLLABLE COST	(1,684)	-	(833)	(2,517)	49		
	I	ı ı						
1,047	NET COST OF SERVICE	1,088	16	(914)	190	(83)		
		1						
-	Contributions to / (from) Earmarked Reserves	-	-	-	-	n/a		
-	Contributions to / (from) Capital Reserves:	-	-	-	-	n/a		
-	Financing of Capital Expenditure Provision for Repayment of External Loans	-	-	-	-	n/a		
-	Contribution to / (from) General Balances	-	-	-	-	n/a n/a		
		-			-			
-	TOTAL APPROPRIATIONS	-	-	-	-	n/a		
1,047	TOTAL NET EXPENDITURE	1,088	16	(914)	190	(83)		
* OTHER VA	RIATIONS IN LEVEL OF EXPENDITURE					£000's		
Strategic bug	dget - agreed pressures / service demands							
Otrategie but	aget - agreed pressures / service demands							
Strategic budget - agreed additional income / savings						(81)		
Other reserve	oo ohangoo					(000)		
Other resour	<u>ce changes</u>				-	(833)		
TOTAL OTH	ER VARIATIONS IN RESOURCE					(914)		
IOIAL OTHER VARIATIONS IN RESOURCE								

RESOURCES STRATEGY AND PARTNERSHIPS COMMUNITIES AND POLICY

COST CENTRE: C1900Q

	T	ORIGINAL	Variations	in Level of	ORIGINAL	
FORECAST		BUDGET	Expenditu		BUDGET	%
2019/20	DESCRIPTION	2019/20	Inflation	* Other	2020/21	CHANGE
00001		(A)	(B)	(C)	(D)	(E)
£000's	Employees	£000's 824	£000's	£000's	£000's 862	<u>%</u> 5
	Premises related expenditure	-	-	-	-	n/a
	Supplies and Services	16	-	-	16	-
	Third Party Payments	2,290	-	57	2,347	2
	Transfer Payments	122	-	(122)	-	(100)
	Transport related expenditure Recharges from other services		-	-	-	n/a n/a
	TOTAL EXPENDITURE	3,252	16	(43)	3,225	(1)
	Government Grants	5,252	10	(+3)	3,223	n/a
\ /		_	-	-	_	n/a
-	Customer and Client Receipts	-	-	-	-	n/a
-	Interest Receivable	-	-	-	-	n/a
(682)	Recharges to other services	(480)	-	(38)	(518)	8
(745)	TOTAL INCOME	(480)	-	(38)	(518)	8
2,731	NET CONTROLLABLE COST	2,772	16	(81)	2,707	(2)
-	Capital Charges Intangible Charges	-	-	-	-	n/a
- 576	REFCUS	- 576	-	-	- 576	n/a -
	Corporate support services bought in	(2,260)	-	(833)	(3,093)	37
	TOTAL UNCONTROLLABLE COST	(1,684)	-	(833)	(2,517)	49
1,047	NET COST OF SERVICE	1,088	16	(914)	190	(83)
1,047	NET COST OF SERVICE	1,000	10	(914)	190	(03)
-	Contributions to / (from) Earmarked Reserves	-	-	-	-	n/a
-	Contributions to / (from) Capital Reserves:	-	-	-	-	n/a
-	Financing of Capital Expenditure	-	-	-	-	n/a
-	Provision for Repayment of External Loans Contribution to / (from) General Balances	-	-	-	-	n/a n/a
-	TOTAL APPROPRIATIONS	-	-	-	-	n/a
1,047	TOTAL NET EXPENDITURE	1,088	16	(914)	190	(83)
1,011	TOTAL NET EXILENSITION	1,000	.0	(011)	.00	(00)
	RIATIONS IN LEVEL OF EXPENDITURE					£000's
Strategic bud	get - agreed pressures / service demands					
Ctratania bud	last same all additional income / covings					-
	lget - agreed additional income / savings ancy in communities team					(40)
	porate Centre					(17)
Supplies and	services reduction					(24)
						(81)
Other resource	<u>ce changes</u> corporate Services Bought In					(833)
micrease in C	orporate services bought in					(033)
						(833)
TOTAL OF:	ED VADIATIONS IN DESCRIPE					/0.4.00
I O I AL OTH	ER VARIATIONS IN RESOURCE					(914)

HOUSING REVENUE ACCOUNT

CONTENTS

	Page
DEPARTMENT OVERVIEW	HRAS1
DEPARTMENT SUMMARY	HRAS2
DEPARTMENT SUBJECTIVE SUMMARY	HRAS3
DIVISION AND SERVICE REVENUE BUDGETS	
HOUSING REVENUE ACCOUNT - HOUSING ASSESSMENT AND SOLUTIONS Housing Assessment and Solutions	HRA 1.1 HRA 1.2
HOUSING REVENUE ACCOUNT - PLACE Place - Summary Council Homes, Districts & Regeneration Safety	HRA 2.1 HRA 2.2 HRA 2.3 HRA 2.4
HOUSING REVENUE ACCOUNT - Directorate & Centralised Costs Directorate & Centralised Costs	HRA 3.1 HRA 3.2

KEY SERVICE TARGETS / PRIORITIES FOR 2020/21

Croydon's Housing Strategy sets out the following key priorities (funded both from the General Fund and the Housing Revenue Account):

- 1) Maximise the supply of affordable housing, meet housing need and reduce the number of households in temporary accommodation
- 2) Promote independent living for vulnerable people
- 3) Improve housing conditions to ensure a decent home for all and maintain the Decent Homes Standard for council Housing
- 4) Promote better and fair access to housing services
- 5) Develop sustainable communities

FINANCIAL PERFORMANCE

COST CENTRE: C2000M

DESCRIPTION	ACTUAL	ORIGINAL	FORECAST	BUDGET	%
	2018/19	2019/20	2019/20	2020/21	CHANGE
	£000	£000	£000	£000	%
Employees	16,288	14,358	13,935	13,977	0
Premises related expenditure	22,623	24,199	17,840	18,904	6
Supplies and Services	4,403	2,352	2,974	2,511	(16)
Third Party Payments	478	407	349	407	17
Transfer Payments	658	156	679	156	(77)
Transport related expenditure	42	33	37	29	(22)
Capital Charges	31,929	36,721	36,694	35,776	(3)
Intangible Charges		128	128	59	(54)
REFCUS		180	180	180	-
Corporate support services bought in	7,101	6,705	6,705	6,705	-
Recharges from other services	7,304	6,376	6,555	9,347	43
TOTAL EXPENDITURE	90,826	91,615	86,076	88,051	2
Government Grants		-	(45)	-	(100)
Other Grants, reimbursements and contributions	(203)	(209)	(143)	(209)	46
Customer and Client Receipts	(89,132)	(89,579)	(83,659)	(85,771)	3
Interest Receivable	(1)	(20)	-	(20)	n/a
Recharges to other services	(2,226)	(1,807)	(2,154)	(2,051)	(5)
TOTAL INCOME	(91,562)	(91,615)	(86,001)	(88,051)	2
NET EXPENDITURE	(736)	-	75	-	(100)
Contributions to / (from) Reserves		-		-	n/a
CURRENT BUDGET	-		-		
TOTAL VARIANCE FROM BUDGET- Over/(Under)	(736)		75		

TOP FINANCIAL RISKS 2019/20

- 1) Outcome of Government consultations impacting on use of receipts from Right to Buy sales and Social Housing green papers
- 2) Water collection charges court case ongoing with potential claims for overpaid rates dating back to 2002. LBC retains a provision of £3.03m

HOUSING REVENUE ACCOUNT

DEPARTMENT SUMMARY

CABINET MEMBER Councillor Alison Butler Cabinet Member for Homes and Regeneration

DEPARTMENT MANAGEMENT TEAM

NAME	TITLE	TEL. EX.
Guy Van Dichele	Executive Director of Health, Wellbeing and Adults	50193
Shifa Mustafa	Executive Director of Place	47575
Stephen Tate	Director - Growth, Employment and Regeneration and Growth Zone	47446
Yvonne Murray	Director - Housing Assessments & Solutions	61576
Steve Iles	Director - Public Realm (Safety - HRA only)	52821

COST	
CENTRE	DIVISION
C2200N	Housing Assessment and Solutions
C2100N	Council Homes, Districts and Regeneration
C2400N	Directorate & Centralised Costs - HRA

MOVEMENT IN SERVICE NET EXPENDITURE

		ORIGINAL	Variations in Level of		ORIGINAL	
FORECAST		BUDGET	Expenditure on (A)		BUDGET	%
2019/20	DIVISION	2019/20	Inflation	Other	2020/21	CHANGE
		(A)	(B)	(C)	(D)	(E)
£000's		£000's	£000's	£000's	£000's	%
(66,021)	Housing Assessment and Solutions	(66,683)	143	(1,337)	(67,877)	(2)
17,138	Council Homes, Districts and Regeneration	17,185	609	57	17,851	4
48,958	Directorate & Centralised Costs - HRA	49,498	5	523	50,026	1
75	TOTAL NET SPEND	1	757	(757)	-	-

TOTAL FTE STAFF	295.4	293.9	(1.5)
Directorate & Centralised Costs - HRA	2.6	2.0	(0.6)
Council Homes, Districts and Regeneration	115.5	111.4	(4.1)
Housing Assessment and Solutions	177.3	180.5	3.2
	FTE STAFF	FTE STAFF	FTE STAFF
	2019/20	2020/21	FTE
DIVISION	BUDGET	BUDGET	IN
	ORIGINAL	ORIGINAL	CHANGE

		ORIGINAL	Variations	in Level of	ORIGINAL	
FORECAST		BUDGET	Expenditu	=	BUDGET	%
2019/20	DESCRIPTION	2019/20	Inflation	* Other	2020/21	CHANGE
2010/20	BESSIAN FISH	(A)	(B)	(C)	(D)	(E)
£000's		£000's	£000's	£000's	£000's	(<u>-</u>)
	Employees	14,358	257	(638)		(3)
	Premises related expenditure	24,199	500	(5,795)		(22)
	Supplies and Services	2,352	-	159	2,511	` 7
	Third Party Payments	407	-	-	407	-
	Transfer Payments	156	-	-	156	-
	Transport related expenditure	33	-	(4)	29	(12)
6,555	Recharges from other services	6,376	-	2,971	9,347	47
42,369	TOTAL EXPENDITURE	47,881	757	(3,307)	45,331	(5)
(45)	Government Grants	-	-	-	-	n/a
(143)	Other Grants, reimbursements and contributions	(209)	-	-	(209)	-
(83,659)	Customer and Client Receipts	(89,579)	-	3,808	(85,771)	(4)
-	Interest Receivable	(20)	-	-	(20)	-
(2,154)	Recharges to other services	(1,807)	-	(244)	(2,051)	14
(86,001)	TOTAL INCOME	(91,615)	-	3,564	(88,051)	(4)
(43,632)	NET CONTROLLABLE COST	(43,734)	757	257	(42,720)	(2)
22.224		00.704		(0.45)		(0)
	Capital Charges	36,721	-	(945)	35,776	(3)
128	Intangible Charges REFCUS	128	-	(69)		(54)
		180 6,705	-	-	180	-
	Corporate support services bought in TOTAL UNCONTROLLABLE COST		-	(4.04.4)	6,705	(0)
43,707	TOTAL UNCONTROLLABLE COST	43,734	-	(1,014)	42,720	(2)
75	NET COST OF SERVICE	_ [757	(757)	_	n/a
	,			()		.,, .,
-	Contributions to / (from) Earmarked Reserves	-	-	-	-	n/a
-	Contributions to / (from) Capital Reserves:	-	-	-	-	n/a
-	Financing of Capital Expenditure	-	-	-	-	n/a
-	Provision for Repayment of External Loans	-	-	-	-	n/a
-	Contribution to / (from) General Balances	-	-	-	-	n/a
-	TOTAL APPROPRIATIONS	-	-	-	-	n/a
		<u> </u>				
75	TOTAL NET EXPENDITURE	-	757	(757)	-	n/a
* OTHER VA	RIATIONS IN LEVEL OF EXPENDITURE				ſ	£000's
Strategic budget - agreed pressures / service demands						2,537
 Strategic budget - agreed additional income / savings						(2,413)
Other resour	ce cnanges				-	(881)
TOTAL OTH	ER VARIATIONS IN RESOURCE					(757)
						()

HOUSING REVENUE ACCOUNT -HOUSING ASSESSMENT AND SOLUTIONS

SERVICE DESCRIPTION

The HRA Housing Assessment and Solutions Service is made up of the following sections: Service Development, Income and Lettings, Tenancy and Neighbourhood Services, Housing Solutions and Housing Renewals.

Income to the Housing Revenue Account

Income to the Housing Revenue Account derives from four main sources:

- 1) Rental income due from the letting of dwelling and garages met by tenants and direct credits for rent rebates.
- 2) Service charges due to tenants for caretaking and grounds maintenance
- 3) Recharges of energy costs from communal heating schemes
- 4) Service charges to Leaseholders

Service Development

A leaseholder service is responsible for collecting service charges and payments for major works from leaseholders. Collates performance management information on all housing management services and reports regularly to resident scrutiny panel.

The Legal team take legal proceedings for tenancy breaches including: rent arrears, anti-social behaviour, disrepair and unauthorised occupants. Housing standards undertake occupancy checks and tenancy audits. Sustainable communities promote youth involvement, access to work, digital inclusion, money management, outreach work and community development. It collates performance management information on all housing management services and reports regular to resident scrutiny panel.

Income and Lettings

Responsible for rent collection (collection of £77m annually). It provides welfare and debt advice for Council tenants and signs up new tenants and lets Council garages. This part of the Housing Revenue Account budget includes those costs that relate to the general management of the landlord service together with the administration of tenancy applications, rent collection and accounting. This part of the Housing Revenue Account budget includes those costs that relate to the general management of the landlord service together with the administration of tenancy applications, rent collection and accounting.

Tenancy and Neighbourhood Services

Responsible for tenancy services including enforcement of conditions of tenancy and changes to tenancies. It tackles anti-social behaviour and carries out regular estate inspections. It promotes resident participation and runs a caretaking service. This part of the Housing Revenue Account includes any expenditure which relates only to specific estates rather than the general housing stock. This includes services such as Caretaking and grounds maintenance. The income from the charges made for central heating is credited directly to income and the full cost of the standard space water heating provided will be recovered from tenants.

Housing Solutions

Responsible for the housing and transfer registers, and allocation of social housing (including registered social landlords). It promotes home ownership (right to buy, social home buy and Assisted Purchase Scheme). It provides and manages temporary accommodation and facilitates access to the private sector to prevent and discharge the council's homelessness duty, providing subsequent support to landlords and tenants to sustain tenancies.

Housing Renewal

Responsible for the Major Adaptations Unit and for providing adaptations to council homes to enable older and disabled people to stay in their own homes. A Home Safety service is provided for council tenants with young children to prevent accidents in the home. Also includes the Empty Property Service which assists with returning vacant homes to use, where possible by the council for homeless persons, by providing grant assistance, advice or enforcement

MOVEMENT IN NET EXPENDITURE

		ORIGINAL	Variations in Level of		ORIGINAL	
COST		BUDGET	Expendit	ure on (A)	BUDGET	%
CENTRE	SERVICE	2019/20	Inflation	Other	2020/21	CHANGE
		(A)	(B)	(C)	(D)	(E)
		£000's	£000's	£000's	£000's	%
C2420P	Housing Assessment and Solutions	(66,682)	143	(1,337)	(67,876)	2
	TOTAL NET SPEND	(66,682)	143	(1,337)	(67,876)	2
	I O LAT ME LOLEMD	(= =,===)		(1,001)	(=1,010)	_

CITAL EGITADEIGNINENT NOMBENG			
	ORIGINAL	ORIGINAL	CHANGE
SERVICE	BUDGET	BUDGET	IN
	2019/20	2020/21	FTE
	FTE STAFF	FTE STAFF	FTE STAFF
Housing Assessment and Solutions - HRA	177.3	180.5	3.2
TOTAL FTE STAFF	177.3	180.5	3.2

HOUSING REVENUE ACCOUNT HOUSING ASSESSMENT AND SOLUTIONS

COST CENTRE: C2420P

T		Lopioniai				
FORECAST		ORIGINAL BUDGET	Variations	in Level of ire on (A)	ORIGINAL BUDGET	%
2019/20	DESCRIPTION	2019/20	Inflation	* Other	2020/21	CHANGE
2010/20	BESSIAI FISH	(A)	(B)	(C)	(D)	(E)
£000's		£000's	£000's	£000's	£000's	%
	Employees	7,127	140	(350)	6,917	(3)
	Premises related expenditure	11,311	3	(5,805)		(51)
	Supplies and Services Third Party Payments	1,338 279	-	104	1,442 279	8
	Transfer Payments	156	-		156	-
	Transport related expenditure	14	_	(1)	13	(7)
2,952	Recharges from other services	2,945	-	1,078	4,023	37
18,035	TOTAL EXPENDITURE	23,170	143	(4,974)	18,339	(21)
-	Government Grants	-	-	-	-	n/a
	Other Grants, reimbursements and contributions	(209)	-	-	(209)	-
(83,650)	Customer and Client Receipts	(89,579)	-	3,808	(85,771)	(4)
(263)	Interest Receivable Recharges to other services	(64)	-	(171)	(235)	n/a 267
	TOTAL INCOME	(89,852)	_	3,637	(86,215)	(4)
(04,000)	TOTAL INCOME	(00,002)		0,007	(00,210)	(~,
(66,021)	NET CONTROLLABLE COST	(66,682)	143	(1,337)	(67,876)	3
	Capital Charges				-	n/a
	Intangible Charges	-			-	n/a
	REFCUS	-			-	n/a
	Corporate support services bought in	-			-	n/a
-	TOTAL UNCONTROLLABLE COST	-	-	-	-	n/a
(66,021)	NET COST OF SERVICE	(66,682)	143	(1,337)	(67,876)	3
	Contributions to / (from) Earmarked Reserves				_	n/a
	Contributions to / (from) Capital Reserves:	-			_	n/a
	Financing of Capital Expenditure	-			-	n/a
	Provision for Repayment of External Loans	-			-	n/a
	Contribution to / (from) General Balances	-			-	n/a
-	TOTAL APPROPRIATIONS	-	-	-	-	n/a
(66,021)	TOTAL NET EXPENDITURE	(66,682)	143	(1,337)	(67,876)	3
	RIATIONS IN LEVEL OF EXPENDITURE					£000's
	dget - agreed pressures / service demands	a hu Canaral I	From al			460
	IRA recharges budget following review of costs borr Garage and Commercial property rent due to dispo		runa			463 100
	Thames Water commission as rate collection service		rovided by Lo	ndon Borougl	h of Croydon	437
		0 .	,	· ·	,	
						4.000
Strategic bug	lget - agreed additional income / savings					1,000
	pts income to fund Right To Buy administration					
costs	. ,					(131)
Increase in re	ental income of 2.7%					(2,282)
						(2,413)
Other resoure Staffing incre						76
						70
						76
TOTAL OTH	ER VARIATIONS IN RESOURCE					(4 227)
IOIALOIH	EN VARIATIONS IN RESUURCE					(1,337)

HOUSING REVENUE ACCOUNT - PLACE

The HRA elements of the Place department include the following services:

Council Homes, Districts and Regeneration:

The repairs and maintenance service is responsible for repairs and cyclical maintenance of the Council's housing stock. The service responds to around 65,000 repair requests each year. The repairs service is delivered through a long term partnering contract.

The assets and involvement service is responsible for the council's housing asset management plan, for developing the annual capital programme of planned investment in council homes and for ensuring that tenants and leaseholders are informed and consulted on the priorities for the HRA and works to their homes.

The capital delivery for homes and schools service focuses on delivering major capital works to HRA properties such as energy efficiency, kitchens and bathrooms and security programmes.

Safety-HRA (Managed under Public Realm- Community Safety):

This includes the Safety team for the HRA that contributes to the Council's Neighbourhood Safety team.

MOVEMENT IN NET EXPENDITURE

	ORIGINAL Variations in Level of		ORIGINAL			
COST		BUDGET	Expenditu	ıre on (A)	BUDGET	%
CENTRE	SERVICE	2019/20	Inflation	Other	2020/21	CHANGE
		(A)	(B)	(C)	(D)	(E)
		£000's	£000's	£000's	£000's	%
C2125P	Council Homes, Districts & Regeneration	15,804	592	63	16,459	4
C2130P	Safety - HRA	1,381	17	(6)	1,392	1
	TOTAL NET SPEND	17,185	609	57	17,851	5

OTAL ESTABLISHMENT NOMBEN			
	ORIGINAL	ORIGINAL	CHANGE
SERVICE	BUDGET	BUDGET	IN
	2019/20	2019/20	FTE
	FTE STAFF	FTE STAFF	FTE STAFF
Council Homes, Districts & Regeneration	96.2	94.2	(2.0)
Safety - HRA	19.3	17.2	(2.1)
TOTAL FTE STAFF	115.5	111.4	(4.1)

HOUSING REVENUE ACCOUNT PLACE

COST CENTRE: C2100N

2019/20 DESCRIPTION 2019/20 Inflation * Other (A) (B) (C) (D)	% NGE (2) 3 9 - n/a (16) 72 4 n/a n/a - 4 4
DESCRIPTION 2019/20	NGE (2) 3 9 - n/a (16) 72 4 n/a n/a n/a - 4
Company Comp	(2) 3 9 - n/a (16) 72 4 n/a n/a - 4
£000's £000's<	(2) 3 9 - n/a (16) 72 4 n/a n/a n/a - 4
5,268 Employees 5,857 112 (236) 5,733 11,928 Premises related expenditure 11,827 497 (90) 12,234 978 Supplies and Services 618 - 55 673 3 Third Party Payments 24 - - 24 - Transfer Payments - - - - - 24 Transport related expenditure 19 - (3) 16 794 Recharges from other services 559 - 404 963 18,995 TOTAL EXPENDITURE 18,904 609 130 19,643 - Government Grants - - - - Other Grants, reimbursements and complete in the receipts - - - - - Interest Receivable (20) - (20) (20) (20) (1,848) Recharges to other services (1,700) - (73) (1,773) (1,857) TOTAL INCOME (1,720) - (73) (1,785) - C	(2) 3 9 - n/a (16) 72 4 n/a n/a - 4
11,928 Premises related expenditure 11,827 497 (90) 12,234 978 Supplies and Services 618 - 55 673 3 Third Party Payments 24 - - 24 - Transfer Payments - - - - 24 Transport related expenditure 19 - (3) 16 794 Recharges from other services 559 - 404 963 18,995 TOTAL EXPENDITURE 18,904 609 130 19,643 - Government Grants - - - - Other Grants, reimbursements and complex of the remark of th	3 9 - n/a (16) 72 4 n/a n/a - 4
978 Supplies and Services 618 - 55 673 3 Third Party Payments 24 - - 24 - Transfer Payments - - - - 24 Transport related expenditure 19 - (3) 16 794 Recharges from other services 559 - 404 963 18,995 TOTAL EXPENDITURE 18,904 609 130 19,643 - Government Grants - - - - Other Grants, reimbursements and control of the Grants, reimbursements and control of the Grants, reimbursements and control of the Grants, reimbursemen	9 - n/a (16) 72 4 n/a n/a n/a - 4
3 Third Party Payments	- n/a (16) 72 4 n/a n/a n/a - 4
- Transfer Payments	(16) 72 4 n/a n/a n/a - 4
- Transfer Payments	(16) 72 4 n/a n/a n/a - 4
24 Transport related expenditure 19 - (3) 16 794 Recharges from other services 559 - 404 963 18,995 TOTAL EXPENDITURE 18,904 609 130 19,643 - Government Grants - - - - Other Grants, reimbursements and complex of the Grants of Countries and Client Receipts - - - - - Interest Receivable (20) - (20) - (20) (1,848) Recharges to other services (1,700) - (73) (1,773) (1,857) TOTAL INCOME (1,720) - (73) (1,793) 17,138 NET CONTROLLABLE COST 17,184 609 57 17,850 - Capital Charges - - - - -	(16) 72 4 n/a n/a n/a - 4
794 Recharges from other services 559 - 404 963 18,995 TOTAL EXPENDITURE 18,904 609 130 19,643 - Government Grants - - - - Other Grants, reimbursements and control of Control	72 4 n/a n/a n/a - 4
18,995 TOTAL EXPENDITURE 18,904 609 130 19,643 - Government Grants Other Grants, reimbursements and control Customer and Client Receipts - Interest Receivable (20)	4 n/a n/a n/a - 4
- Government Grants	n/a n/a n/a - 4
Other Grants, reimbursements and co	n/a n/a - 4
(9) Customer and Client Receipts - <	n/a - 4
- Interest Receivable (20) - (20) (1,848) Recharges to other services (1,700) - (73) (1,773) (1,857) TOTAL INCOME (1,720) - (73) (1,793) (1,793) (1,7138 NET CONTROLLABLE COST 17,184 609 57 17,850 - Capital Charges	- 4
- Interest Receivable (20) - (20) (1,848) Recharges to other services (1,700) - (73) (1,773) (1,857) TOTAL INCOME (1,720) - (73) (1,793) (1,793) (1,7138 NET CONTROLLABLE COST 17,184 609 57 17,850 - Capital Charges	- 4
(1,848) Recharges to other services (1,700) - (73) (1,773) (1,857) TOTAL INCOME (1,720) - (73) (1,793) 17,138 NET CONTROLLABLE COST 17,184 609 57 17,850 - Capital Charges - - - -	
(1,857) TOTAL INCOME (1,720) - (73) (1,793) 17,138 NET CONTROLLABLE COST 17,184 609 57 17,850 - Capital Charges - - - -	
17,138 NET CONTROLLABLE COST 17,184 609 57 17,850 - Capital Charges - - - - -	
- Capital Charges	
- Capital Charges	4
	n/a
- Intangole Charges - - - - -	n/a
- REFCUS	
	n/a
- Corporate support services bought in	n/a
- TOTAL UNCONTROLLABLE COST	n/a
17,138 NET COST OF SERVICE 17,184 609 57 17,850	4
- Contributions to / (from) Earmarked F	n/a
- Contributions to / (from) Capital Rese	n/a
- Financing of Capital Expenditure	n/a
- Provision for Repayment of Exter	n/a
- Contribution to / (from) General Balar	n/a
- TOTAL APPROPRIATIONS	n/a
TOTAL ALTROPRIATIONS	
17,138 TOTAL NET EXPENDITURE 17,184 609 57 17,850	4
7 11 11 7 11 11 7	
* OTHER VARIATIONS IN LEVEL OF EXPENDITURE £00)0's
Strategic budget - agreed pressures / service demands	
Ctuate via buildrat annual additional income / cavings	
Strategic budget - agreed additional income / savings	
Other resource changes	57
TOTAL OTHER VARIATIONS IN RESOURCE	

63

HOUSING REVENUE ACCOUNT - PLACE COUNCIL HOMES, DISTRICT AND REGENERATION

COST CENTRE: C2125P

TOTAL OTHER VARIATIONS IN RESOURCE

FORECAST		ORIGINAL BUDGET	Variations Expenditu		ORIGINAL BUDGET	%
2019/20	DESCRIPTION	2019/20	Inflation	* Other	2020/21	CHANGE
00001-		(A)	(B)	(C)	(D)	(E)
£000's 4,279	Employees	£000's 4,965	£000's	£000's	£000's 4,968	% 0
11,901	Premises related expenditure	11,827	497	(90)	12,234	3
	Supplies and Services	599	-	55	654	9
3	Third Party Payments	24	-	-	24	-
-	Transfer Payments	-	-	-		n/a
	Transport related expenditure Recharges from other services	10 99	-	-	10 362	-
	TOTAL EXPENDITURE		-	263		266
		17,524	592	136	18,252	4
- (0)	Government Grants Other Grants, reimbursements and contributions	-	-	-	-	n/a
(9)	Customer and Client Receipts	_ [-	_		n/a n/a
_	Interest Receivable	(20)	_	_	(20)	-
(1,848)	Recharges to other services	(1,700)	-	(73)	(1,773)	4
	TOTAL INCOME	(1,720)	-	(73)	(1,793)	4
45.500		45.004			10.150	
15,583	NET CONTROLLABLE COST	15,804	592	63	16,459	4
	Capital Charges	-			-	n/a
	Intangible Charges	-			-	n/a
	REFCUS	-			-	n/a
	Corporate support services bought in	-			-	n/a
-	TOTAL UNCONTROLLABLE COST	-	-	-	-	n/a
15,583	NET COST OF SERVICE	15,804	592	63	16,459	4
	Contributions to / (from) Earmarked Reserves	_			_	n/a
	Contributions to / (from) Capital Reserves:	_			-	n/a
	Financing of Capital Expenditure	-			-	n/a
	Provision for Repayment of External Loans	-			-	n/a
	Contribution to / (from) General Balances	-			-	n/a
-	TOTAL APPROPRIATIONS	-	-	-	-	n/a
15,583	TOTAL NET EXPENDITURE	15,804	592	63	16,459	4
* OTHER VA	ARIATIONS IN LEVEL OF EXPENDITURE	<u>'</u>				£000's
	dget - agreed pressures / service demands					20003
						-
Strategic bud	dget - agreed additional income / savings					
						-
Other resour	ce changes					
Increase in r	echarges					63
						63

HOUSING REVENUE ACCOUNT SAFETY

COST CENTRE: C2130P

		ORIGINAL		in Level of	ORIGINAL	
FORECAST	DECORUPTION	BUDGET		ure on (A)	BUDGET	%
2019/20	DESCRIPTION	2019/20 (A)	Inflation (B)	* Other (C)	2020/21 (D)	CHANGE (E)
£000's		£000's	£000's	£000's	£000's	(∟) %
	Employees	893	17	(144)	766	(14)
	Premises related expenditure	-	-	-	-	n/a
	Supplies and Services	19	-	(1)	18	(5)
	Third Party Payments Transfer Payments	-	-	-	-	n/a n/a
	Transport related expenditure	9	-	(3)	6	(33)
	Recharges from other services	460	-	142	602	31
	TOTAL EXPENDITURE	1,381	17	(6)	1,392	1
-	Government Grants	-	_	-	_	n/a
-	Other Grants, reimbursements and contributions	-	-	-	-	n/a
-	Customer and Client Receipts	-	-	-	-	n/a
-	Interest Receivable	-	-	-	-	n/a
	Recharges to other services	-	-	-	-	n/a
-	TOTAL INCOME	-	-	-	-	n/a
1,232	NET CONTROLLABLE COST	1,381	17	(6)	1,392	1
	Capital Charges	-			-	n/a
	Intangible Charges	-			-	n/a
	REFCUS	-			-	n/a
	Corporate support services bought in	-			-	n/a
-	TOTAL UNCONTROLLABLE COST	-	-	-	-	n/a
1,232	NET COST OF SERVICE	1,381	17	(6)	1,392	1
	Contributions to / (from) Earmarked Reserves	-			-	n/a
	Contributions to / (from) Capital Reserves:	-			-	n/a
	Financing of Capital Expenditure	-			-	n/a
	Provision for Repayment of External Loans Contribution to / (from) General Balances	-			-	n/a
_	TOTAL APPROPRIATIONS	-			-	n/a
_	TOTAL APPROPRIATIONS	-	-		-	n/a
1,232	TOTAL NET EXPENDITURE	1,381	17	(6)	1,392	1
	RIATIONS IN LEVEL OF EXPENDITURE					£000's
Strategic bud	lget - agreed pressures / service demands					
						-
Strategic bud	lget - agreed additional income / savings					
Other resource						
Minor change	e within service					(6)
						(6)
						(0)
TOTAL OTH	ER VARIATIONS IN RESOURCE					(6)

DIVISION SUMMARY

HOUSING REVENUE ACCOUNT DIRECTORATE & CENTRALISED COSTS

SERVICE DESCRIPTION

The Directorate and Centralised budgets are used to fund the following items within the HRA:

- Capital charges relating to the HRA asset base (i.e. depreciation, impairment, etc)
- Servicing of HRA debt transferred to the council (including interest, debt repayments, etc)
- Revenue contributions to the funding of the capital programme
- SERCOP charge and other central recharges

MOVEMENT IN NET EXPENDITURE

		ORIGINAL	Variations	Variations in Level of		
COST		BUDGET	Expenditu	ıre on (A)	BUDGET	%
CENTRE	SERVICE	2019/20	Inflation	Other	2020/21	CHANGE
		(A)	(B)	(C)	(D)	(E)
		£000's	£000's	£000's	£000's	%
C2400N & C2700N	Directorate & Centralised Costs	49,498	5	523	50,026	1
	TOTAL NET SPEND	49,498	5	523	50,026	1

ORIGINAL	ORIGINAL	CHANGE
BUDGET	BUDGET	IN
2019/20	2020/21	FTE
FTE STAFF	FTE STAFF	FTE STAFF
2.6	2.0	(0.6)
2.6	2.0	(0.6)
	BUDGET 2019/20 FTE STAFF 2.6	BUDGET 2019/20 2020/21 FTE STAFF FTE STAFF 2.6 2.0

HOUSING REVENUE ACCOUNT DIRECTORATE & CENTRALISED COSTS

COST CENTRE: C2400N + C2700N

FORECAST		ORIGINAL BUDGET	Variations i Expenditu		ORIGINAL BUDGET	%
	DESCRIPTION	2019/20	Inflation	* Other	2020/21	% CHANGE
20.0/20		(A)	(B)	(C)	(D)	(E)
£000's		£0000's	£0000's	£000's	£000's	%
		1,374	5	(52)	1,327	(3)
	Premises related expenditure Supplies and Services	1,061 396	-	100	1,161 396	9
92	Third Party Payments	104	-	-	104	-
-	Transfer Payments	-	-	-	-	n/a
	Transport related expenditure	-	-	_	-	n/a
	Recharges from other services	2,872	-	1,489	4,361	52
-,		5,807	5	1,537	7,349	27
(- /	Government Grants Other Grants, reimbursements and contributions	-	-	-	-	n/a
	Customer and Client Receipts	-	-	-	<u>-</u>	n/a n/a
-	Interest Receivable	-	-	-	-	n/a
(43)	Recharges to other services	(43)	-	-	(43)	-
(88)	TOTAL INCOME	(43)	-	-	(43)	-
5,251	NET CONTROLLABLE COST	5,764	5	1,537	7,306	27
ე,∠51	MET CONTROLLABLE COST	J,704	5	1,53/	7,306	21
36,694	Capital Charges	36,721	-	(945)	35,776	(3)
128	Intangible Charges	128	-	(69)	59	(54)
	REFCUS	180	-	- 1	180	-]
	Corporate support services bought in	6,705	-	74 - 1	6,705	-
43,707	TOTAL UNCONTROLLABLE COST	43,734	-	(1,014)	42,720	(2)
48,958	NET COST OF SERVICE	49,498	5	523	50,026	1
	Contributions to / (from) Earmarked Reserves		_ [n/a
	Contributions to / (from) Earmarked Reserves Contributions to / (from) Capital Reserves:	-	-	-	<u>-</u>	n/a n/a
	Financing of Capital Expenditure	-			-	n/a
	Provision for Repayment of External Loans	-			-	n/a
 	Contribution to / (from) General Balances	-			-	n/a
	TOTAL APPROPRIATIONS	-	-	-	-	n/a
48,958	TOTAL NET EXPENDITURE	49,498	5	523	50,026	1
* 071155	DIATIONS IN LEVEL OF EVERYORE				-	COOCI
	RIATIONS IN LEVEL OF EXPENDITURE get - agreed pressures / service demands					£000's
	iget - agreed pressures / service demands IRA recharges budget following review of costs borne	e by General F	und			1,537
	5 5 5 2. 20010 20111	,				,
						1,537
Strategic bud	lget - agreed additional income / savings					1,331
Other resource changes						-
Other resource changes						
Reduction in revenue contribution to capital costs					(1,014)	

					-	(1,014)
TOTAL OTHER VARIATIONS IN RESOURCE					523	
			1			

CAPITAL PROGRAMME

CONTENTS

	Page
FUNDING	CP1
DETAILED PROGRAMME	CP2

Capital Programme Funding 2021/21 to 2022/23

Funding	Budget 2020/21	Budget 2021/22	Budget 2022/23	Total 2020/21 to 2022/23
	£000's	£000's	£000's	£000's
ESFA	9,000	5,365	-	14,365
School Condition Funding	2,000	2,000	2,000	6,000
Disabled Facilities Grant	2,400	2,400	2,400	7,200
TFL LIP and other funding	2,462	2,000	2,000	6,462
NHS	5,000	-	-	5,000
CIL	6,800	6,800	6,800	20,400
CIL local meaningful proportion	576	576	576	1,728
ECVP external funder	600	600		1,200
Borrowing	42,198	46,249	14,768	103,215
Borrowing - (RIF) - BXB and Affordable Homes	115,510	107,700	-	223,210
Borrowing - Asset Acquisition Fund	100,000	-	-	100,000
Borrowing - Growth Zone	15,000	36,000	32,000	83,000
GENERAL FUND	301,546	209,690	60,544	571,780
Major Repairs Allowance	12,506	21,209	21,209	54,924
HRA - Revenue Contribution	11,150	1,742	1,742	14,634
HRA - Use Of Reserves	3,295	4,000	4,000	11,295
GLA Funding of BxB Properties	3,500	5,200		8,700
Borrowing BxB Properties	5,250	7,800		13,050
HRA FUNDING	35,701	39,951	26,951	102,603
TOTAL FUNDING	337,247	249,641	87,495	674,383

UNDER/OVER FUNDING OF PROGRAMME	-	-	-

DRAFT CAPITAL PROGRAMME				
Description	Budget 2020/21	Budget 2021/22	Budget 2022/23	Total 2020/21 to 2022/23
	£000's	£000's	£000's	£000's
Angel Lodge conversion to MHO	100	0	0	100
Disabled Facilities Grant	2,400	2,400	2,400	7,200
Provider Services - Extra Care	500	-	0	500
Health, Wellbeing and Adults	3,000	2,400	2,400	7,800
Education - Fixed Term Expansions	59	90	0	149
Education - Fire Safety Works	1,000	0	0	1,000
Education - Major Maintenance	2,882	2,000	2,000	6,882
Education - Miscellaneous	1,444	228	0	1,672
Education - Permanent Expansion	1,091	959	0	2,050
Education - Secondary Estate	0	0	0	0
Education - SEN	18,807	8,568	0	27,375
Children, Families and Education Sub Total	25,283	11,845	2,000	39,128
Affordable Homes programme	40,000	0	0	40,000
RIF - Brick by Brick Borrowing	75,510	107,700	0	183,210
Community Ward Budgets	576	576	576	1,728
Devolution initiatives	912	912	912	2,736
Electric Vehicle Charging Points - Council				
Element	2,400	2,400	0	4,800
Empty Homes Grants	500	500	500	1,500
Feasibility Fund	330	330	330	990
Fiveways junction	0	3,000	2,000	5,000
Growth Zone	15,000	36,000	32,000	83,000
Grounds Maintenance Insourced Equipment	1,500	0	0	1,500
Highways - Maintenance Programme	6,000	6,000	6,000	18,000
Highways - Maintenance Programme	567	567	567	1,701
Highways - flood water management	565	535	505	1,605
Highways - bridges and highways structures	575	9,950	800	11,325
Highways - Tree works	299	179	179	657
Libraries Investment	650	1,500	0	2,150
Neighbourhood Support Safety Measures	50	0	0	50
New Addington wellbeing centre	3,000	12,000	0	15,000
Sustainability Programme	2,500	2,500	2,500	7,500
Parking	2,825	475	475	3,775
Safety - Digital Upgrade of CCTV	250	0	0	250
SEN Transport	1,460	0	0	1,460
TFL - LIP	2,462	2,000	2,000	6,462
Walking and cycling strategy	750	0	0	750
		_		
Waste and Recycling - Don't Mess with Croydon	768	0	0	768
Place sub-total	159,449	187,124	49,344	395,917
Asset Acquisition Fund	100,000	0	0	100,000
Corporate Property	2,000	2,000	2,000	6,000
ICT Refresh & Transformation	6,200	4,800	4,800	15,800
People ICT Programme	2,014	1,521	0	3,535
Uniform ICT upgrade	3,600	0	0	3,600
Resources sub-total	113,814	8,321	6,800	128,935
General Fund	301,546	209,690	60,544	571,780
Major Repairs and Improvements Programme	26,771	26,771	26,771	80,313
Special Transfer Payments	180	180	180	540
BxB Properties transferring to LBC funded GF	100	100	100	340
and HRA	8,750	13,000	0	21,750
· · · · · · ·	5,700			
HRA Total	35,701	39,951	26,951	102,603